Dishwashers FFBD2408N S/M/W/B/Q



Signature Features

Quiet Dishwasher

A quiet performance every time so it won't interrupt your time at home.

Energy Saver Dry Option

No heat dry option.

Eco-Friendly

ENERGY STAR[®] qualified dishwasher also features an Energy Saver Plus Cycle that uses less energy without compromising cleaning performance.

Built With American Pride

Appliances that are high-performing, more accessible, and more innovative than ever — designed, built and engineered in the U.S. A.



24" Built-In

Product Dimensions

Height (Adjustable)	33-1/2" - 35"
Width	24"
Depth (Including Door)	25″

More Easy-To-Use Features

Delay Start 2-4-6-hour Delay Start Option. Set your dishwasher to run on your schedule.

Fits-More™ Capacity Our large capacity, tall-tub dishwwasher fits up to 14 place settings so you can wash even more at once.

SpaceWise[®] **Silverware Basket** There's a place for all of your silverware in our multicompartment, removable basket.

Ready-Select[®] Controls Easily select options with the touch of a button.

High Temperature Wash

Control Lock Option

Attractive Stainless Steel Exterior¹

ENERGY STAR*



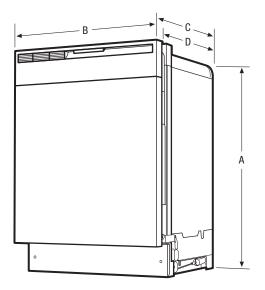
Available in:

Stainless Silver Mist White Black Bisque (S) (M) (W) (B) (Q)

'Select model only.

Features		
Control Design	Doody Salaat*	
	Ready-Select*	
Digital Display	Vee	
Door Latch	Yes	
Stay-Put Door Hinge Design		
Low Rinse-Aid Indicator Light	T.U.T.J.	
Interior Design	Tall Tub	
Interior Color	White	
Wash System	Direct	
Wash Levels/Wash Speeds	5/1	
Sound Package	UltraQuiet™1	
Filter	Plastic	
Filter Trap	Removable	
Soft Food Disposer	Yes	
dB Level	60	
Drying System	Active Vent	
Cycles		
Number of Cycles	4	
Heavy	Yes	
Normal	Yes	
Light	Yes	
Delicate		
Favorite		
China/Crystal		
Rinse Only		
Energy Saver Plus	Yes	
Upper Rack Wash Only		
Cycle Indicator Light	Yes	
Control Lock	Yes	
Options		
•		
Heat/No Heat Dry	Yes/Yes	
Hi-Temp Wash	Yes	
NSF® Certified Sanitize Rinse		
Delay Start	2-4-6 Hour	
Rack System		
Rack Design/Rack Coating	Standard/PVC	
Upper Rack -		
Stemware/Champagne Glass Holders		
Fold-Down Tines		
Cup Shelves		
Lower Rack -		
SpaceWise* Silverware Basket	Ultra 1	
Fold-Down Tines		
Small Items Cover		
Certifications		
ENERGY STAR*	Yes	
NSF® International Certification		
Specifications		
Water Inlet Location	Left Bottom Front	
Water Usage (Gallons)	4.25	
Water Pressure (PSI)	20 - 120	
Integral Air Gap on Supply	Yes	
Leveling Legs	4	
Power Supply Connection Location	Right Bottom Front	
Voltage Rating	120V/60Hz/15A	
Connected Load (kW Rating) @ 120 Volts1	1.44	
Amps @ 120 Volts	10	
Shipping Weight (Approx.)	64 Lbs.	
For use on adequately wired 120V dedicated circuit baying		

¹For use on adequately wired 120V, dedicated circuit having 2-wire service with a separate ground wire. Appliance must be grounded for safe operation.





NOTE: For planning purposes only. Always consult local and national electric and plumbing codes. Refer to Product Installation Guide for detailed installation instructions on the web at frigidaire.com.

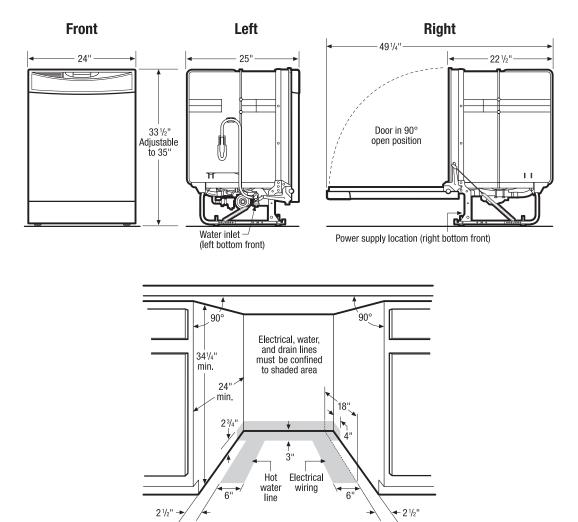
Product Dimensions		Cut
A - Height (Adjustable)	33-1/2" - 35"	Heig
B-Width	24″	Heig
C-Depth (Including Door)	25″	Wid
D-Depth (To Tub Flange)	22-1/2"	Dep
Depth with Door Open 90 $^\circ$	49-1/4"	

Itout Dimensions	
ight (Min.)	34-1/4"
ight (Max.)	35-1/4"
dth (Min.)	24"
pth (Min.)	24"

Accessories information available on the web at **frigidaire.com**

FRIGIDAIRE

USA • 10200 David Taylor Drive • Charlotte, NC 28262 • 1-800-FRIGIDAIRE • frigidaire.com CANADA • 5855 Terry Fox Way • Mississauga, ON L5V 3E4 • 1-800-265-8352 • frigidaire.ca FFBD2408N 03/12



24"

Dishwasher Specifications

- Product Shipping Weight (approx.) 64 Lbs.
- Voltage Rating 120V/60 Hz/15 Amps (maximum 20 Amps if connected with disposer)
- Connected Load (kW Rating) @ 120 Volts = 1.44 kW (For use on adequately wired 120V, dedicated circuit having 2-wire service with a separate ground wire. Appliance must be grounded for safe operation.)
- Amps @ 120V = 10 Amps
- Always consult local and national electric & plumbing codes. Meets requirements of ASSE 1006—integral air gap on supply.
- Water Pressure Hot water line to dishwasher must provide between 20 and 120 pounds per square inch (psi).
- Make sure location has right drain, water and electrical outlets to make connections.

- Keep back free of drain, water & electrical supply.
- Electrical and water supplies should enter cabinet opening on floor, or through back or side walls, as shown in shaded areas.
- · Connections preferably located toward left side of dishwasher. Do not cross drain, water or electrical lines in front of motor, blower or frame.
- When installing adjacent to wall, cabinet or other obstruction that extends beyond front edge of unit, allow 2" minimum clearance between opened door and obstruction.
- When installing at end of cabinet line, sides must be fully enclosed.
- Do not install unit under a cooktop, damage will occur.

Note: For planning purposes only. Refer to Product Installation Guide on the web at frigidaire.com for detailed instructions.



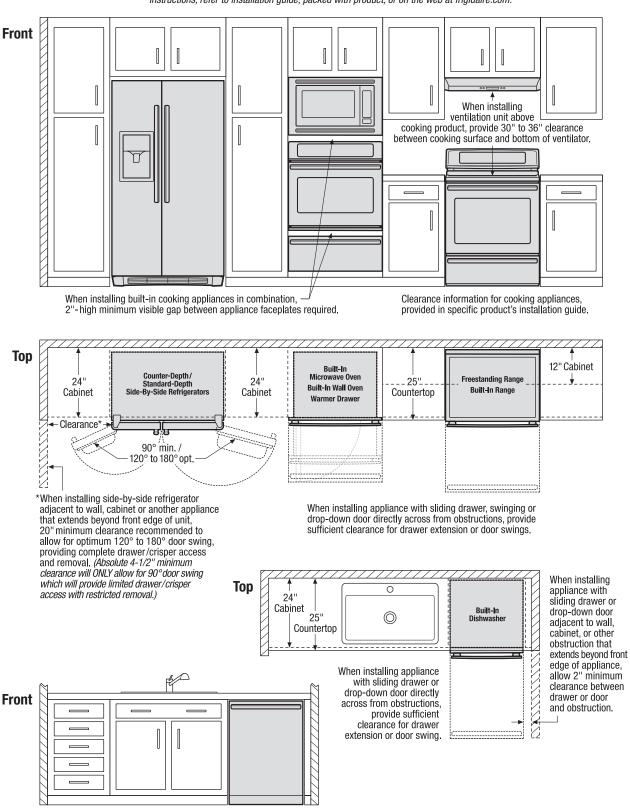
FRIGIDAIRE

USA • 10200 David Taylor Drive • Charlotte, NC 28262 • 1-800-FRIGIDAIRE • frigidaire.com CANADA • 5855 Terry Fox Way • Mississauga, ON L5V 3E4 • 1-800-265-8352 • frigidaire.ca FFBD2408N 03/12

ocifications subject to change.

General Installation Guidelines

with Side-by-Side Refrigerator

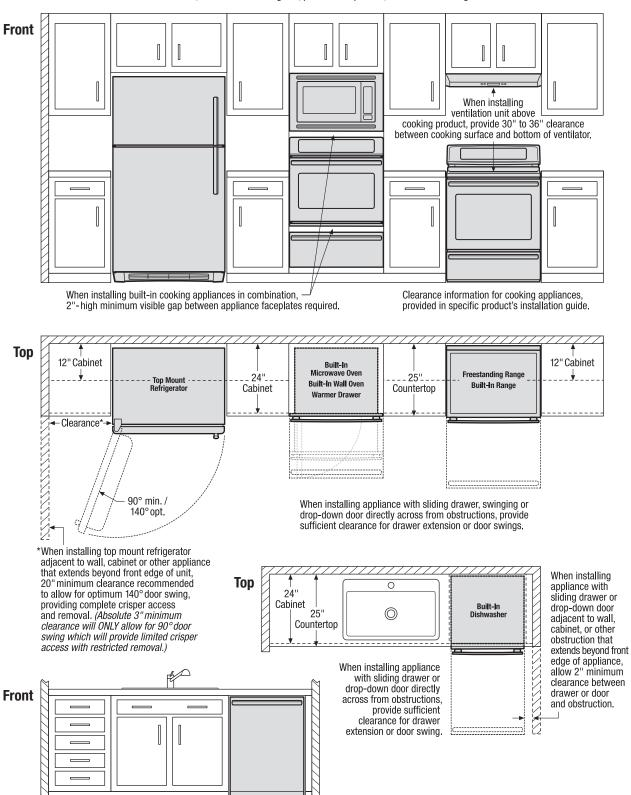


Use these dimensions and clearance instructions for planning purposes only. For detailed installation instructions, refer to installation guide, packed with product, or on the web at frigidaire.com.

FRIGIDAIRE

USA • 10200 David Taylor Drive • Charlotte, NC 28262 • 1-800-FRIGIDAIRE • frigidaire.com CANADA • 5855 Terry Fox Way • Mississauga, ON L5V 3E4 • 1-800-265-8352 • frigidaire.ca

General Installation Guidelines



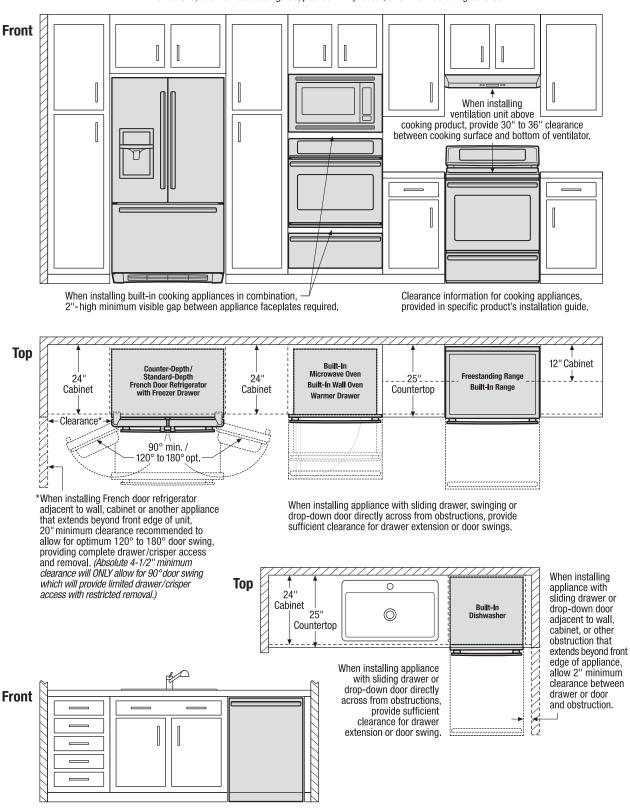
Use these dimensions and clearance instructions for planning purposes only. For detailed installation instructions, refer to installation guide, packed with product, or on the web at frigidaire.com.

FRIGIDAIRE

USA • 10200 David Taylor Drive • Charlotte, NC 28262 • 1-800-FRIGIDAIRE • frigidaire.com CANADA • 5855 Terry Fox Way • Mississauga, ON L5V 3E4 • 1-800-265-8352 • frigidaire.ca

Specifications subject to change.

General Installation Guidelines



Use these dimensions and clearance instructions for planning purposes only. For detailed installation instructions, refer to installation guide, packed with product, or on the web at frigidaire.com.

FRIGIDAIRE

USA • 10200 David Taylor Drive • Charlotte, NC 28262 • 1-800-FRIGIDAIRE • frigidaire.com CANADA • 5855 Terry Fox Way • Mississauga, ON L5V 3E4 • 1-800-265-8352 • frigidaire.ca

Specifications subject to change.