# Freestanding Ranges



### **Signature Features**

### **Ready-Select® Controls**

Select options or control cooking temperature with our easy-to-use controls.

### **One-Touch Self Clean**

Start the self-cleaning cycle with just the touch of a button.

### Large Capacity

Our large capacity oven gives you room to cook more at once.

### Even Baking Technology

Our latest technology ensures even baking every time.



### **30" Electric**

#### Product Dimensions

Height (Max.)	47-1/2"
Width	29-7/8″
Depth (Including Handle)	28-1/2"

#### More Easy-To-Use Features

**Store-More™ Storage Drawer** Our convenient drawer gives you extra storage space in your kitchen.

Quick Clean For a quick, light oven cleaning.

**Extra-Large Window**<sup>1</sup> Our extra-large oven window lets you easily see what's inside.

**Hi/Lo Broil Option** Offers two-position broiling and variable temperature control for

wariable temperature control for more control.

#### Auto Shut-Off

As an extra safety measure, the oven will automatically shut off after 12 hours.

Timed Cook Option


Bright Lighting

Our bright lighting makes it easy to see what's inside.

**Chrome Drip Bowls** 

#### Attractive Stainless Steel Exterior<sup>1</sup>

#### Available in:



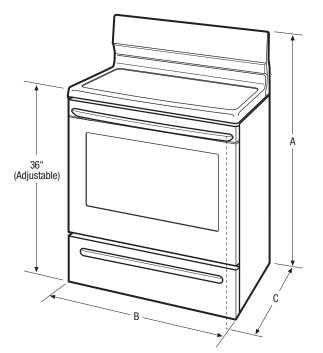
Elements	Size	Watts
Right Front	6″	1,250
Right Rear	8″	2,100
Left Front	8″	2,100
Left Rear	6″	1,250

'Select models only.

# **Freestanding Ranges**

FFEF3015L S/M/W/B **30" Electric** 

Features			
Oven Control/Timing System	Ready-Select <sup>®</sup> Controls		
Surface Type	Black Porcelain (S/M), Color-Coordinated Porcelain (W/B)		
Window	Extra-Large (S/M), Large (W/B)		
Exterior Door Finish	Stain. Steel (S), Silver Mist (M), Color-Coord. (W/B)		
Handle Design	Black (S/M), Color-Coordinated (W/B)		
Exterior Finish (Side Panels)	Black (S/M), Color-Coordinated (W/B)		
Convection System			
Oven Cleaning System	Self Clean		
Drawer Functionality	Storage		
Oven Controls			
Bake	Yes		
Broil	Low and High		
Add-a-Minute			
Delay Bake			
Self-Clean	Yes		
Quick Clean Option	Yes		
Delay Clean			
Kitchen Timer	Yes		
Timed Cook Option	Yes		
Auto Oven Shut-Off	12 Hours		
Cooktop Features			
Right Front Element (Watts)	6" - 1,250		
Right Rear Element (Watts)	8" - 2,100		
Left Front Element (Watts)	8" - 2,100		
Left Rear Element (Watts)	6" - 1,250		
Center Element (Watts)			
Hot Surface Indicator Light			
Coil Cooktop/Drip Bowls	Yes/Chrome		
Oven Features			
Capacity (Cu.Ft.)	5.3		
Oven Light	1		
Hidden Bake Element			
Rack Configuration	2 Standard		
Even Baking System	Yes		
Broiling System	Vari-Broil™ Hi/Lo		
Bake Element/Broil Element (Watts)	2,600/3,000		
Specifications			
Oven Interior (H x W x D)	21" x 24-3/8" x 19-1/8"		
Power Supply Connection Location	Middle Bottom Rear		
Valtana Datian	2401/ (2001/ (2011-		
Voltage Rating	240V/208V/60Hz		
Voltage Rating Connected Load (kW Rating) @ 240/208 Volts	10.0/7.5		
Connected Load			



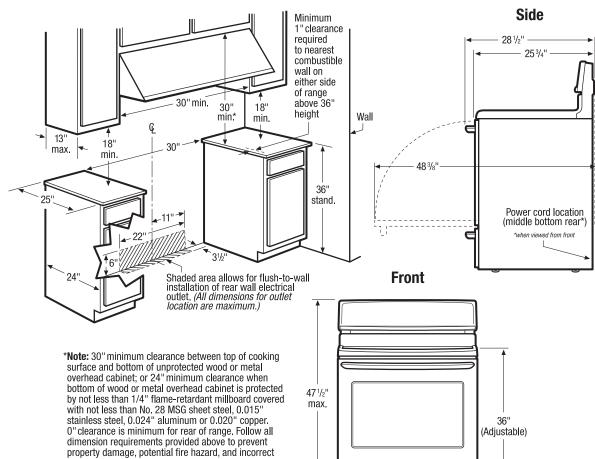
NOTE: For planning purposes only. Always consult local and national electric codes. Refer to Product Installation Guide for detailed installation instructions on the web at frigidaire.com.

Product Dimensions		Cutout Dimensions	
A - Height (Max.)	47-1/2"	Height (Standard)	36″
B-Width	29-7/8″	Width (Min.)	30"
C-Depth (Including Handle)	28-1/2"	Depth (Min.)	24"
Depth with Door Open 90°	48-3/8"		

ŰĽ

# **Freestanding Ranges**

FFEF3015L S/M/W/B 30" Electric



297/8"

countertop and cabinet cuts.

#### **Freestanding Range Specifications**

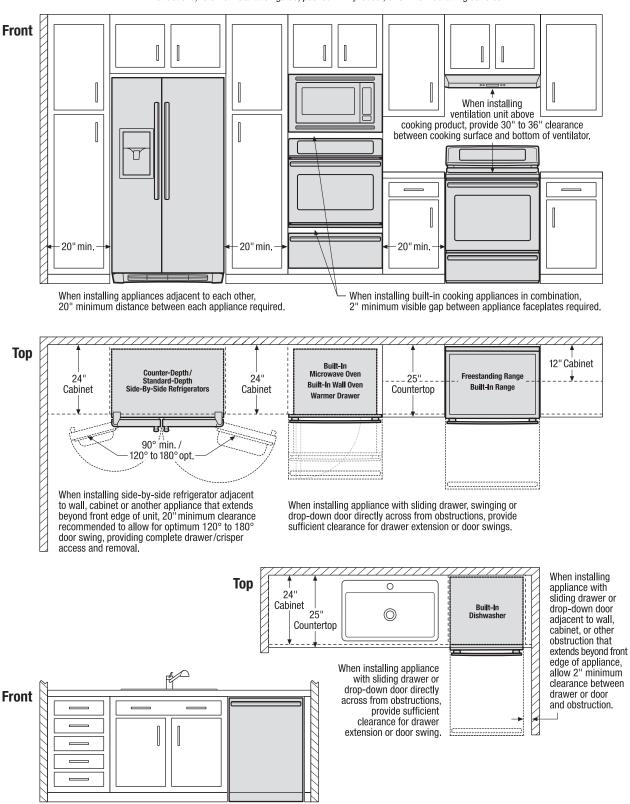
- Product Shipping Weight (approx.) 138 Lbs.
- Single phase 3- or 4-wire cable, 120/240 or 120/208 Volt, 60 Hertz, fused on both sides of line with ground
- Connected Load (kW Rating) @ 240/208 Volts = 10.0/7.5 kW
- Recommended Circuit Breaker 40 Amps
- Always consult local and national electric codes.
- Make sure wall coverings around range can withstand heat generated by range.
- Floor beneath range MUST be solid and level.
- Overhead cabinetry should not exceed a 13" maximum depth.
- Absolute minimum horizontal distance between overhead cabinets installed to either side of appliance must be no less than maximum width of appliance.
- Range can be installed flush to wall with O" minimum rear clearance.
- Minimum 1" clearance required from edge of rangetop to nearest combustible wall on either side of range above 36" height.

- Allow 30" minimum clearance between top of cooking surface and bottom of unprotected wood or metal overhead cabinet; or 24 minimum clearance when bottom of wood or metal overhead cabinet is protected by not less than 1/4" flame retardant millbard covered with not less than No. 28 MSG sheet steel, 0.015" stainless steel, 0.024" aluminum or 0.020" copper.
- To reduce risk of fire when using overhead cabinetry, install range hood that projects horizontally a recommended minimum of 5" beyond bottom of cabinets.
- Follow all dimension requirements provided to prevent property damage, potential fire hazard, and incorrect countertop and cabinet cuts.
- Note: For planning purposes only. Refer to Product Installation Guide on the web at frigidaire.com for detailed instructions.



# General Installation Guidelines

with Side-by-Side Refrigerator

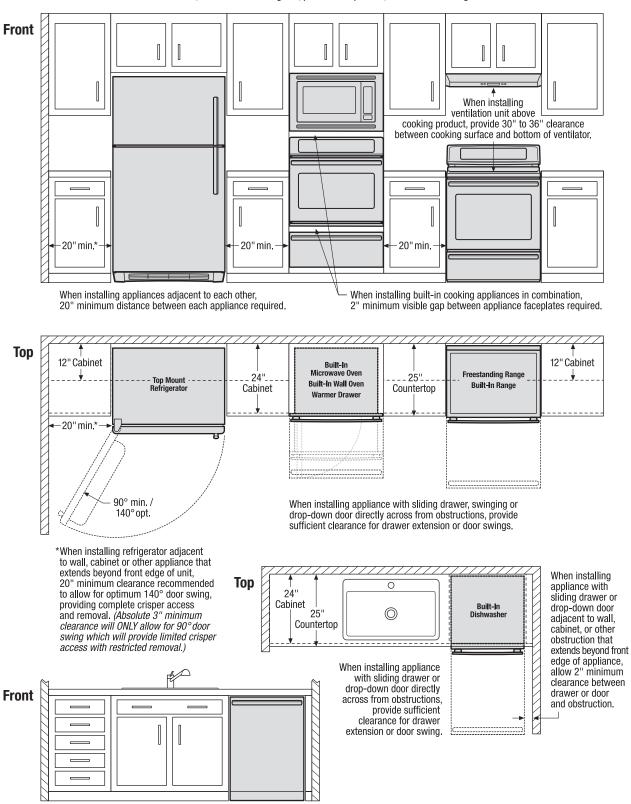


Use these dimensions and clearance instructions for planning purposes only. For detailed installation instructions, refer to installation guide, packed with product, or on the web at frigidaire.com.

#### **FRIGIDAIRE**

USA • 10200 David Taylor Drive • Charlotte, NC 28262 • 1-800-FRIGIDAIRE • frigidaire.com CANADA • 5855 Terry Fox Way • Mississauga, ON L5V 3E4 • 1-800-265-8352 • frigidaire.ca

## General Installation Guidelines



Use these dimensions and clearance instructions for planning purposes only. For detailed installation instructions, refer to installation guide, packed with product, or on the web at frigidaire.com.

#### FRIGIDAIRE

USA • 10200 David Taylor Drive • Charlotte, NC 28262 • 1-800-FRIGIDAIRE • frigidaire.com CANADA • 5855 Terry Fox Way • Mississauga, ON L5V 3E4 • 1-800-265-8352 • frigidaire.ca