

GALLERY_®



Microwave Combination Ovens

FGMC3065K W/B



Signature Features



Quick PreheatPreheat in less than six minutes.¹



True ConvectionMulti-rack baking is faster and more even with True Convection.



Effortless™ ConvectionTakes the guesswork out of convection cooking—our oven does the converting for you.



Fits-More™ Microwave Oven
Extra-large microwave provides 2.0
cu. ft. of cooking space.

30" Electric

Product Dimensions

 Height
 42-3/4"

 Width
 30"

 Depth
 24-1/2"

More Easy-To-Use Features

Effortless™ Reheat

Reheat almost anything with the touch of a button.

Express-Select® Controls

Easily set cooking temperature or choose one-touch cooking options.

One-Touch Keep Warm Setting

Just one touch of a button keeps food warm until everything — and everyone — is ready.

One-Touch Options

Our ovens feature easy-to-use one-touch buttons so you can cook pizza or chicken nuggets — or even add a minute to the timer — with the touch of a button.

SpaceWise® Half Rack

Flexible rack system that adjusts to cook multiple dishes at once. Remove the half rack and you'll have extra height for tall dishes

Chicken Nugget Button

Easily bake perfect chicken nuggets with the touch of a button.

Pizza Button

Easily bake perfect pizza with the touch of a button.

Even Baking Technology

Our latest technology ensures even baking every time.

Add-a-Minute

Easily add a minute to the oven timer in the middle of a cycle without resetting.

Sabbath Mode (Star-K* Certified)

Available in:



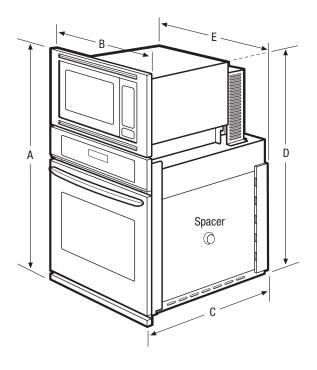
¹Based on single rack cooking performance, not set temperature, using Quick Preheat.

FGMC3065K W/B 30" Electric



GALLERY.

| Features | |
|---|--|
| Control/Timing System | Express-Select* |
| Exterior Door Finish | Color-Coordinated |
| Handle Design | Color-Coordinated |
| Microwave Features | |
| Microwave Capacity (Cu. Ft.) | 2.0 |
| Window | Large |
| Interior Light | Yes |
| Interior Color | White |
| Turntable Diameter | 16" |
| Turntable On/Off | Yes |
| Control Lock/Clock | Yes/Yes |
| Touch Pad Buttons | 28 |
| Power Levels | 10 |
| Microwave Control Options | |
| Popcorn Button | Yes |
| Chicken Nugget Button | Yes |
| Baked Potato Button | Yes |
| Reheat Button/Snack Button | Yes/Yes |
| Auto Melt/Soften Options | 4 |
| Auto Reheat Options | 3 |
| Snack Menu Options | 3 |
| Auto Cook Options | 3 |
| Auto Defrost Options | 6 |
| Keep Warm/Add-30-Seconds | Yes/Yes |
| Sensor Cooking Options | 5 |
| Vegetable Cook Sensor | Yes |
| Delay Start/User Preferences | Yes/Yes |
| Oven Features | |
| Oven Capacity (Cu. Ft.) | 4.2 |
| Oven Window | Extra-Large |
| Oven Lights | 2 |
| Hidden Bake Element | Yes |
| Convection System | True Convection |
| Baking System | Even Baking Technology |
| Broiling System | Power Broil |
| Quick Preheat | Yes |
| Bake/Broil Element (Watts) | 2,200/4,000 |
| Oven Rack Configuration | 1 Heavy Duty, 1 SpaceWise* Half Rack, 1 Offset Rack |
| Oven Cleaning System | Quick Clean |
| Oven Controls | |
| | E CC - INI TM |
| Convection Conversion My Favorite | Effortless™ |
| Chicken Nugget Button | Yes |
| Pizza Button | Yes |
| Keep Warm/Add-a-Minute | Yes/Yes |
| | 1007 100 |
| Optional Accessories | |
| 3"-High White Bottom Trim | PN# 903114-9101 |
| 3"-High Black Bottom Trim | PN# 903114-9100 |
| Certifications | |
| Sabbath Mode (Star-K* Certified) | Yes |
| Specifications | |
| | 10-1/2" x 17-3/8" x 18-5/8" |
| Microwave Oven Interior (HxWxD) | 16-1/2" x 24-1/8" x 18-1/32" |
| Microwave Oven Interior (HxWxD) Oven Interior (HxWxD) | 10-1/2 X 24-1/0 X 10-1/32 |
| | Middle Bottom Rear |
| Oven Interior (HxWxD) | |
| Oven Interior (HxWxD) Power Supply Connection Location Voltage Rating Connected Load (kW Rating) | Middle Bottom Rear 240V/208V/60Hz |
| Oven Interior (HxWxD) Power Supply Connection Location Voltage Rating Connected Load (kW Rating) @ 240/208 Volts | Middle Bottom Rear 240V/208V/60Hz 7.0/6.0 |
| Oven Interior (HxWxD) Power Supply Connection Location Voltage Rating Connected Load (kW Rating) @ 240/208 Volts Amps @ 240/208 Volts | Middle Bottom Rear 240V/208V/60Hz 7.0/6.0 29.2/28.9 |
| Oven Interior (HxWxD) Power Supply Connection Location Voltage Rating Connected Load (kW Rating) @ 240/208 Volts | Middle Bottom Rear 240V/208V/60Hz 7.0/6.0 |



NOTE: For planning purposes only. Always consult local and national electric codes.
Refer to Product Installation Guide for detailed installation instructions on the web at frigidaire.com.



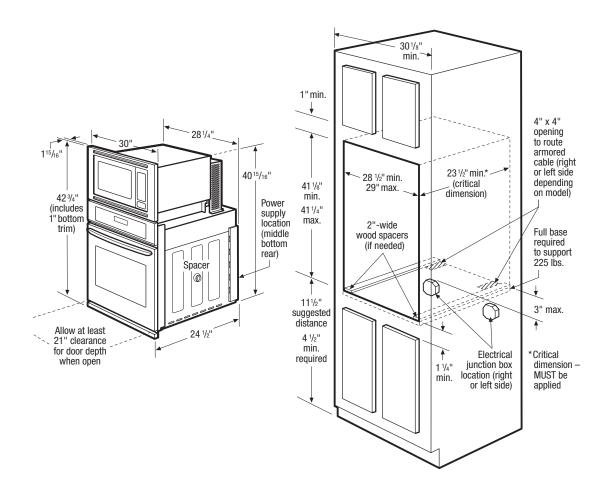
| Product Dimensions | |
|--------------------------|-----------|
| A - Height | 42-3/4" |
| B-Width | 30" |
| C-Depth | 24-1/2" |
| D-Height (Wrapper) | 40-15/16" |
| E-Width (Wrapper) | 28-1/4" |
| Depth with Door Open 90° | 45-1/2" |

| Cutout Dimensions | |
|--------------------------|-------------------|
| Height (Min.)/(Max.) | 41-1/8" / 41-1/4" |
| Width (Min.)/(Max.) | 28-1/2"/29" |
| Depth (Min.) | 23-1/2" |
| | |

Accessories information available on the web at frigidaire.com

FRIGIDAIRE.

GALLERY.



Microwave Combination Oven Specifications

- Product Shipping Weight (approx.) 250 Lbs.
- Single phase 3- or 4-wire cable, 120/240 or 120/208 Volt, 60 Hertz AC only electrical supply with ground required on separate circuit fused on both sides of line.
- Connected Load (kW Rating) @ 240/208 Volts = 7.0/6.0 kW
- Amps @ 240/208 Volts = 29.2/28.9 Amps
- Recommended Circuit Breaker 30 Amps
- Always consult local and national electric codes.
- Minimum 21" clearance for oven door depth when open.
- Suggested distance from floor is 11-1/2". Minimum required distance is 4-1/7"
- To adapt Microwave Combination Oven to fit cutout height greater than 41-11/16", add one 2"-wide wood shim of appropriate height to each side of opening under oven side rails. Lifting oven will hide larger cutout opening at top and oven's 1"-high bottom trim will hide shims at bottom. (Standard 1"-High Bottom Trim included.)

- To adapt Microwave Combination Oven to fit cutout height greater than 42-3/16", optional 3"-High Bottom Trim available.
- Minimum 23-1/2" deep cutout dimension is critical for proper installation, to ensure that oven's faceplate will fit flush against cabinet front.
- Full oven base of solid plywood or similar material required, capable of supporting 225 Lbs.
- Base must be level and cabinet front must be square.
- Microwave Combination Ovens are NOT approved to be used in stackable or side-by-side installation.

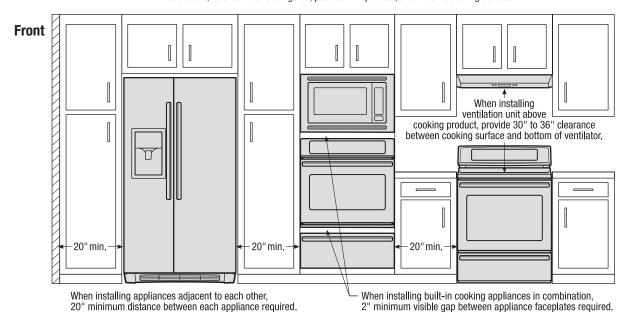
Note: For planning purposes only. Refer to Product Installation Guide on the web at frigidaire.com for detailed instructions.

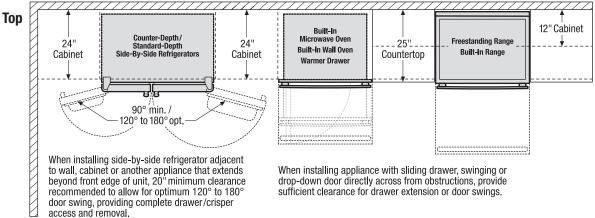
Optional Accessories

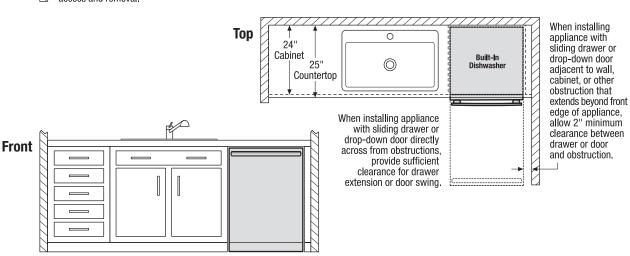
- 3"-High White Bottom Trim (PN# 903114-9101).
- 3"-High Black Bottom Trim (PN# 903114-9100).

(II)

Use these dimensions and clearance instructions for planning purposes only. For detailed installation instructions, refer to installation guide, packed with product, or on the web at frigidaire.com.







Use these dimensions and clearance instructions for planning purposes only. For detailed installation instructions, refer to installation guide, packed with product, or on the web at frigidaire.com.

