GALLERY_®

Freestanding Ranges



Signature Features



Fits-More™ Oven A unique rack configuration creates more cooking space.



True Convection Multi-rack baking is faster and more even with True Convection.



Quick Preheat Preheat in less than six minutes!



Effortless[™] Temperature Probe with Auto Keep Warm The Effortless[™] Temperature Probe allows you to set the desired finished temperature and alerts you when that temperature has been reached. At that point, the oven holds the desired temperature of the meat by moving to a Keep Warm function for better cooking results.



30" Electric

Product Dimensions

Height (Max.)	47-3/4"
Width	29-7/8″
Depth (Including Handle)	28-13/32"

More Easy-To-Use Features

Quick Boil Boils water faster.

Express-Select[®] **Controls** Easily go from warm to boil.

Pizza Button Easily bake perfect pizza with the touch of a button.

SpaceWise® Half Rack

Flexible rack system that adjusts to cook multiple dishes at once. Remove the half rack and you'll have extra height for tall dishes.

One-Touch Keep Warm Setting Just one touch of a button keeps food warm until everything – and everyone – is ready.

Effortless™ Oven Rack Bottom rack extends when you open the door for easy access.

Smudge-Proof™ Stainless Steel² Real Stainless Steel with a protective coating reduces fingerprints and smudges so it's easy to clean.

Sabbath Mode (Star-K* Certified)

Available in:

Stainless White (F) (W) Black (B)

Elements	Size	Watts
Right Front	9″/12″ Expandable	1,700/2,700
Right Rear	6″	1,200
Left Front	6″/9″ Expandable	1,600/3,000
Left Rear	6″	1,200
Center	Keep Warm Zone	100

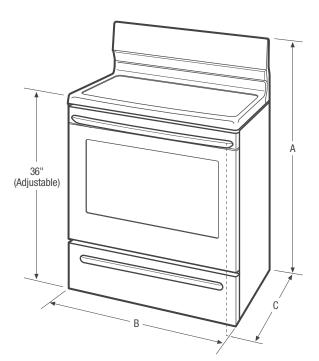
¹Based on single rack cooking performance, not set temperature, using Quick Preheat.
²Select model only.

GALLERY

Freestanding Ranges

FGEF3055M F/W/B **30" Electric**

Oven Control / Timing SystemExpress-Select* ControlsSurface TypeBlack Ceramic GlassWindowWide-ViewExterior Door FinishStainless Steel (F), Color-Coord,(W/S)Handle DesignStainless Steel (F), Color-Courd)Convection SystemBlack (F), Color-Courd)Convection SystemTrue ConvectionOven Cleaning SystemStorageDrawer FunctionalityStorageOven ControlsYes / Variable (2000 - 500 °F)Effortiess" Convection ConversionYesQuick Bake ConvectionYes / Yes / YesQuick Bake ConvectionYesQuick Bake ConvectionYesMy FavoriteYesPizza ButtonYesKeep WarmYesAdd-a-MinuteYesDelay StartYesSelf CleanYesQuick Clean OptionYesDelay Clean2, 3, 4 HoursConvectorotorYesCourd ContolYesSelf CleanSpaceWise" ExpandableQuick Clean OptionYesDelay Clean2, 3, 4 HoursCourd Drawer ControlYesSelf CleanYesSuber Finder Watts)SpaceWise" ExpandableContor Finder Watts)SpaceWise" ExpandableSelf CleanYesSuber Finder Watts)SpaceWise" ExpandableSelf CleanYesSuber Finder Watts)SpaceWise" ExpandableSelf CleanYesSuber Finder Watts)SpaceWise" ExpandableSelf CleanYes <th>Features</th> <th></th>	Features	
WindowWide-ViewExterior Door FinishSinuless Steel(F), Color-Cord(WB)Handle DesignStainless Steel (F), Color-Cordinated (W/B)Exterior Finish (Side Panels)Black (F), Color-C. (WB)Convection SystemTrue ConvectionOven Cleaning SystemSelf CleanDrawer FunctionalityStorageDrawer FunctionalityYes/Variable (xd00 - S00 °F)Effortless" Convection ConversionYes/Ves/VesQuick Bake Convection ConversionYes/Ves/YesQuick Bake Convection ConversionYes/Ves/YesQuick PanelYes/Ves/YesMy FavoriteYesMy FavoriteYesMy FavoriteYesAdd-a-MinuteYesDelay StartYesSelf Clean2, 3, 4 HoursAdd-a-MinuteYesDelay Clean2, 3, 4 HoursConver ChortolYesCoutor PraturesSpaceWise" Expandable (Yes'Yes)Auto Oven Shut-Off6 HoursOuen ChortonSpaceWise" Expandable (Yes'Yes)Right Front Element (Watts)SpaceWise" Expandable (Yes'Yes)Right Front Element (Watts)SpaceWise" Expandable (Yes'Yes)Right Element (Watts)SandeumerCortor FeaturesSpaceWise" Expandable (Yes'Yes)Right Front Element (Watts)SpaceWise" Expandable (Yes'Yes'Namadbe (Yes'Yes)Right Front Element (Watts)SandeumerCortor FeaturesSpaceWise" Half Rack, I EnrortElement (Watts)Right Front Element (Watts)SpaceWise" Half Rack	Oven Control/Timing System	Express-Select* Controls
Exterior Door FinishSmudge-Proof" Stainless Steel(F), Color-Courd.(W/B)Handle DesignStainless Steel (F), Color-Courd.UNDExterior Finish (Side Panels)Black (F), Color-C. (W/B)Convection SystemSelf CleanDrawer FunctionalityStorageOven Cleaning SystemSelf CleanDrawer FunctionalityYesBake/ BroilYes/Variable (400 - 500 °F)Effortless" Convection ConversionYesQuick Bake ConvectionYes/Yes/YesQuick Bake ConvectionYes/Yes/YesQuick Bake ConvectionYesMy FavoriteYesEffortless" Temperature ProbeYesMy FavoriteYesAdd-a-MinuteYesDelay StatYesAdd-a-MinuteYesAdd-a-MinuteYesDelay Clean2, 3, 4 HoursKitchen Timer/Timed Cook OptionYesAuto Oven Shut-OffSharecWise" Expandable (7) "1,700/2,700Right Front Element (Watts)SpaceWise" Expandable (7) "1,700/2,700Right Front Element (Watts)SpaceWise" Expandable (7) "1,600/3,000Left Front Element (Watts)SpaceWise" Expandable (7) "1,600/3,000Didge Element (Watts)SiteCorder SiteSpaceWise" Half Rack,Ridden Bake Element (Watts)SiteConder SiteSpaceWise" Half Rack,Condity Cu.Ft.)SiteSite ConfigurationSite Color,Prover Suppice ControlSite Color,Control Curder SiteSpaceWise" Half Rack,	Surface Type	Black Ceramic Glass
IdealSteel (F), Color-Cord (WB)Handle DesignSicher-Cordinated (WA)Exterior Finish (Side Panels)Black (F), Color-C. (WB)Convection SystemSicher Cordinated (WD)Drawer FunctionalitySicher ConvectionDrawer FunctionalitySicher ConvectionDrawer FunctionalityYes/Variable (alco - 500°F)Effortless" Convection ConversiYes/Versible (alco - 500°F)Convection Bake/Broil/RoastYes/Vers/VesQuick Bake ConvectionYesQuick Bake ConvectionYesPizza ButtonYesKeep WarmYesAdd-a-MinuteYesDelay StartYesSelf CleanYes/VesQuick Clean OptionYesQuick Clean OptionYes/VesAuto Oven Subt-OffYes/VesOven Lock-OutYes/VesOven Lock-OutYes/VesOven Lock-OutYes/VesSight Front Element (Watts)SignerWise" Expandable Off"-1,000Ichtranet Flement (Watts)SignerWise" Expandable Off"-1,600/3,000Light Rear Element (Watts)SignerWise" Expandable Off"-1,600/3,000Sinder Stepandable SignerWise" MarkSignerWise" Expandable SignerWise" MarkNather Stepandable SignerWise" MarkSignerWise" MarkNather Stepandable SignerWise" MarkSignerWise" MarkSigner Stepandable SignerWise" MarkSignerWise" MarkSigner Stepandable SignerWise" MarkSignerWise" MarkSigner Stepandable SignerWise" MarkSignerWise" Mark <td< td=""><td>Window</td><td>Wide-View</td></td<>	Window	Wide-View
Handle DesignStainless Steel (F), Color-Cordinated (W/B)Exterior Finish (Side Panels)Black (F), Color-C. (W/B)Convection SystemTrue ConvectionOven Cleaning SystemSelf CleanDrawer FunctionalitySorage Drene Controls SorageBake/ Broil(AoO - 500 °F)Effortless" Convection ConversionYes/VersaQuick Dake ConvectionYes/VersaQuick Dake ConvectionYes/VersaQuick Dake ConvectionYes/VersaQuick Dake ConvectionYesMy FavoriteYesEffortless" Temperature ProbeYesMy FavoriteYesDelay StartYesSelf CleanYesQuick Clean OptionYesQuick Clean OptionYesAtd-a-MinuteYesDelay StartYesSelf CleanYesAuto Oven Shut-OffG HoursOuten Lock-OutYesAuto Oven Shut-OffSaceWise* ExpandableMight Front Element (Watts)SaceWise* ExpandablePrige Element (Watts)SaceWise* ExpandablePridge Element (Watts)YesCondrigurationYesRidking SystemYesPacely SystemYesRaking SystemYesRidking SystemYesPower BroilYesStart SystemYesSinge Element (Watts)SaceWise* ExpandablePower BroilYesRaking SystemYesPower BroilShoutsShole System	Exterior Door Finish	
Exterior Finish (Side Panels)Black (F), Color-C. (W/B)Convection SystemSelf CleanOven Cleaning SystemSelf CleanDrawer FunctionalitySelf CleanOven ControlsYes/Variable (400 - 500 °F)Effortless" Convection ConversionYes/Vers/VesQuick Bake Convection ConversionYes/Vers/VesQuick Dake Convection ConversionYesQuick Dake Convection ConversionYesMy FavoriteYesEffortless" Temperature ProbeYesMy FavoriteYesAdd-a-MinuteYesDelay StartYesSelf CleanYesAdd-a-MinuteYesOure Cock OutYesAuto Oven Shut-Off6 HoursOven Lock-OutYesAuto Oven Shut-OffSpaceWise' Expandable o'/2'-1/700/2/700Night Front Element (Watts)SpaceWise' Expandable o'/2'-1/700/2/700Right Front Element (Watts)6''-1200Left Rear Element (Watts)6''-1200Corder Element (Watts)SaceWise' Expandable o'/2''-1/700/2/700Night Rear Element (Watts)5''Ago''.16''''''''''''''''''''''''''''''''''	Handle Design	Stainless Steel (F),
Convection SystemFune ConvectionOven Cleaning SystemSelf CleanDrawer FunctionalityStorageOven ControlsStorageBake/ Broil(ado - 500 °F)Effortless** Convection ConversionYes/Vers/VesQuick Bake ConvectionYes/Ves/YesQuick DreheatYes/Ves/YesMy FavoriteIEffortless** Temperature ProbeYesKeep WarmYesAdd-a-MinuteYesSelf CleanYesQuick Clean OptionYesQuick Clean OptionYesQuick Clean OptionYesAuto Oven Shut-OffSpaceWise* Expandable g'/2* 1/700/2/700Nether Timer / Timed Cook OptionYesQuick Clean OptionSpaceWise* Expandable g'/2* 1/700/2/700Nether Timer / Timed Cook OptionSpaceWise* Expandable g'/2* 1/700/2/700Nether Timer / Watts)SpaceWise* Expandable g'/2* 1/700/2/700Nether Element (Watts)SpaceWise* Expandable g'/9* - 1,600/3/000Left Front Element (Watts)SpaceWise* Expandable g'/9* - 1,600/3/000Left Front Element (Watts)SaOven LightIHidden Bake Element (Watts)Solo/3/000Left Front Element (Watts)SpaceWise* Expandable g'/9* - 1,600/3/000Left Front Element (Watts)Solo/3/000Left Front Element (Watts)Solo/3/000Subath Mode (Star-K* Cert.)SpaceWise* Half Rack, Effortless**Bake Element / Bront Element (Watts)Solo/3/000Bake Element / Bront Element (Watts)		
Oven Cleaning SystemSelf CleanDrawer FunctionalityStorageOven ControlsStorageBake/Broil(400 - 500 °F)Effortless" Convection ConversionYesQuick Bake ConvectionYes/YesQuick Bake ConvectionYes/YesQuick Bake ConvectionYesMy FavoriteYesEffortless" Temperature ProbeYesKeep WarmYesAdd-AminuteYesDelay StartYesSelf CleanYesQuick Clean OptionYesQuick Clean OptionYesCoven Drawer ControlYesOven Lock-OutYes/YesLower Drawer ControlYesCoktop FeaturesSpaceWise" Expandable ("Jer", Joo0 2, 200 2		
Drawer FunctionalityStorageOven ControlsBake/BroilYes/Variable (400 - 500 °F)Effortless" Convection ConversionYesConvection Bake/Broil/RoastYes/Yes/YesQuick Bake ConvectionQuick PreheatYesMy FavoriteYesEffortless" Temperature ProbeYesNega WarmYesAdd-a-MinuteYesDelay StartYesSelf CleanYesQuick Clean OptionYesAuto Oven Shut-Off6 HoursOuter Lock-OutYesLower Drawer ControlSysceWise" Expandable g"/12" - 1/700/2700Right Front Element (Watts)6"-1,200Left Front Element (Watts)SpaceWise" Expandable g"/12" - 1/600/3,000Left Rear Element (Watts)6"-1,200Left Rear Element (Watts)6"-1,200Left Rear Element (Watts)5.8Oven Light1Hidden Bake ElementYesRight SpaceWise" Expandable g"/12" - 1,700/2,000Left Rear Element (Watts)5.8Oven Light1Hidden Bake ElementYesRack ConfigurationYesBaking SystemEven Baking TechnologyBaking SystemPower BroilBake Element/Broil Element (Watts)5.00/3,000Drawer RacksIControlsYesSolord SystemPower BroilBake Element (Watts)5.8Cording SystemPower BroilBake Element/Broil Element (Watts)Solord Sys		
Oven ControlsImage: Section of the sectio		
Bake/BroilYes/Variable (A00 - 500 °F)Effortless" Convection ConversionYesConvection Bake/Broil/RoastYes/Yes/YesQuick Bake ConvectionYes/Yes/YesMy FavoriteYesMy FavoriteYesEffortless" Temperature ProbeYesNy FavoriteYesAdda-MinuteYesDelay StartYesSelf CleanYesOuick Clean OptionYesAuto Oven Shut-Off6 HoursOven Lock-OutYesLower Drawer Control9Right Front Element (Watts)SpaceWise" Expandable 8"/12" - 1,700/2,700Right Front Element (Watts)SinaceWise" Expandable 8"/12" - 1,600/3,000Lotter Element (Watts)SinaceWise" Expandable 8"/12" - 1,600/3,000Light Rear Element (Watts)SinaceWise" Expandable 8"/12" - 1,600/3,000Denter Element (Watts)SinaceWise" Expandable 8"/12" - 1,600/3,000Light Rear Element (Watts)SinaceWise" Expandable 8"/12" - 1,600/3,000Denter Element (Watts)SinaceWise" Expandable 8"/12"Denter Element (W		Storage
(400 - 500 °F)Effortless" Convection ConversionYesConvection Bake/Broil/RoastYes/Yes/YesQuick Bake ConvectionYesMy FavoriteYesMy FavoriteYesPizza ButtonYesKeep WarmYesAdd-a-MinuteYesDelay StartYesQuick Clean OptionYesAuto Oven Shut-Off6 HoursOven Lock-OutYesLower Drawer Control6' HoursOven Lock-OutYesLower Drawer Control6'' 1,200Light Front Element (Watts)6'' 1,200Light Rear Element (Watts)6'' 1,200Light Rear Element (Watts)5'' 8'' 8''''''''''''''''''''''''''''''	Oven Controls	
Convection Bake/Broil/RoastYes/Yes/YesQuick Bake ConvectioniQuick PreheatYesMy FavoriteYesEffortless" Temperature ProbeYesPizza ButtonYesKeep WarmYesAdd-a-MinuteYesDelay StartYesSelf CleanYesQuick Clean OptionYes/YesAuto Oven Shut-Off6 HoursOven Lock-OutYesLower Drawer ControlSacWise" ExpandableRight Front Element (Watts)SpaceWise" ExpandablePidge Element (Watts)6"-1,200Left Front Element (Watts)6"-1,200Light Rear Element (Watts)6"-1,200Lower Drawer ControlSpaceWise" ExpandablePidge Element (Watts)6"-1,200Left Front Element (Watts)6"-1,200Left Rear Element (Watts)5.8Oven Light1Hidden Bake Element (Watts)5.8Oven Light1Hidden Bake Element (Watts)5.8Oven Light1Heavy-Duty, 1 SpaceWise" Half Rack, 1 Effortless"Pilling SystemPower BroilBaking SystemSpaceWise" Half Rack, 1 Effortless"Dialing SystemSpaceWise" Half Rack, 1 Effortless"Shabath Mode (Star-K'Cert.)YesSpaceMise Half Rack, 1 Effortlestions7Oven Supply Connection LocationMiddle Bottom RearOven Supply Connection LocationMiddle Bottom RearOven Supply Connection Location1SpaceWise Pl	Bake/Broil	
Quick Bake ConvectionIQuick PreheatYesMy FavoriteYesEffortless" Temperature ProbeYesPizza ButtonYesKeep WarmYesAdd-a-MinuteYesDelay StartYesSelf CleanYesQuick Clean OptionYesAttoo Ven Shut-Off6 HoursOven Lock-OutYesLower Drawer ControlSpaceWise" ExpandableRight Front Element (Watts)SpaceWise" ExpandableRight Rear Element (Watts)SpaceWise" ExpandablePridge Element (Watts)SpaceWise" ExpandableOven LightSpaceWise" ExpandablePridge Element (Watts)SpaceWise" ExpandableOven LightSpaceWise" ExpandablePridge Element (Watts)SpaceWise" ExpandableOven LightSpaceWise" ExpandablePridge Element (Watts)SpaceWise" ExpandableOven LightIHidden Bake ElementYesRack ConfigurationSpaceWise" Half Rack, Effortless"Baking SystemEven Baking TechnologyBrading SystemSpaceWise" Half Rack, Effortless"Babath Mode (Star-K"Cert.)YesSubath Mode (Star-K"Cert.)YesPower Supply Connection LocationMiddle Bottom RearVoral RacingZio/yo8VickPower Supply Connection LocationMiddle Bottom RearVoral RacingZio/yo8VickPower Supply Connection LocationMiddle Bottom RearVoral RacingZio/yo8VickPower Supply Conne	Effortless™ Convection Conversion	Yes
Quick PreheatYesMy FavoriteYesPizza ButtonYesReep WarmYesAdd-a-MinuteYesDelay StartYesSelf CleanYesQuick Clean OptionYesDelay Clean2,3,4 HoursAuto Oven Shut-Off6 HoursOuren Lock-OutYesLower Drawer ControlYesRight Front Element (Watts)SpaceWise* Expandable g"/12"-1700/2,700Right Front Element (Watts)6"-1,200Bridge Element (Watts)6"-1,200Left Rear Element (Watts)6"-1,200Bridge Element (Watts)6"-1,200Delay Clu, FL:SaceWise* Expandable g"/9"-1,600/3,000Left Rear Element (Watts)6"-1,200Bridge Element (Watts)6"-1,200Bridge Element (Watts)5.8Oven Light1Hidden Bake ElementYesRack Configuration1Jidden Bake ElementYesBraing SystemFour Baking TechnologyBraing SystemFour Baking TechnologyBraing SystemYesSabath Mode (Star-K* Cert.)YesSabath Mode (Star-K* Cert.)YesSubath Mode (Star-K* Cert.)YesPower Supply Connection LocationMiddle Bottom RearVorn Interior (H x W x D)240V/208V/o0HzWatting Connected Locad (KW Rating)210V/208V/o0HzWatting Connected Locad (KW Rating)210V/208V/o0Hz	Convection Bake/Broil/Roast	Yes/Yes/Yes
My FavoriteIdentifyEffortless" Temperature ProbeYesPizza ButtonYesKeep WarmYesAdd-a-MinuteYesDelay StartYesSelf CleanYesQuick Clean OptionYesDelay Clean2, 3, 4 HoursKitchen Timer/ Timed Cook OptionYesOven Lock-OutYesLower Drawer ControlYesRight Front Element (Watts)SpaceWise" Expandable g"/12" - 1,700/2,700Right Rear Element (Watts)SpaceWise" Expandable g"/9" - 1,600/3,000Left Rear Element (Watts)6" - 1,200Bridge Element (Watts)6" - 1,200Left Rear Element (Watts)6" - 1,200Left Rear Element (Watts)6" - 1,200Didge Element (Watts)5.8Oven Light1Hidden Bake ElementYesRak Configuration1Hidden Bake ElementYesBaking SystemEven Baking TechnologyBrake Element/Broil Element (Watts)5,500/3,900Drawer RacksForent ElementOven Light1Hidden Bake ElementYesBaking System6.10Baking System5,500/3,900Drawer RacksYesCortifications5,500/3,900Drawer RacksYesSubath Mode (Star-K* Cert.)YesPower Supply Connection LocationMiddle Bottom RearVoltage Rating2,400/208 VoltsMinimum Circuit Required (Amps)2,50/5.5	Quick Bake Convection	
Effortless" Temperature ProbeYesPizza ButtonYesKeep WarmYesAdd-a-MinuteYesDelay StartYesSelf CleanYesQuick Clean OptionZ, 3, 4 HoursKitchen Timer/Timed Cook OptionYesAuto Oven Shut-Off6 HoursOven Lock-OutYesLower Drawer ControlYesRight Front Element (Watts)SpaceWise" Expandable g"/12"-1/700/2/700Right Rear Element (Watts)SpaceWise" Expandable g"/9"-1,600/3,000Left Rear Element (Watts)SpaceWise" Expandable g"/9"-1,600/3,000Left Rear Element (Watts)SpaceWise" Expandable g"/9"-1,600/3,000Left Rear Element (Watts)SpaceWise" Expandable g"/9"-1,600/3,000Doven FeaturesSpaceWise" Expandable g"/9"-1,600/3,000Left Rear Element (Watts)SpaceWise" Expandable g"/9"-1,600/3,000Left Rear Element (Watts)SpaceWise" Expandable g"/9"-1,600/3,000Left Rear Element (Watts)SpaceWise" Expandable g"/9"Oven LightStatoJudide Element (Watts)Seven Baking CometonRack ConfigurationYesBaking SystemEven Baking Technology I SpaceWise" Half Rack, EffortionsSubath Mode (Star-K* Cert.)YesSpacefificationsSource, Source, SpacefificationsOven LightJudide Bottom RearOven Supply Connection LocationMiddle Bottom RearPower Supply Connection LocationMiddle Bottom RearVoltage RatingZio/V208VoltsN	Quick Preheat	Yes
Pizza ButtonYesKeep WarmYesAdd-a-MinuteYesDelay StartYesSelf CleanYesQuick Clean OptionZ, 3, 4 HoursKitchen Timer/Timed Cook OptionYes/YesAuto Oven Shut-Off6 HoursOven Lock-OutYesLower Drawer ControlYesRight Front Element (Watts)SpaceWise* Expandable 9"/12" - 1,700/2,700Right Rear Element (Watts)6" - 1,200Left Front Element (Watts)SpaceWise* Expandable 0"/9" - 1,600/3,000Left Rear Element (Watts)SpaceWise* Expandable 0"/9" - 1,600/3,000Left Rear Element (Watts)SpaceWise* Expandable 0"/9" - 1,600/3,000Left Rear Element (Watts)SpaceWise* Expandable 0"/ 9" - 1,600/3,000Left Rear Element (Watts)SpaceWise* Expandable 0"/ 9" - 1,600/3,000Left Rear Element (Watts)SpaceWise* Expandable 0"/ 9" - 1,600/3,000Left Rear Element (Watts)5.8Oven Light1Hidden Bake ElementYesRack ConfigurationYesBaking SystemPower BroilBake Element/Broil Element (Watts)3,500/3,900Drawer RacksICertificationsJool 3,000Drawer RacksYesSababth Mode (Star-K* Cert.)YesSpaceWise* Half Rack, 1 SpaceWise* Half Rack, <td>My Favorite</td> <td></td>	My Favorite	
Keep WarmYesAdd-a-MinuteYesDelay StartYesDelay StartYesSelf CleanYesQuick Clean Option2, 3, 4 HoursKitchen Timer/Timed Cook OptionYes/YesAuto Oven Shut-Off6 HoursOven Lock-OutYesLower Drawer Control7esRight Front Element (Watts)SpaceWise* Expandable 9"/12"-1,700/2,700Right Rear Element (Watts)6" - 1,200Left Front Element (Watts)6" - 1,200Left Rear Element (Watts)6" - 1,200Dridge Element (Watts)5.8Oven Light1Hidden Bake ElementYesRight System5.8Oven Light1Hidden Bake ElementYesRack Configuration1Baking SystemFoure BroilBake Element/Broil Element (Watts)3,500/3,900Drawer Racks7Connect flement (Watts)3,500/3,900Bake Element/Broil Element (Watts)3,500/3,900Drawer Racks1Heavy-Duty, 1 SpaceWise* Half Rack, 1 Elfort Less"*Baking SystemPower BroilBake Element/Broil Element (Watts)3,500/3,900Drawer Racks1Certifications1SpaceHise Half Rack, 	Effortless™ Temperature Probe	Yes
Add-a-MinuteYesDelay StartYesSelf CleanYesQuick Clean OptionZ, 3, 4 HoursDelay Clean2, 3, 4 HoursKitchen Timer/Timed Cook OptionYes/YesAuto Oven Shut-Off6 HoursOven Lock-OutYesLower Drawer Control-Right Front Element (Watts)SpaceWise" Expandable 9"/12" - 1,700/2,700Right Rear Element (Watts)6" - 1,200Left Front Element (Watts)SpaceWise" Expandable 6" / 9" - 1,600/3,000Left Rear Element (Watts)6" - 1,200Left Rear Element (Watts)SpaceWise" Expandable 6" / 9" - 1,600/3,000Deridge Element (Watts)SpaceWise" Half Rack, 1 Effortles:"Rack Configuration1Hidden Bake ElementYesRack ConfigurationJeynewise" Half Rack, 1 Effortles:"Bake Element/Broil Element (Watts)3,500/3,900Drawer RacksYesSpaceHiset Half Rack, 1 Effortles:"Spabath Mode (Star-K* Cert.)YesSpaceHiset Half Rack 1 Effortles:Spabath Mode (Star-K* Cert.)YesSpaceHiset Half 2 Ad0V/208V/60HzVoltage Rating240V/208V/60HzWoltage Rating240V/208V/60HzWolt		Yes
InterfactInterfactDelay StartYesSelf CleanYesQuick Clean OptionIDelay Clean2, 3, 4 HoursKitchen Timer/Timed Cook OptionYes/YesAuto Oven Shut-Off6 HoursOven Lock-OutYesLower Drawer ControlICooktop FeaturesSpaceWise" Expandable g"/12" - 1,700/2,700Right Front Element (Watts)6" - 1,200Left Front Element (Watts)SpaceWise" Expandable 6" / 9" - 1,600/3,000Left Rear Element (Watts)6" - 1,200Bridge Element (Watts)6" - 1,200Drene FeaturesIConter Element (Watts)5.8Oven Light1Hidden Bake ElementYesRack Configuration1 Heavy-Duty, 1 SpaceWise" Half Rack, 1 Effortless"Baking SystemEven Baking TechnologyBroiling SystemPower BroilBake Element/Broil Element (Watts)3,500/3,900Drawer RacksIPower Supply Connection LocationMiddle Bottom RearVoltage Rating240V/208V/60HzCortificationsISabbath Mode (Star-K* Cert.)SesSpecificationsIOven Interior (H x W x D)IPower Supply Connection LocationMiddle Bottom RearVoltage Rating240V/208V/60HzBinimum Circuit Required (Amps)40		Yes
Self CleanYesQuick Clean OptionIDelay Clean2, 3, 4 HoursKitchen Timer/Timed Cook OptionYes/YesAuto Oven Shut-Off6 HoursOven Lock-OutYesLower Drawer ControlIRight Front Element (Watts)SpaceWise* Expandable g"/12" - 1,700/2,700Right Rear Element (Watts)6" - 1,200Left Front Element (Watts)SpaceWise* Expandable g"/9" - 1,600/3,000Left Rear Element (Watts)6" - 1,200Bridge Element (Watts)6" - 1,200Drower Features6" - 1,200Oven Features5.8Oven Light1Hidden Bake ElementYesRack ConfigurationYesBaking SystemPower BroilBake Element/Broil Element (Watts)5,300/3,900Drawer RacksFeronilOven Light1Hidden Bake ElementYesBaking SystemPower BroilBaking SystemSpaceWiss* Half Rack, 1 Effortless**Broiling SystemSpaceWiss* Half Rack, 1 Effortless**SpaceIficationsSpaceWiss* Half Rack, 1 Effortless**SpaceIficationsSpaceWiss* Half Rack, 1 Effortless**Oven Interior (H x W x D)YesPower Supply Connection LocationMiddle Bottom RearVoltage Rating240V/208V/60Hz@ 240/208 Volts12.5/9.5Minimum Circuit Required (Amps)40	Add-a-Minute	Yes
Quick Clean Option2, 3, 4 HoursDelay Clean2, 3, 4 HoursKitchen Timer/Timed Cook OptionYes/YesAuto Oven Shut-Off6 HoursOven Lock-OutYesLower Drawer Control''Right Front Element (Watts)SpaceWise* Expandable 0"/12" - 1,700/2,700Right Rear Element (Watts)6" - 1,200Left Front Element (Watts)6" - 1,200Left Front Element (Watts)6" - 1,200Bridge Element (Watts)6" - 1,200Left Rear Element (Watts)6" - 1,200Drone Features5.8Oven Features5.8Oven Light1Hidden Bake ElementYesRack ConfigurationYesBaking SystemEven Baking TechnologyBake Element/Broil Element (Watts)5,500/3,900Draver Racks5,500/3,900Conner KacksYesConnected Load (kW Rating)1Power Broil5,500/3,900SpaceHiser* Half Rack, 1 Effortless**SpaceHiser*YesSpaceHiser*1SpaceHiser*YesSpaceHiser*YesSpaceHiser*YesSpaceHiser*YesSpaceHiser*YesSpaceHiser*YesSpaceHiser*YesSpaceHiser*YesSpaceHiser*YesSpaceHiser*YesSpaceHiser*YesSpaceHiser*YesSpaceHiser*YesSpaceHiser*YesSpaceHiser*Yes<	Delay Start	Yes
Delay Clean2, 3, 4 HoursKitchen Timer/Timed Cook OptionYes/YesAuto Oven Shut-Off6 HoursOven Lock-OutYesLower Drawer Control'' Cooktop Features SpaceWise* Expandable 0"/12" - 1,700/2,700Right Front Element (Watts)6" - 1,200Left Front Element (Watts)SpaceWise* Expandable 6" / 9" - 1,600/3,000Left Rear Element (Watts)6" - 1,200Bridge Element (Watts)6" - 1,200Bridge Element (Watts)6" - 1,200Conter Element (Watts)6" - 1,200Dven Features5.8Oven Light1Hidden Bake ElementYesRack Configuration1 Heavy-Duty, 1 SpaceWise* Half Rack, 1 Effortless**Baking SystemEven Baking TechnologyBrower RacksSpaceWise* Half Rack, 1 Effortless**Drawer Racks1Certifications3,500/3,900Spacifications1SpecificationsYesSpecificationsYesOven Interior (H x W x D)YesPower Supply Connection LocationMiddle Bottom RearVoltage Rating240V/208V/60Hz@ 240/208 Volts12.5/9.5Minimum Circuit Required (Amps)40	Self Clean	Yes
Kitchen Timer/Timed Cook OptionYes/YesAuto Oven Shut-Off6 HoursOven Lock-OutYesLower Drawer Control- Cooktop Features SpaceWise* Expandable 9"/12" - 1,700/2,700Right Front Element (Watts)6" - 1,200Left Front Element (Watts)SpaceWise* Expandable 6" - 1,200Left Front Element (Watts)6" - 1,200Left Rear Element (Watts)6" - 1,200Bridge Element (Watts)6" - 1,200Drade Element (Watts)6" - 1,200Conter Element (Watts)6" - 1,200Drade Element (Watts)5.8Oven Features5.8Oven Light1Hidden Bake ElementYesRack Configuration1 Heavy-Duty, 1 SpaceWise* Half Rack, 1 Effortless**Baking SystemPower BroilBake Element/Broil Element (Watts)3,500/3,900Drawer RacksYesSpecifications5,300Oraure RacksYesSpaceWise* Half Rack, 1 Effortless**Baking System5,500/3,900Bake Element/Broil Element (Watts)5,500/3,900Drawer RacksYesSpecificationsYesSpecificationsYesOven Interior (H x W x D)YesPower Supply Connection LocationMiddle Bottom RearVoltage Rating240V/208V/60Hz@ 240/208 Volts12.5/9.5Minimum Circuit Required (Amps)40	Quick Clean Option	
Auto Oven Shut-Off6 HoursOven Lock-OutYesLower Drawer Control-Cooktop Features-Right Front Element (Watts)SpaceWise* Expandable 9"/12" - 1,700/2,700Right Rear Element (Watts)6" - 1,200Left Front Element (Watts)SpaceWise* Expandable 6"/9" - 1,600/3,000Left Rear Element (Watts)6" - 1,200Bridge Element (Watts)6" - 1,200Conter Element (Watts)6" - 1,200Oven Features-Concer Element (Watts)5.8Oven Light1Hidden Bake ElementYesRack Configuration1 Heavy-Duty, 1 SpaceWise* Half Rack, 1 Effortless**Baking SystemPower BroilBake Element/Broil Element (Watts)3,500/3,900Drawer Racks-Certifications-Specifications-Oven Interior (H x W x D)YesPower Supply Connection LocationMiddle Bottom RearVoltage Rating240V/208V/60HzConnected Load (kW Rating) @ 240/208 Volts40		
Oven Lock-OutYesLower Drawer ControlICooktop FeaturesSpaceWise* Expandable g"/12" - 1,700/2,700Right Front Element (Watts)6" - 1,200Left Front Element (Watts)SpaceWise* Expandable 6" / 9" - 1,600/3,000Left Rear Element (Watts)6" - 1,200Bridge Element (Watts)6" - 1,200Denter Element (Watts)6" - 1,200Denter Element (Watts)6" - 1,200Denter Element (Watts)6" - 1,200Oven Features5.8Oven Light1Hidden Bake ElementYesRack Configuration1 Heavy-Duty, 1 SpaceWise* Half Rack, 1 Effortles**Baking SystemPower BroilBake Element/Broil Element (Watts)3,500/3,900Drawer Racks9Drawer RacksYesSpecifications1Oven Interior (H x W x D)YesPower Supply Connection LocationMiddle Bottom RearVoltage Rating240V/208V/60Hz@ 240/208 Volts12.5/9.5		
Lower Drawer ControlICooktop FeaturesSpaceWise* Expandable 0"/12" - 1,700/2,700Right Front Element (Watts)6" - 1,200Left Front Element (Watts)SpaceWise* Expandable 6" / 9" - 1,600/3,000Left Rear Element (Watts)6" - 1,200Bridge Element (Watts)6" - 1,200Bridge Element (Watts)6" - 1,200Oven FeaturesSpaceWise* Expandable 6" / 9" - 1,600/3,000Oven Features5.8Oven Light1Hidden Bake ElementYesRack Configuration1 Heavy-Duty, 1 SpaceWise* Half Rack, 1 Effortless"Baking SystemPower BroilBake Element/Broil Element (Watts)3,500/3,900Bake Element/Broil Element (Watts)3,500/3,900Bake Element/Broil Element (Watts)1SpaceWise* Half Rack, 1 Effortless"Bake Element/Broil Element (Watts)1SpaceWise* Half Rack, 1 Effortless"Bake Element/Broil Element (Watts)3,500/3,900Drawer RacksICortificationsISpecificationsIOven Interior (H × W × D)YesPower Supply Connection LocationMiddle Bottom RearVoltage Rating240V/208V/60Hz@ 240/208 Volts12.5/9.5Minimum Circuit Required (Amps)40		
Cooktop FeaturesImage: SpaceWise's Expandable 9"/12" - 1,700/2,700Right Front Element (Watts)6" - 1,200Left Front Element (Watts)5paceWise's Expandable 6" / 9" - 1,600/3,000Left Rear Element (Watts)6" - 1,200Bridge Element (Watts)6" - 1,200Bridge Element (Watts)6" - 1,200Oven Features5aOven Light1Hidden Bake ElementYesRack Configuration1Baking SystemEven Baking TechnologyBake Element/Broil Element (Watts)3,500/3,900Bake Element/Broil Element (Watts)3,500/3,900Baking SystemPower BroilBake Ilement (Watts)1Baking SystemForen ElementBake Ilement (Watts)1Bake Ilement (Watts)1Baking SystemSpaceWise* Half Rack, 1 Effortless'**Bake Ilement/Broil Element (Watts)3,500/3,900Drawer RacksImmediateCertificationsYesSpecificationsYesOven Interior (H × W × D)YesPower Supply Connection LocationMiddle Bottom RearVoltage Rating240V/208V/60 Hz@ 240/208 Volts12.5/9.5Minimum Circuit Required (Amps)40		Yes
Right Front Element (Watts)SpaceWise* Expandable 9"/12"-1,700/2,700Right Rear Element (Watts)6"-1,200Left Front Element (Watts)SpaceWise* Expandable 6"/9"-1,600/3,000Left Rear Element (Watts)6"-1,200Bridge Element (Watts)6"-1,200Center Element (Watts)Keep Warm Zone -100 Oven Features 5.8Oven Light1Hidden Bake ElementYesRack Configuration1 Heavy-Duty, 1 SpaceWise* Half Rack, 1 Effortless**Baking SystemPower BroilBake Element/Broil Element (Watts)3,500/3,900Drawer RacksYesSpaceWise* Half Rack, 1 Effortless**Baking SystemPower BroilBake Element/Broil Element (Watts)3,500/3,900Drawer RacksYesCertificationsYesSpaceWiseY Half Rack, 1 Effortless**SpaceWiseY Half Rack, 2, 1 Effortless**Bake Element/Broil Element (Watts)3,500/3,900Drawer RacksYesCertificationsYesSpecificationsYesOven Interior (H × W × D)YesPower Supply Connection LocationMiddle Bottom RearVoltage Rating240V/208V/60Hz@ 240/208 Volts12.5/9.5Minimum Circuit Required (Amps)40	Lower Drawer Control	
Sin (2007)Sin (2007)Right Rear Element (Watts)6" - 1,200Left Front Element (Watts)SpaceWise* Expandable 6" / 9" - 1,600 / 3,000Left Rear Element (Watts)6" - 1,200Bridge Element (Watts)6" - 1,200Center Element (Watts)Keep Warm Zone - 100Oven Features5.8Oven Light1Hidden Bake ElementYesRack Configuration1 Heavy-Duty, 1 SpaceWise* Half Rack, 1 Effortless**Baking SystemEven Baking TechnologyBroiling System9ower BroilBake Element / Broil Element (Watts)3,500 / 3,900Drawer Racks1CertificationsYesSpaceifications240V/208V/60HzOven Interior (H x W x D)Middle Bottom RearVoltage Rating240V/208V/60HzConnected Load (kW Rating) @ 240/208 Volts40	Cooktop Features	
Left Front Element (Watts)SpaceWise* Expandable 6"/9" - 1,600/3,000Left Rear Element (Watts)6" - 1,200Bridge Element (Watts)Keep Warm Zone - 100Oven FeaturesICapacity (Cu.Ft.)5.8Oven Light1Hidden Bake ElementYesRack Configuration1 Heavy-Duty, 1 SpaceWise* Half Rack, 1 Effortless**Baking SystemPower BroilBake Element/Roil Element (Watts)3,500/3,900Bake Element/Broil Element (Watts)3,500/3,900Bake Element/Broil Element (Watts)1Bake Element/Broil Element (Watts)1Bake Element/Broil Element (Watts)1Bake Element/Broil Element (Watts)1Drawer Racks1Certifications1Specifications1Oven Interior (H × W × D)1Power Supply Connection LocationMiddle Bottom RearVoltage Rating240V/208V/60HzConnected Load (kW Rating) @ 240/208 Volts12.5/9.5Minimum Circuit Required (Amps)40	Right Front Element (Watts)	
6"/9" - 1,600/3,000Left Rear Element (Watts)6" - 1,200Bridge Element (Watts)Keep Warm Zone - 100Oven Features.Capacity (Cu.Ft.)5.8Oven Light1Hidden Bake ElementYesRack Configuration1 Heavy-Duty, 1 SpaceWise* Half Rack, 2 Even Baking TechnologyBaking SystemPower BroilBake Element/Broil Element (Watts)3,500/3,900Bake Element/Broil Element (Watts)3,500/3,900Bake Element/Broil Element (Watts)1Bake Element/Broil Element (Watts)1Bake Element/Broil Element (Watts)1Drawer Racks1Certifications1Specifications1Oven Interior (H × W × D)YesPower Supply Connection LocationMiddle Bottom RearVoltage Rating240V/208V/60HzConnected Load (kW Rating) @ 240/208 Volts40	Right Rear Element (Watts)	6" - 1,200
Bridge Element (Watts)ICenter Element (Watts)Keep Warm Zone - 100Oven FeaturesICapacity (Cu.Ft.)5.8Oven Light1Hidden Bake ElementYesRack ConfigurationI Heavy-Duty, 1 SpaceWise* Half Rack, 1 Effortless**Baking SystemEven Baking TechnologyBroiling SystemPower BroilBake Element/Broil Element (Watts)3,500/3,900Drawer RacksICertificationsSolovi (Star-K* Cert.)SpacificationsVesOven Interior (H x W x D)IPower Supply Connection LocationMiddle Bottom RearVoltage Rating240V/208V/60HzConnected Load (kW Rating) (@ 240/208 Volts40		
Center Element (Watts)Keep Warm Zone - 100Oven FeaturesICapacity (Cu.Ft.)5.8Oven Light1Hidden Bake ElementYesRack Configuration1 Heavy-Duty, 1 SpaceWise* Half Rack, 1 Effortless**Baking SystemEven Baking TechnologyBroiling SystemPower BroilBake Element/Broil Element (Watts)3,500/3,900Drawer RacksICertificationsYesSababth Mode (Star-K* Cert.)YesSpecificationsVenOven Interior (H x W x D)IPower Supply Connection LocationMiddle Bottom RearVoltage Rating240V/208V/60HzConnected Load (kW Rating) @ 240/208 Volts12.5/9.5Minimum Circuit Required (Amps)40		6" - 1,200
Oven FeaturesICapacity (Cu.Ft.)5.8Oven Light1Hidden Bake ElementYesRack Configuration1 Heavy-Duty, 1 SpaceWise* Half Rack, 1 Effortless'''Baking SystemEven Baking TechnologyBroiling SystemPower BroilBake Element / Broil Element (Watts)3,500/3,900Drawer RacksCertificationsSolovi (Star-K* Cert.)SpecificationsYesOven Interior (H x W x D)Middle Bottom RearVoltage Rating240V/208V/60HzConnected Load (kW Rating) (@ 240/208 Volts40		
Capacity (Cu.Ft.)5.8Oven Light1Hidden Bake ElementYesRack Configuration1 Heavy-Duty, 1 SpaceWise* Half Rack, 1 Effortless™Baking SystemEven Baking TechnologyBroiling SystemPower BroilBake Element/Broil Element (Watts)3,500/3,900Drawer Racks-CertificationsYesSabbath Mode (Star-K* Cert.)YesSpecifications-Oven Interior (H x W x D)Middle Bottom RearVoltage Rating240V/208V/60HzConnected Load (kW Rating) @ 240/208 Volts12.5/9.5Minimum Circuit Required (Amps)40	Center Element (Watts)	Keep Warm Zone – 100
Oven Light1Hidden Bake ElementYesRack Configuration1 Heavy-Duty, 1 SpaceWise* Half Rack, 1 Effortless**Baking SystemEven Baking TechnologyBroiling SystemPower BroilBake Element /Broil Element (Watts)3,500/3,900Drawer Racks	Oven Features	
Hidden Bake ElementYesRack Configuration1 Heavy-Duty, 1 SpaceWise* Half Rack, 1 Effortless**Baking SystemEven Baking TechnologyBroiling SystemPower BroilBake Element/Broil Element (Watts)3,500/3,900Drawer Racks-CertificationsSabbath Mode (Star-K* Cert.)Specifications-Oven Interior (H × W × D)-Power Supply Connection LocationMiddle Bottom RearVoltage Rating240V/208V/60HzConnected Load (kW Rating) @ 240/208 Volts40	Capacity (Cu.Ft.)	5.8
Rack Configuration1 Heavy-Duty, 1 SpaceWise* Half Rack, 1 Effortless™Baking SystemEven Baking TechnologyBroiling SystemPower BroilBake Element / Broil Element (Watts)3,500/3,900Drawer Racks-Certifications-Sabbath Mode (Star-K* Cert.)YesSpecifications-Oven Interior (H × W × D)-Power Supply Connection LocationMiddle Bottom RearVoltage Rating240V/208V/60HzConnected Load (kW Rating) @ 240/208 Volts12.5/9.5Minimum Circuit Required (Amps)40	Oven Light	1
1 SpaceWise* Half Rack, 1 Effortless™Baking SystemEven Baking TechnologyBroiling SystemPower BroilBake Element/Broil Element (Watts)3,500/3,900Drawer Racks-CertificationsSabbath Mode (Star-K* Cert.)Sabbath Mode (Star-K* Cert.)YesSpecifications-Oven Interior (H × W × D)-Power Supply Connection LocationMiddle Bottom RearVoltage Rating240V/208V/60HzConnected Load (kW Rating) @ 240/208 Volts12.5/9.5Minimum Circuit Required (Amps)40	Hidden Bake Element	Yes
Broiling SystemPower BroilBake Element/Broil Element (Watts)3,500/3,900Drawer Racks-Certifications-Sabbath Mode (Star-K* Cert.)YesSpecifications-Oven Interior (H x W x D)-Power Supply Connection LocationMiddle Bottom RearVoltage Rating240V/208V/60HzConnected Load (kW Rating) @ 240/208 Volts12.5/9.5Minimum Circuit Required (Amps)40	Rack Configuration	1 SpaceWise® Half Rack,
Broiling SystemPower BroilBake Element/Broil Element (Watts)3,500/3,900Drawer Racks-Certifications-Sabbath Mode (Star-K* Cert.)YesSpecifications-Oven Interior (H x W x D)-Power Supply Connection LocationMiddle Bottom RearVoltage Rating240V/208V/60HzConnected Load (kW Rating) @ 240/208 Volts12.5/9.5Minimum Circuit Required (Amps)40	Baking System	
Drawer Racks Image: Participations Certifications Yes Sabath Mode (Star-K* Cert.) Yes Specifications Image: Participations Oven Interior (H x W x D) Image: Participations Power Supply Connection Location Middle Bottom Rear Voltage Rating 240V/208V/60Hz Connected Load (kW Rating) @ 240/208 Volts 12.5/9.5 Minimum Circuit Required (Amps) 40		
CertificationsHermitianSabbath Mode (Star-K* Cert.)YesSpecifications	Bake Element/Broil Element (Watts)	3,500/3,900
Sabbath Mode (Star-K* Cert.) Yes Specifications Yes Oven Interior (H x W x D) Middle Bottom Rear Power Supply Connection Location Middle Bottom Rear Voltage Rating 240V/208V/60Hz Connected Load (kW Rating) @ 240/208 Volts 12.5/9.5 Minimum Circuit Required (Amps) 40	Drawer Racks	
SpecificationsHermitianOven Interior (H x W x D)Middle Bottom RearPower Supply Connection LocationMiddle Bottom RearVoltage Rating240V/208V/60HzConnected Load (kW Rating) @ 240/208 Volts12.5/9.5Minimum Circuit Required (Amps)40	Certifications	
Oven Interior (H x W x D) Middle Bottom Rear Power Supply Connection Location Middle Bottom Rear Voltage Rating 240V/208V/60 Hz Connected Load (kW Rating) @ 240/208 Volts 12.5/9.5 Minimum Circuit Required (Amps) 40	Sabbath Mode (Star-K® Cert.)	Yes
Power Supply Connection Location Middle Bottom Rear Voltage Rating 240V/208V/60Hz Connected Load (kW Rating) @ 240/208 Volts 12.5/9.5 Minimum Circuit Required (Amps) 40	Specifications	
Voltage Rating240V/208V/60HzConnected Load (kW Rating) @ 240/208 Volts12.5/9.5Minimum Circuit Required (Amps)40	Oven Interior (H x W x D)	
Connected Load (kW Rating) @ 240/208 Volts12.5/9.5Minimum Circuit Required (Amps)40	Power Supply Connection Location	Middle Bottom Rear
@ 240/208 Volts 12.5/9.5 Minimum Circuit Required (Amps) 40	Voltage Rating	240V/208V/60Hz
		12.5/9.5
Shipping Weight (Approx.) 205 Lbs.	Minimum Circuit Required (Amps)	40
	Shipping Weight (Approx.)	205 Lbs.



NOTE: For planning purposes only. Always consult local and national electric codes. Refer to Product Installation Guide for detailed installation instructions on the web at frigidaire.com.

Product Dimensions		Cutout Dimensions	
A - Height (Max.)	47-3/4"	Height (Standard)	36″
B-Width	29-7/8″	Width (Min.)	30″
C-Depth (Including Handle)	28-13/32"	Depth (Min.)	24″
Depth with Door Open 90 $^\circ$	48-1/4″		

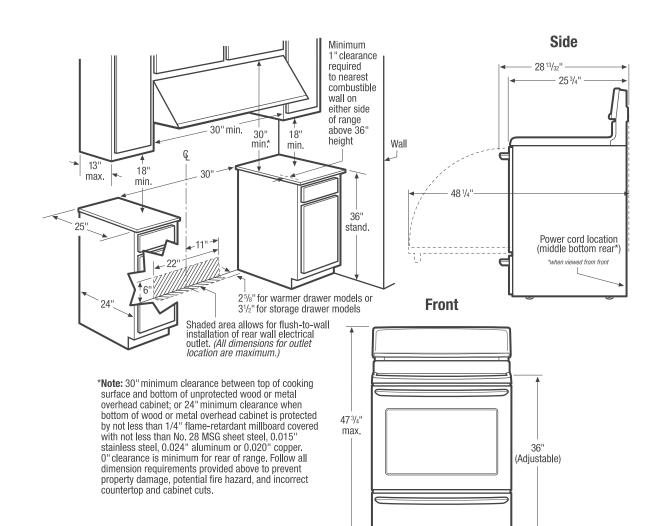
Accessories information available on the web at **frigidaire.com**

FRIGIDAIRE.

USA • 10200 David Taylor Drive • Charlotte, NC 28262 • 1-800-FRIGIDAIRE • frigidaire.com CANADA • 5855 Terry Fox Way • Mississauga, ON L5V 3E4 • 1-800-265-8352 • frigidaire.ca FGEF3055M 05/13 © 2013 Electrolux Home Products, Inc. **U**L

Freestanding Ranges

FGEF3055M F/W/B 30" Electric



297/8"

Freestanding Range Specifications

- Product Shipping Weight (approx.) 205 Lbs.
- Single phase 3- or 4-wire cable, 120/240 or 120/208 Volt, 60 Hertz, fused on both sides of line with ground.
- Connected Load (kW Rating) @ 240/208 Volts = 12.5/9.5kW
- Recommended Circuit Breaker 40 Amps
- Always consult local and national electric codes.
- Make sure wall coverings around range can withstand heat generated by range.
- Floor beneath range MUST be solid and level.
- Overhead cabinetry should not exceed a 13" maximum depth.
- Absolute minimum horizontal distance between overhead cabinets installed to either side of appliance must be no less than maximum width of appliance.
- Range can be installed flush to wall with O" minimum rear clearance.
- Minimum 1" clearance required from edge of rangetop to nearest combustible wall on either side of range above 36" height.

- Allow 30" minimum clearance between top of cooking surface and bottom of unprotected wood or metal overhead cabinet; or 24 minimum clearance when bottom of wood or metal overhead cabinet is protected by not less than 1/4" flame retardant millbard covered with not less than No. 28 MSG sheet steel, 0.015" stainless steel, 0.024" aluminum or 0.020" copper.
- To reduce risk of fire when using overhead cabinetry, install range hood that projects horizontally a recommended minimum of 5" beyond bottom of cabinets.
- Follow all dimension requirements provided to prevent property damage, potential fire hazard, and incorrect countertop and cabinet cuts.
- Note: For planning purposes only. Refer to Product Installation Guide on the web at frigidaire.com for detailed instructions.

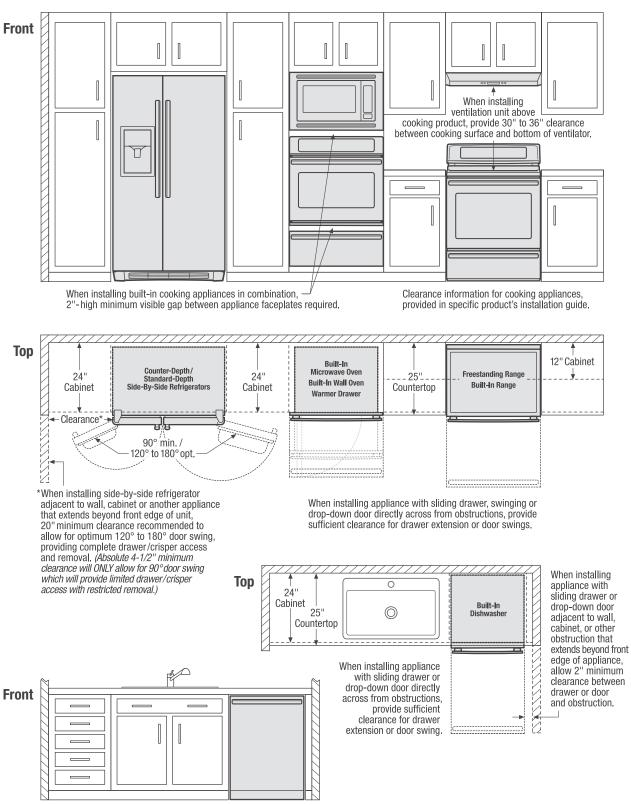


FRIGIDAIRE

USA • 10200 David Taylor Drive • Charlotte, NC 28262 • 1-800-FRIGIDAIRE • frigidaire.com CANADA • 5855 Terry Fox Way • Mississauga, ON L5V 3E4 • 1-800-265-8352 • frigidaire.ca FGEF3055M 05/13

© 2013 Electrolux Home Products, Inc.

General Installation Guidelines

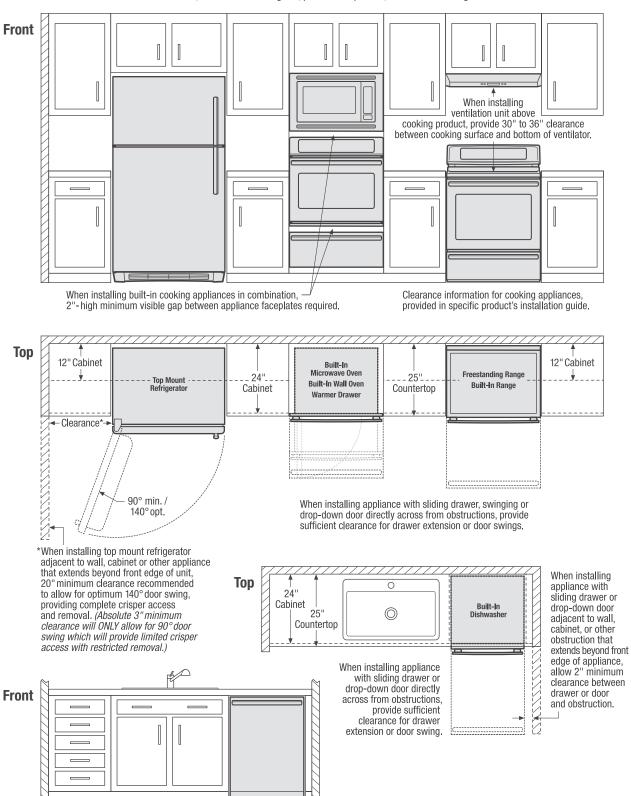


Use these dimensions and clearance instructions for planning purposes only. For detailed installation instructions, refer to installation guide, packed with product, or on the web at frigidaire.com.

FRIGIDAIRE

USA • 10200 David Taylor Drive • Charlotte, NC 28262 • 1-800-FRIGIDAIRE • frigidaire.com CANADA • 5855 Terry Fox Way • Mississauga, ON L5V 3E4 • 1-800-265-8352 • frigidaire.ca

General Installation Guidelines



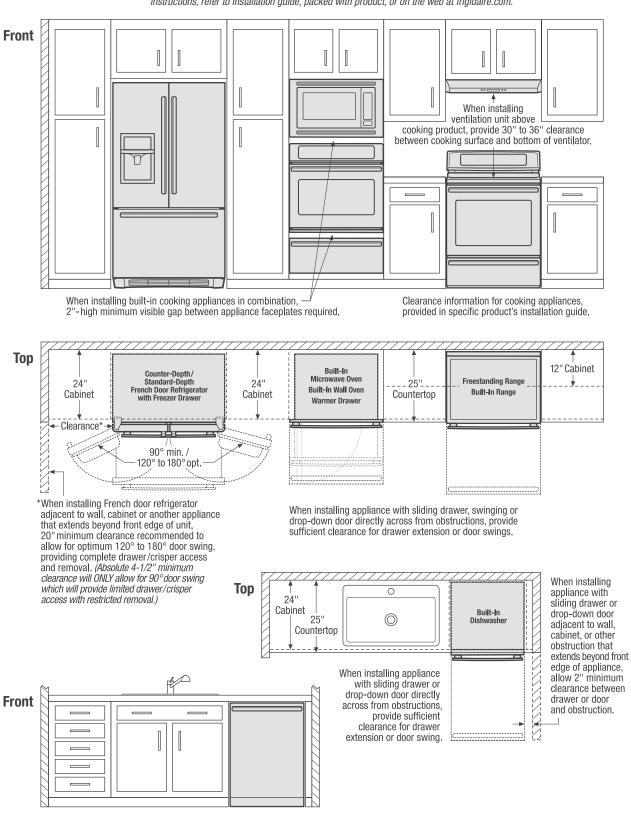
Use these dimensions and clearance instructions for planning purposes only. For detailed installation instructions, refer to installation guide, packed with product, or on the web at frigidaire.com.

FRIGIDAIRE

USA • 10200 David Taylor Drive • Charlotte, NC 28262 • 1-800-FRIGIDAIRE • frigidaire.com CANADA • 5855 Terry Fox Way • Mississauga, ON L5V 3E4 • 1-800-265-8352 • frigidaire.ca

Specifications subject to change.

General Installation Guidelines



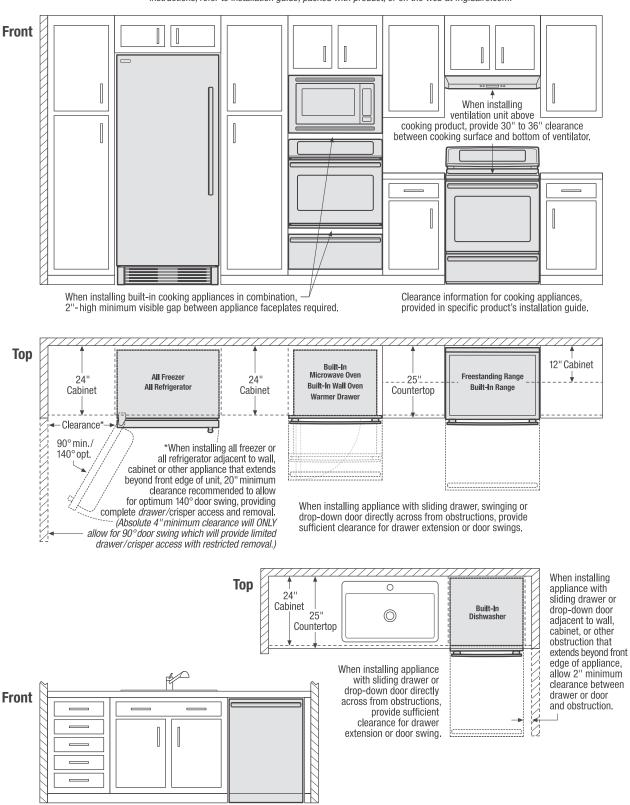
Use these dimensions and clearance instructions for planning purposes only. For detailed installation instructions, refer to installation guide, packed with product, or on the web at frigidaire.com.

FRIGIDAIRE

USA • 10200 David Taylor Drive • Charlotte, NC 28262 • 1-800-FRIGIDAIRE • frigidaire.com CANADA • 5855 Terry Fox Way • Mississauga, ON L5V 3E4 • 1-800-265-8352 • frigidaire.ca

General Installation Guidelines

with All Refrigerator or All Freezer



Use these dimensions and clearance instructions for planning purposes only. For detailed installation instructions, refer to installation guide, packed with product, or on the web at frigidaire.com.

FRIGIDAIRE

USA • 10200 David Taylor Drive • Charlotte, NC 28262 • 1-800-FRIGIDAIRE • frigidaire.com CANADA • 5855 Terry Fox Way • Mississauga, ON L5V 3E4 • 1-800-265-8352 • frigidaire.ca