
### Scirocco Down Draft Range Hood **FABER**

Disappearing down draft kitchen range hood





counter when not in use

The Scirocco down draft is perfect for island installations, where an overhead canopy would be obstructive, or wall installations where cabinet space is at a premium. With the touch of a button the Scirocco rises a full  $8 \frac{1}{4}$ " above the counter and retracts back down again when finished cooking with the press of a button.

Model #	Size   Color	<b>Performance Range</b>	Sound Levels
SCIR3008SSIB	30 SS Internal	250 - 500 CFM	3.5 - 6.5 sones
SCIR <sub>3</sub> 608SSIB	36 SS Internal	250 - 500 CFM	3.5 - 6.5 sones
SCIR3008SSRB	30 SS Remote		
SCIR <sub>3</sub> 608SSRB	36 SS Remote		
RBORIG900	900 cfm Remote Blowe	r 450 - 900 CFM	



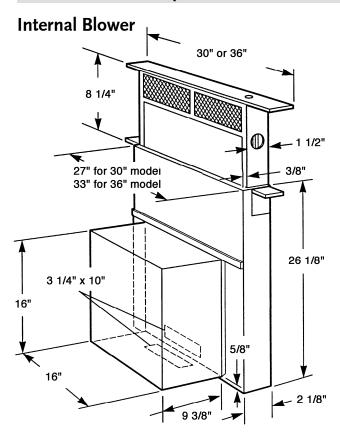
NOTE: "IB" models include a 500 cfm blower in the box, "RB" models require a seperately purchased 900 cfm remote blower

#### **Feature Chart** Convertible to Ductless / Recirculating N/Arotary speed control dial with on/off button Controls N/ALighting **Ducting** 3 1/4" x 10" Rectagle (internal blower) OR 10" Round (remote blower) Multiple Ducting Options left, right, down, backwards (internal blower) or forward (remote blower) Grease Filters dishwasher safe stainless mesh No brand logo on stainless top strip Yes Yes (microswitch behind grease filters prevent lowering when washing Innovative Safety features filters) AND (top strip "pops off" if an object obstructs its path) Auto shut off AC Input / AC Power 120 V - 60 hz / Max 330 W at 2.8 A **Annual Electricty Costs** \$5.28 / Year \*

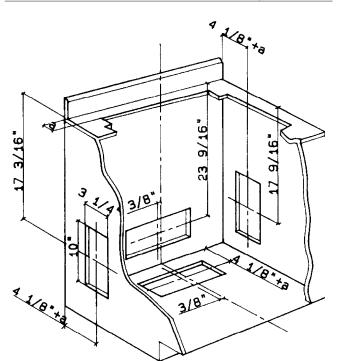
<sup>\*</sup> Note – ran 30 minutes a day on low speed with the lights on, 365 days, using the North American average of 12.2 cents per kWh. p.o. box 435 • Wayland, MA 01778 • tel: (508) 358-5353 • fax: (508) 358-5730 • e-mail: info@faberonline.com • www.faberonline.com

#### **Dimensional Diagrams**

#### (see installation instructions for more information)

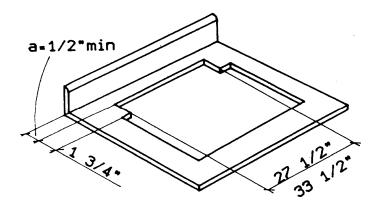


# Ductwork Cutout Dimensions For Internal Blower Model Only!



### **Remote Blower** 30" or 36" 8 1/4" **–** 1 1/2" 27" for 30" model 3/8" 33" for 36" model 16" 26 1/8" 5/8" 9" diameter A black plastic duct collar plate (provided with the remote blower) attaches to the front \_ 2 1/8" of the downdraft plenun over this 9" hole. The 10" (25.4 cm) round duct system attaches to this duct collar plate.

## **Countertop Cutout Dimensions For Both Internal and Remote Models**



WARNING! You must know the cook top cutout to determine the downdraft cutout. Consult the cook top manufacturer's installation instructions before cutting the counter top.















