EZSET

Specifications

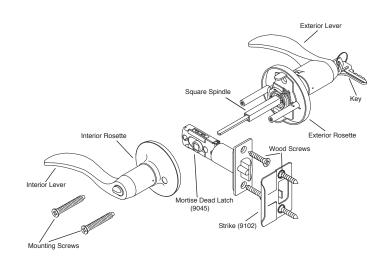
500TZ Series

Leverset

Meets ANSI Grade 3 Standards

STANDARD SPECIFICATIONS

Door Prep	Cross bore: 2-1/8". Edge bore: 1". Latch face" 1" x 2-1/4".		
Backset	Fits 2-3/8" and 2-3/4" both.		
Door Thickness	1-3/8" ~ 1-3/4"" door standard.		
Cylinder	KW1 5-pin standard.		
Latch	Entrance: 2-3/8" and 2-3/4" adjustable. (9045R) Privacy/Passage: 2-3/8" and 2-3/4" adjustable. (9074) Faceplate: 1" x 2-1/4" round corner. Bolt: 1/2" throw.		
Strike	1-3/4" x 2-1/4" full lip round corner. (9103)		
Wood Screws	Combination screws that suit both wood or metal door mounting.		
Door Handing	RY & RZ: Reversible levers MH & ET: Non-handed levers *Handing required for dummy function and exterior with knob only.		



Optional for Lever Designs





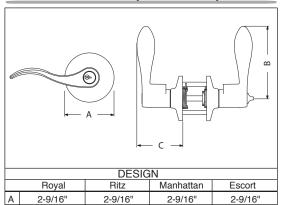
Philadelphia Hardware Group



3-45/64"

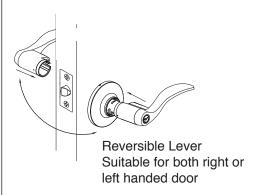
2-21/64

DIMENSIONS (Entrance)



3-45/64"

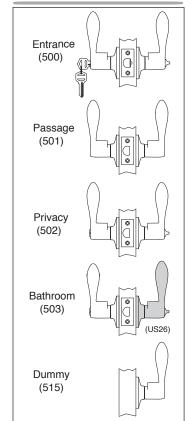
2-21/64"



3-11/16"

2-11/32"

FUNCTIONS



OPTIONS

Royal (RY)

DESCRIPTION	NOTE			
Door Thickness	Available for 2" and 2-1/4" thick door.			
Cylinder	SC1 5-pin.			
Keying	Keying as requested.			
Latch	Entrance: Square corner (9045), Drive-in. (9045C) Passage/Privacy: Square corner (9072), Drive-in. (9076)			
UL Latch	Available.			
Strikes	1-1/8" x 2-3/4" "T" Type. (9101) 1-3/4" x 2-1/4" Full Lip Square Corner Strike. (9102) 1-3/4" Full Round Strike. (9108) 1-1/4" x 2-3/4" "T" Type Adjustable. (9125)			
Function	Privacy with inside free. 上			
Split Finishes	Available upon request.			
Exterior	Exterior with knob is available.			

AVAILABLE FINISHES

FINISH		RY	RZ	МН	ET
US3	Polished Brass	•	•	•	•
US5	Antique Brass	•	•	•	•
US15	Satin Nickel	•	•	•	•
US15A	Antique Nickel (Pewter)	•	•	•	
US26	Polished Chrome	•	•	•	•
US10B	Oil Rubbed Bronze	•		•	
US12P	Tuscany Bronze	•		•	

*Other finishes maybe available upon request. Please call for more information.



01/01/2008

В

4-9/64

2-5/8"

ORDER INFORMATION



BP 500TZ-RY/RY-US15-KD-RH LATCH STRIKE

Packaging

BP Box Pack

Function-

500TZ Entrance 501TZ Passage 502TZ Privacy 503TZ Bathroom

(US26 for interior finish)

515TZ Dummy

Lever Style

RY Royal RZ Ritz MH Manhattan ET Escort

Exterior Style

Lever: See lever styles above

Exterior

Knob:

BA Bala

OS Olympus

RB Ruby

GN Guardian



Finish-

US3 Polished Brass US5 Antique Brass US15 Satin Nickel

US15A Antique Nickel (Pewter)

US26 Polished Chrome US10B Oil Rubbed Bronze US12P Tuscany Bronze

*Finish not available for all lever styles. (see front)

Keying

KA Key Alike

KD Key Different

MCK Master Construction Keyed

MK Master Keyed

GMK Grand Master Keyed

Handing (for dummy and exterior with knob only.)-

RH Right Handed LH Left Handed

*Levers are reversible or non-handed except for dummy function or exterior with knob.

Latch Code (see parts)

9045 SC Mortise Dead Latch
9045R RC Mortise Dead Latch
9072 SC Mortise Spring Latch
9074 RC Mortise Spring Latch
9045C Drive-in Dead Latch
9076 Drive-in Spring Latch
*All latches are adjustable for
backset 2-3/8" and 2-3/4".
*Specify square corner (SC)
or round corner (RC) when
ordering.

Exterior with Knob: (Entrance Function)

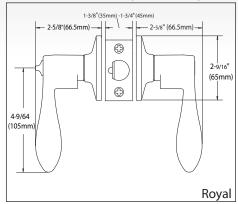
9071 SC Mortise Dead Latch 9073 RC Mortise Spring Latch 9075 Drive-in Dead Latch

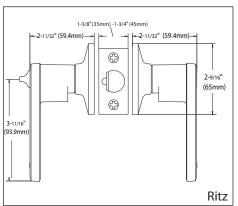
Strike Code (see parts)

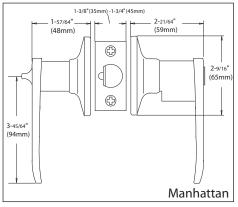
9101 T-Strike

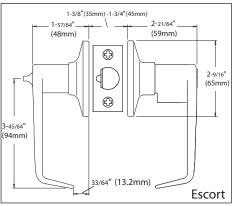
9102 SC Full Lip Strike 9103 RC Full Lip Strike 9108 Full Round Strike 9125 Adjustable T-Strike

Dimensions (Entrance)











Toll Free: 1-800-545-2309