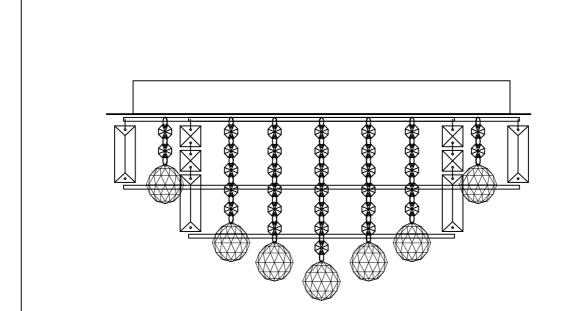


Contemporary Lighting

PRODUCT NAME: BANGLE ITEM NUMBER: E23257-20PC

Please consult your electrician for hanging fixture and wiring.



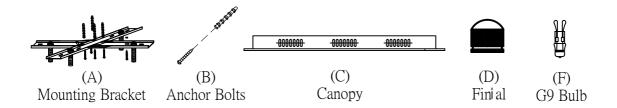
Caution: Xenon bulbs get very hot and may burn you. Always make sure bulbs are off for a minimum of 10 minutes before handling. Fixture may be dimmed using an electronic low voltage dimmer.

Bulbs (Included): 12 x 25 Watt G9

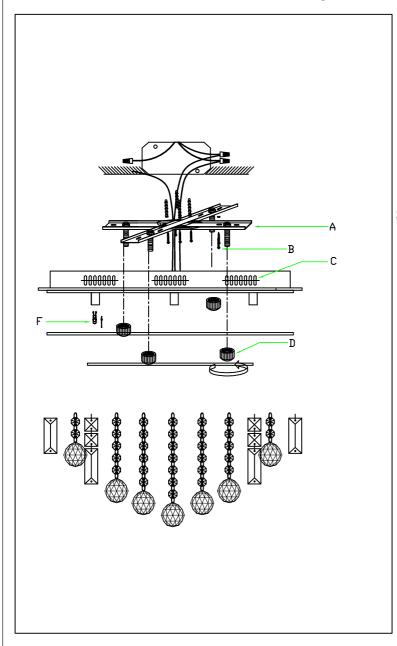
PRODUCTS ARE NOT INENDED FOR COMMERCIAL USE.

MADE IN CHINA Page 1 of (3)

IMPORTANT: Turn off the power at the main fuse or circuit breaker box before starting installation

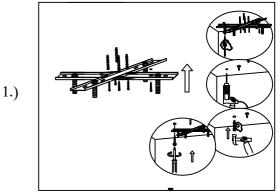


Locate all hardware & components before discarding packaging

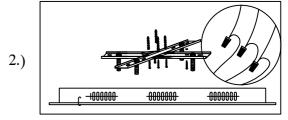


Cleaning & Care:

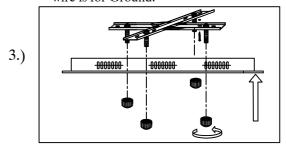
Clean with soft cloth and a mild detergent. Do not use abrasive cleaner.



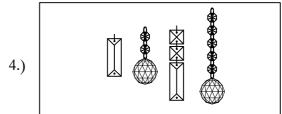
Step.1: Remove mounting bracket (A) from Canopy (C) to install to electrical box



Step.2: Wire fixture to wires in outlet box. Green wire is for Ground.

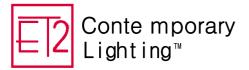


Step.3: Screw finials (D) onto mounting bracket (A) until canopy is flush with ceiling.

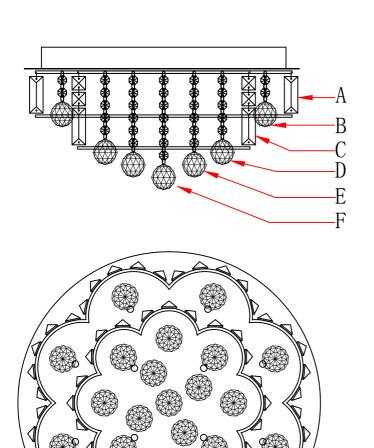


Step.4: Hang Crystal According to Diagram on the next page.

Page 2 of (3)



Model E23257-20PC Crystal Diagram





A-40 (L:2.7") ECRY23257-SB1



B-8 (L:3.6") ECRY23257-SB2



C-24 (L:4.9") ECRY23257-SB3



D-8 (L:5.5") ECRY23257-SB4



E-4 (L:6.55") ECRY23257-SB5



F-1 (L:7. 32") ECRY23257-SA4