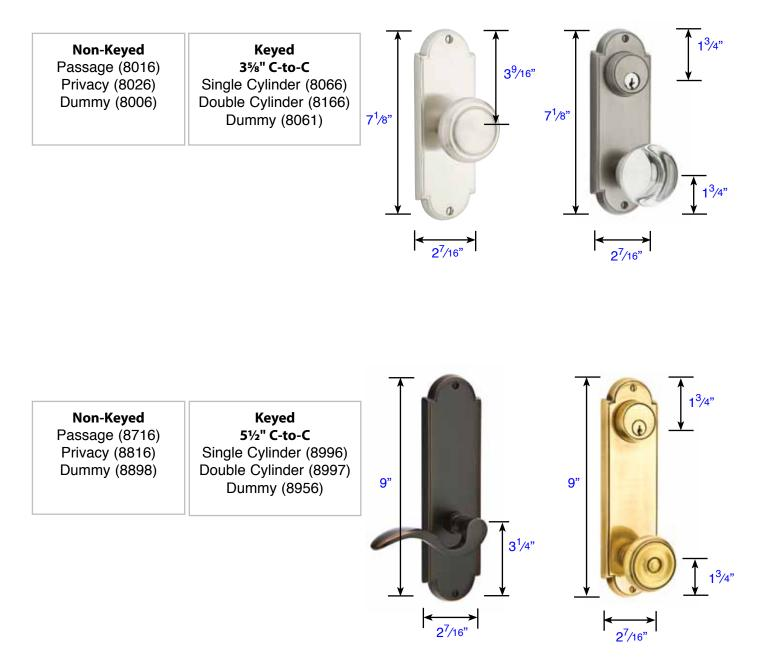


.

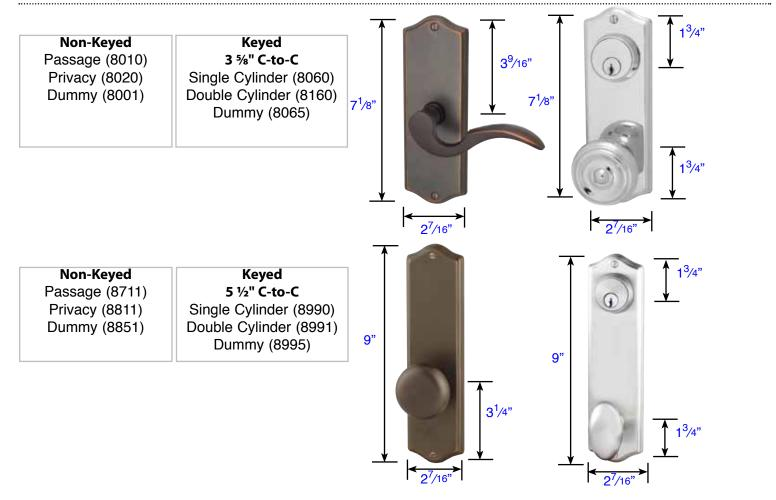
.....

Delaware Style Plates are 3/8" Thick

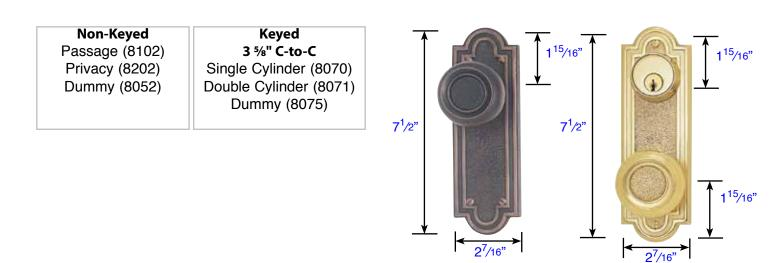




Colonial Style Plates are 3/8" Thick

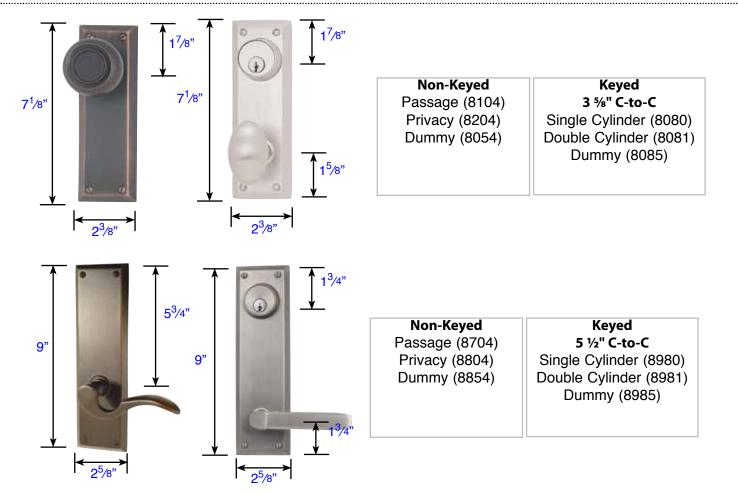


Belmont Style Plates are 3/8" Thick

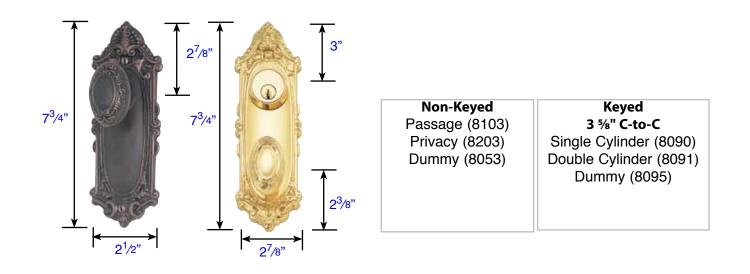




Quincy Style Plates are 3/8" Thick



Victoria Style Plates are %" Thick

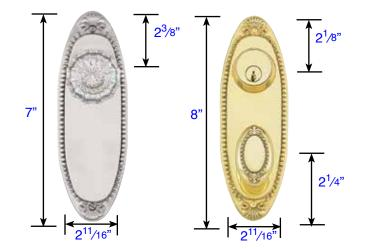




Oval Beaded Style Plates are 3/8" Thick

Non-Keyed Passage (8105) Privacy (8205) Dummy (8055)

Keyed 3 5⁄%" C-to-C Single Cylinder (6010) Double Cylinder (6011) Dummy (6015)

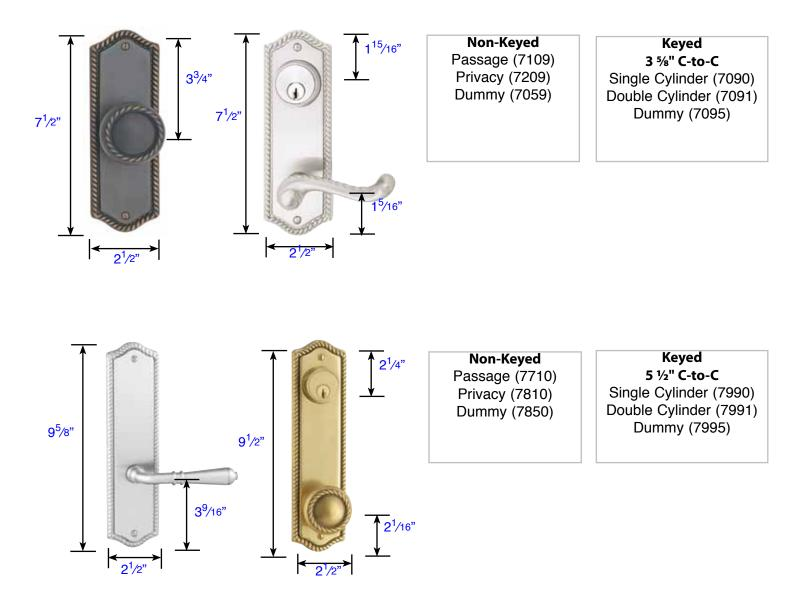


Trenton Style Plates are 1/2" Thick

$3^{3/4"}$



Rope Style Plates are %" Thick

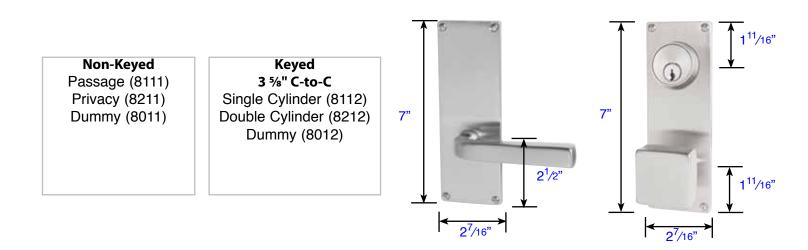


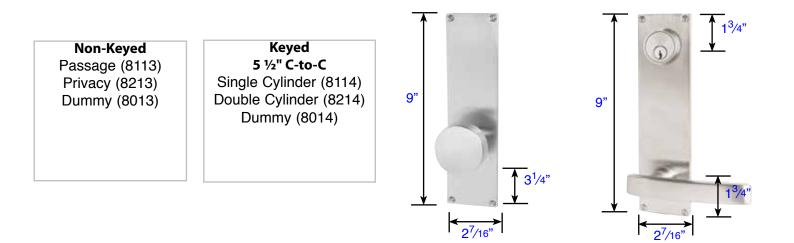


 $2^{7}/16$

.

Modern Style Plates are %" Thick

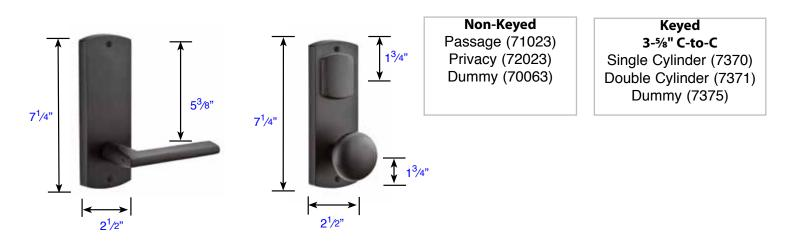


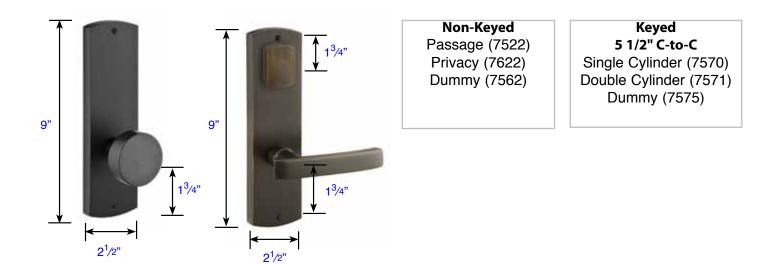


Emtek Products, Inc. 15250 Stafford St. City of Industry, CA 91744 Tel: 800.356.2741 Fax: 800.577.5771 www.emtek.com



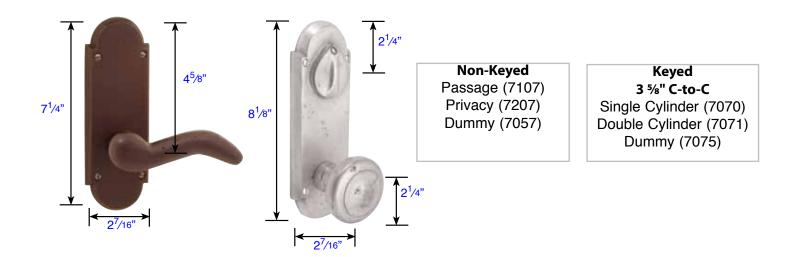
Missoula Style Plates are 1/2" Thick

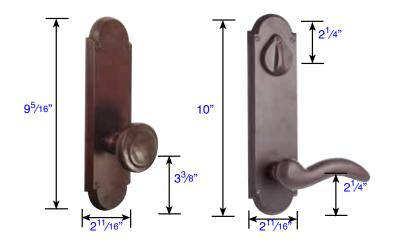




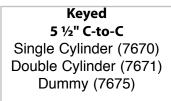


#5 Style Plates are ½" Thick





Non-Keyed Passage (7707) Privacy (7807) Dummy (7757)



.

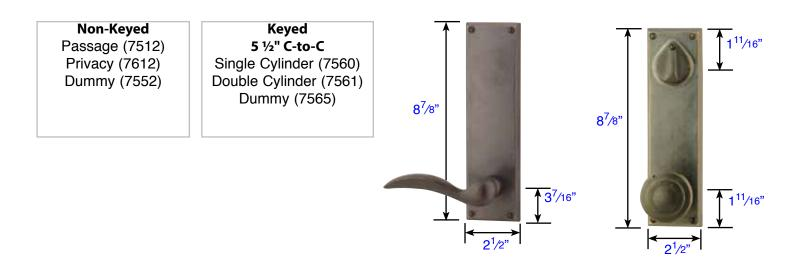


.

.....

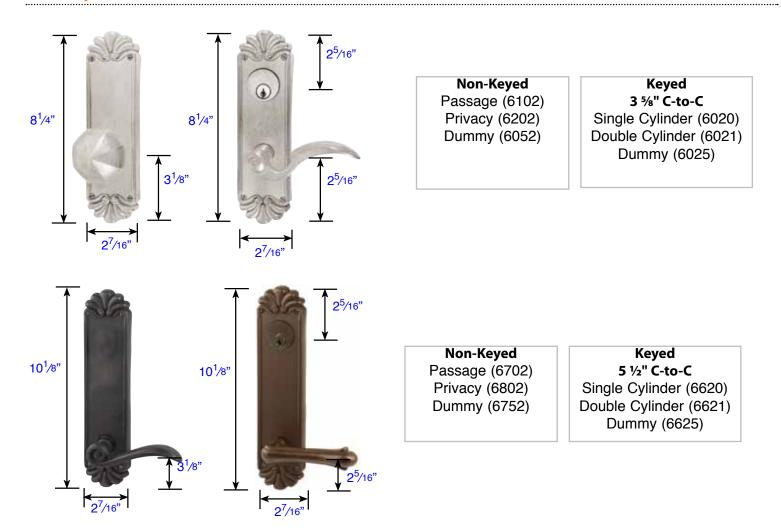
Rectangular Style Plates are 1/2" Thick

Non-Keyed Passage (71013) Privacy (72013) Dummy (70053)	Keyed 3 5⁄%" C-to-C Single Cylinder (7360) Double Cylinder (7361) Dummy (7365)	7"	7" 7"	1 ¹¹ /16"
		<→		

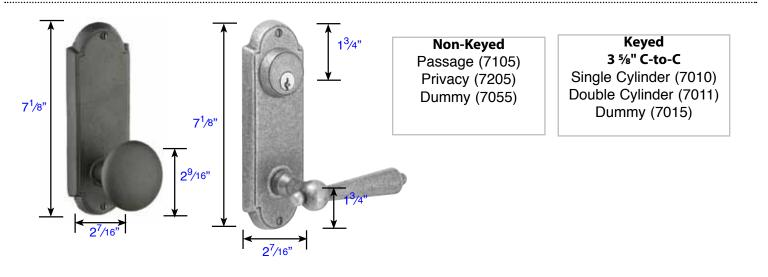




#16 Style *Plates are* ³/₈*" Thick*



Wrought Steel #5 Style Plates are ½" Thick





Brass Non-Keyed Plates (passage/privacy)

Delaware Style (8016/8026 & 8716/8816), Colonial Style (8010/8020 & 8711/8811), Belmont Style (8102/8202), Quincy Style (8104/8204 & 8704/8804), Victoria Style (8103/8203), Oval Beaded Style (8105/8205), Rope Style (7109/7209 & 7710/7810), Modern Style (8111/8112 & 8113/8213)

Brass Keyed Plates, Single Cylinder

Delaware Style (8066/8996),Colonial Style (8060/8990), Belmont Style (8070), Quincy Style (8080/8980), Victoria Style (8090), Oval Beaded Style (6010), Rope Style (7090/7990), Modern Style (8112/8114)

 Standard Door Thickness: 1¹/4"- 1³/4"	 Extended Door Thickness: 1³/4"- 2¹/4"	 <i>Extended</i> Door Thickness: 2¹/4"- 2³/4"
Standard Components: Single Cylinder Tailpiece Inside Passage Half Spindle 1" Wood Screws Threaded Tubes & Machine Screws	Extended Components: Long Single Cylinder Tailpiece Long Inside Passage Half Spindle 1" Wood Screws Threaded Tubes & Machine Screws	Extended Components: Extra Long Single Cylinder Tailpiece Extra Long Inside Passage Half Spindle 1" Wood Screws Threaded Tubes & Machine Screws
supplied upon request for Hollow-Core Doors 2¹/4" Deadbolt Mounting Screws Full-Lip Strike Plate Deadbolt Strike Plate	supplied upon request for Hollow-Core Doors 2¹/2" Deadbolt Mounting Screws Extended Full-Lip Strike Plate Deadbolt Strike Plate	<i>supplied upon request for Hollow-Core Doors</i> 3" & 3¹/2" Deadbolt Mounting Screws Extended Full-Lip Strike Plate Deadbolt Strike Plate

Brass Keyed Plates, Double Cylinder

Delaware Style (8166/8997),Colonial Style (8160/8991), Belmont Style (8071), Quincy Style (8081/8981), Victoria Style (8091), Oval Beaded Style (6011), Rope Style (7091/7991), Modern Style (8212/8214)

• Standard Door Thickness: 1 ⁵ /8"- 1 ³ /4" Standard Components:	• <i>Extended</i> Door Thickness: 1 ³ /4"- 2 ¹ /2" Extended Components:
 Double Cylinder Tailpiece 	 Long Double Cylinder Tailpiece
 Inside Passage Half Spindle 	 Long Inside Passage Half Spindle
1" Wood Screws	1" Wood Screws
 Threaded Tubes & Machine Screws 	 Threaded Tubes & Machine Screws
supplied upon request for Hollow-Core Doors	supplied upon request for Hollow-Core Doors
 3" Deadbolt Mounting Screws 	 3¹/2" Deadbolt Mounting Screws
 Full-Lip Strike Plate 	 Extended Full-Lip Strike Plate
 Deadbolt Strike Plate 	Deadbolt Strike Plate



Trenton Keyed Plates, Single Cylinder (6030)

Trenton Style (Brass), Keyed Plates, Double Cylinder (6031)

Standard Door Thickness: 1 ⁵ /8"- 2" Standard Components:	• <i>Extended</i> Door Thickness: 2"- 2 ⁵ /8" Extended Components:
 Double Cylinder Tailpiece Inside Passage Half Spindle 1" Wood Screws Threaded Tubes & Machine Screws 	 Long Double Cylinder Tailpiece Long Inside Passage Half Spindle 1" Wood Screws Threaded Tubes & Machine Screws
supplied upon request for Hollow-Core Doors • 2 ¹ /2" Deadbolt Mounting Screws • Full-Lip Strike Plate • Deadbolt Strike Plate	 supplied upon request for Hollow-Core Doors 3" Deadbolt Mounting Screws Extended Full-Lip Strike Plate Deadbolt Strike Plate

* Part # DB4-COLLAR32 Available for 1³/8" Thick Doors

Cast Bronze Non-Keyed Plates (passage/privacy)

#5 Style (7107/7207 & 7707/7807), Rectangular Style (71013/72013 & 7512/7612), #16 Style (6102/6202 & 6702/6802) Missoula Style (71023/72023, 7522/7622)

Standard Door Thickness: 1 ¹ /4"- 2" Standard Components:	Extended Door Thickness: 2"- 3" Extended Components:
Privacy Pin (for privacy sets)Inside Passage Half Spindle	Privacy Pin w/ Extensions (for privacy sets)Long Inside Passage Half Spindle
1" Wood ScrewsThreaded Tubes & Machine Screws	1" Wood ScrewsThreaded Tubes & Machine Screws
supplied upon request for Hollow-Core Doors Full-Lip Strike Plate 	supplied upon request for Hollow-Core Doors Extended Full-Lip Strike Plate

Cast Bronze Keyed Plates, Single Cylinder

#5 Style (7070/7670), Rectangular Style (7360/7560), #16 Style (6020/6620), Missoula Style (7370/7570)

 Standard Door Thickness: 1⁵/8"- 2"	 Extended Door Thickness: 2"- 2³/8"	 <i>Extended</i> Door Thickness: 2³/8"- 3"
Standard Components: Single Cylinder Tailpiece Inside Passage Half Spindle 1" Wood Screws Threaded Tubes & Machine Screws	Extended Components: Long Single Cylinder Tailpiece Long Inside Passage Half Spindle 1" Wood Screws Threaded Tubes & Machine Screws	Extended Components: Extra Long Single Cylinder Tailpiece Extra Long Inside Passage Half Spindle 1" Wood Screws Threaded Tubes & Machine Screws
supplied upon request for Hollow-Core Doors	supplied upon request for Hollow-Core Doors	supplied upon request for Hollow-Core Doors
• 2 ¹ /4" Deadbolt Mounting Screws	• 2 ¹ /2" Deadbolt Mounting Screws	• 3" & 3 ¹ /2" Deadbolt Mounting Screws
• Full-Lip Strike Plate	• Extended Full-Lip Strike Plate	• Extended Full-Lip Strike Plate
• Deadbolt Strike Plate	• Deadbolt Strike Plate	• Deadbolt Strike Plate



Cast Bronze Keyed Plates, Double Cylinder

#5 (7071/7671), Rectangular Style (7361/7561), #16 Style (6021/6621), Missoula Style (7371/7571)

 Standard Door Thickness: 1¹/2"- 2" Standard Components: Single Cylinder Tailpiece Inside Passage Half Spindle 1" Wood Screws 	 <i>Extended</i> Door Thickness: 2"- 2¹/2" Extended Components: Long Double Cylinder Tailpiece Long Inside Passage Half Spindle 1" Wood Screws 	 Extended Door Thickness: 2¹/4"- 2³/4" Extended Components: Long Double Cylinder Tailpiece Long Inside Passage Half Spindle 1" Wood Screws
 Threaded Tubes & Machine Screws 	Threaded Tubes & Machine Screws	Threaded Tubes & Machine Screws
supplied upon request for Hollow-Core Doors	supplied upon request for Hollow-Core Doors	supplied upon request for Hollow-Core Doors
 2¹/2" Deadbolt Mounting Screws 	 3" Deadbolt Mounting Screws 	• 3 ¹ /2" Deadbolt Mounting Screws
 Full-Lip Strike Plate 	 Extended Full-Lip Strike Plate 	Extended Full-Lip Strike Plate
 Deadbolt Strike Plate 	Deadbolt Strike Plate	Deadbolt Strike Plate

Wrought Steel #5 Keyed Plates, Double Cylinder (7011)

• Standard Door Thickness: 1 ⁵ ⁄8"- 1 ³ ⁄4" Standard Components:	• <i>Extended</i> Door Thickness: 1 ³ /4"- 2 ³ /8" Extended Components:
Double Cylinder Tailpiece	 Long Double Cylinder Tailpiece
 Inside Passage Half Spindle 	 Long Inside Passage Half Spindle
1" Wood Screws	1" Wood Screws
Threaded Tubes & Machine Screws	Threaded Tubes & Machine Screws
supplied upon request for Hollow-Core Doors	supplied upon request for Hollow-Core Doors
3" Deadbolt Mounting Screws	• 3 ¹ /2" Deadbolt Mounting Screws
 Full-Lip Strike Plate 	 Extended Full-Lip Strike Plate
Deadbolt Strike Plate	Deadbolt Strike Plate

Wrought Steel Non-Keyed Plate (passage/privacy) (7105/7205)

 Standard Door Thickness: 1¹/4"- 1³/4" Standard Components: Privacy Pin (for privacy sets) Inside Passage Half Spindle 1" Wood Screws Threaded Tubes & Machine Screws supplied upon request for Hollow-Core Doors Full-Lip Strike Plate 	Extended Components:	 Extended Door Thickness: 1³/4"- 2³/8" Extended Components: Privacy Pin w/Extension (for privacy sets) Long Inside Passage Half Spindle 1" Wood Screws Threaded Tubes & Machine Screws supplied upon request for Hollow-Core Doors Extended Full-Lip Strike Plate
---	----------------------	---

Wrought Steel #5 Style Keyed Plates, Single Cylinder (7010)

 Standard Door Thickness: 1¹/2"- 1³/4" Standard Components: Single Cylinder Tailpiece Inside Passage Half Spindle 1" Wood Screws Threaded Tubes & Machine Screws supplied upon request for Hollow-Core Doors 2¹/4" Deadbolt Mounting Screws Full-Lip Strike Plate Deadbolt Strike Plate 	 Extended Door Thickness: 1³/4"- 2¹/4" Extended Components: Long Single Cylinder Tailpiece Long Inside Passage Half Spindle 1" Wood Screws Threaded Tubes & Machine Screws supplied upon request for Hollow-Core Doors 2¹/2" Deadbolt Mounting Screws Extended Full-Lip Strike Plate Deadbolt Strike Plate 	 <i>Extended</i> Door Thickness: 2¹/4"- 2³/4" Extended Components: Extra Long Single Cylinder Tailpiece Extra Long Inside Passage Half Spindle 1" Wood Screws Threaded Tubes & Machine Screws <i>supplied upon request for Hollow-Core Doors</i> 3" Deadbolt Mounting Screws Extended Full-Lip Strike Plate Deadbolt Strike Plate
--	---	--