

# Harmony® Undermount Single Bowl Sink Models ELU1317 and ELUH1317

#### **GENERAL**

Highest quality sink formed of #18 (1.2mm) gauge, type 304 (18-8) nickel bearing stainless steel. Undermount.

### **DESIGN FEATURES**

Bowl Depth: 7-1/2" (191mm).

Finish: Exposed surfaces are hand blended to a Lustrous

Satin finish.

Underside: Underside of sink is fully protected by heavy duty Sound Guard® undercoating to reduce condensation and

deaden sound.

### **OTHER**

Drain Opening: 3-1/2" (89mm).

NOTE: All Elkay undermount sinks are designed to affix to the

underside of any solid surface countertop.

Sinks comply with ASME A112.19.3-08/CSA B45.4-08.



These sinks are listed by the International Association of Plumbing and Mechanical Officials as meeting the requirements of the Uniform Plumbing Code.

### **OPTIONAL ACCESSORIES**

Bottom Grid: LKWOBG1115SS.

Drain: LK99.

Rinsing Basket: LKWRB1115SS.

Utensil Caddy for Rinsing Basket: LKWUCSS.

Mounting Clip: LKUCLIP8

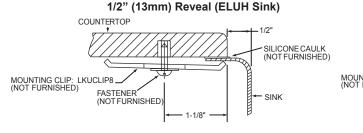


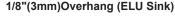
Model ELU1317

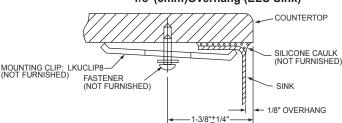
## SINK PACKAGE(S)

MODEL	SINK	BOTTOM GRID	QTY	DRAIN	QTY
ELU1317DBG	ELU1317	LKWOBG1115SS	1	LK99	1
ELUH1317DBG	ELUH1317	LKWOBG1115SS	1	LK99	1

Installation Profile of ELU and ELUH Single Bowl Models The template provided with each sink provides the only type of installation recommended by Elkay.







SEE OTHER SIDE FOR PRODUCT DIMENSIONS.

In keeping with our policy of continuing product improvement, Elkay reserves the right to change product specifications without notice. Please visit elkayusa.com for most current version of Elkay

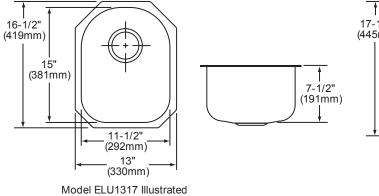
This specification describes an Elkay product with design, quality and functional benefits to the user. When making a comparison of other producers' offerings, be certain these features are not

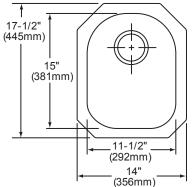


### **SINK DIMENSIONS\***

Model	Overall		Inside Bowl			Cutout in	Minimum Cabinet
Number	L	W	L	W	D	Countertop	Size
ELU1317	13 (330mm)	16 <sup>1</sup> / <sub>2</sub> (419mm)	11 <sup>1</sup> / <sub>2</sub> (292mm)	15 (381mm)	7 <sup>1</sup> / <sub>2</sub> (191mm)	Template**	18 (457mm)
ELUH1317	14 (356mm)	17 <sup>1</sup> / <sub>2</sub> (445mm)	11 <sup>1</sup> / <sub>2</sub> (292mm)	15 (381mm)	7 <sup>1</sup> / <sub>2</sub> (191mm)		18 (457mm)

<sup>\*</sup>Length is left to right. Width is front to back.
\*\*Template packed with every sink.





Model ELUH1317 Illustrated