

# Harmony® Undermount Single Bowl Sink Models ELU1113 and ELUH1113

#### **GENERAL**

Highest quality sink formed of #18 (1.2mm) gauge, type 304 (18-8) nickel bearing stainless steel. Undermount.

## **DESIGN FEATURES**

Bowl Depth: 5-15/16" (151mm).

Finish: Exposed surfaces are hand blended to a Lustrous

Satin finish.

Underside: Fully protected by heavy duty Sound Guard® under-

coating to reduce condensation and dampen sound.

#### **OTHER**

Drain Opening: 3-1/2" (89mm).

NOTE: All Elkay undermount sinks are designed to affix to the underside of any solid surface countertop.

Olimbra a second could be a CAME Add and a CAME A

Sinks comply with ASME A112.19.3-08/CSA B45.4-08.



These sinks are listed by the International Association of Plumbing and Mechanical Officials as meeting the requirements of the Uniform Plumbing Code.



Bottom Grid: LKWOBG1113SS

Colander (for ELUH1113 only): LC1412W

Drain: LK99

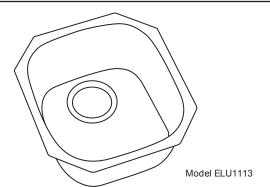
Rinsing Basket: LKWRB1113SS

Utensil Caddy for Rinsing Basket: LKWUCSS

Mounting Clip: LKUCLIP8

## SINK PACKAGE(S)

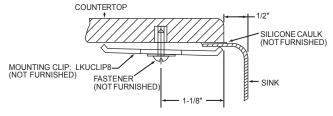
MODEL	SINK	BOTTOM GRID	QTY	DRAIN	QTY
ELU1113DBG	ELU1113	LKWOBG1113SS	1	LK99	1
ELUH1113DBG	ELUH1113	LKWOBG1113SS	1	LK99	1



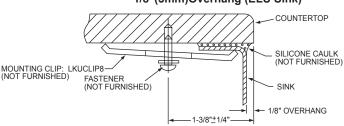


Installation Profile of ELU and ELUH Single Bowl Models
The template provided with each sink provides the only type of installation recommended by Elkay.

### 1/2" (13mm) Reveal (ELUH Sink)



# 1/8"(3mm)Overhang (ELU Sink)



SEE OTHER SIDE FOR PRODUCT DIMENSIONS.

In keeping with our policy of continuing product improvement, Elkay reserves the right to change product specifications without notice. Please visit elkayusa.com for most current version of Elkay product specification sheets.

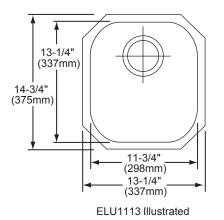
This specification describes an Elkay product with design, quality and functional benefits to the user. When making a comparison of other producers' offerings, be certain these features are not overlooked.

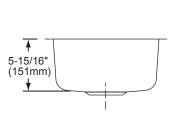


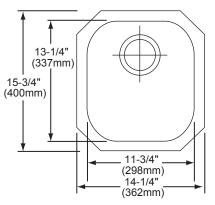
## **SINK DIMENSIONS\***

Model	Overall		Inside Bowl			Cutout in	Minimum Cabinet	
Number	L	W	L	W	D	Countertop	Size	
ELU1113	13 <sup>1</sup> / <sub>4</sub> (337mm)	14 <sup>3</sup> / <sub>4</sub> (375mm)	11 <sup>3</sup> / <sub>4</sub> (298mm)	13 <sup>1</sup> / <sub>4</sub> (337mm)	5 <sup>15</sup> / <sub>16</sub> (151mm)	Template**	18 (457mm)	
ELUH1113	14 <sup>1</sup> / <sub>4</sub> (362mm)	15 <sup>3</sup> / <sub>4</sub> (400mm)	11 <sup>3</sup> / <sub>4</sub> (298mm)	13 <sup>1</sup> / <sub>4</sub> (337mm)	5 <sup>15</sup> / <sub>16</sub> (151mm)		18 (457mm)	

<sup>\*</sup>Length is left to right. Width is front to back.
\*\*Template is packed with every sink.







ELUH1113 Illustrated