

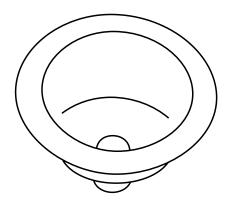
GENERAL

#16 gauge, type 316 stainless steel cup sink. 1-3/16" (30mm) flat rim with crimped edges. Drain is 1-1/2" (38mm) I.P.S. x 2-1/4" (57mm) long type 316 stainless steel nipple with cross bar. (CHECK MODEL SPECIFIED)

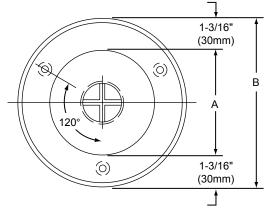
- ☐ CUPR4
- ☐ CUPR5
- ☐ CUPR6

SINK DIMENSIONS*

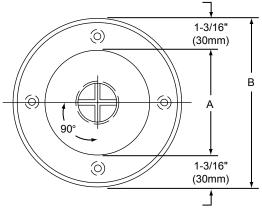
Model Number	A	В	С	D	Cutout in Countertop	Ship Wt. Lbs.
CUPR4	4 (102mm)	6¾ (162mm)	4 (102mm)	2 (51mm)	5¾ (146mm)	3
CUPR5	5 (127mm)	7% (187mm)	4 (102mm)	1¾ (44mm)	6¾ (171mm)	3
CUPR6	6½ (165mm)	87/8 (225mm)	5 (127mm)	31/4 (83mm)	8½ (210mm)	4



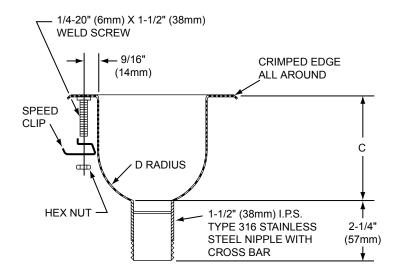
Model CUPR4



MODEL CUPR4 and CUPR5



MODEL CUPR6



In keeping with our policy of continuing product improvement, Elkay reserves the right to change product specifications without notice. Please visit elkay.com for the most current version of Elkay product specification sheets.

This specification describes an Elkay product with design, quality, and functional benefits to the user. When making a comparison of other producers' offerings, be certain these features are not overlooked.