Surgical Scrub Sink, Single Station, Wall Mounted, Knee Operated Water Valve, User Adjustable Water Temperature Valve, With/Without Knee Operated Soap Pump Models EWSF13026KWSC and EWSF13026KWC

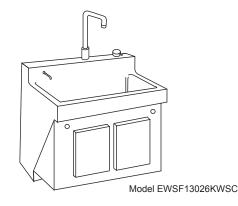
# **SPECIFICATIONS**

### GENERAL

#18 and #16 gauge, type 304 (18/8), stainless steel single station scrub sink with knee operated water valve, user adjustable water temperature valve, spout, coved corners, latched front panel, wall hanger, full length backsplash, full enclosure, with or without knee operated soap dispenser. Exposed surfaces are polished to a satin finish. Underside is sound deadened.

#### FURNISHED COMPLETE WITH:

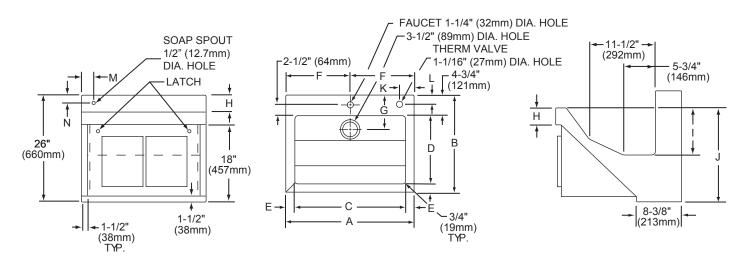
- SUPPLY: Chrome brass construction, 8" reach spout with adjustable swivel spray head and connection hoses for thermostatic valve to water valve and water valve to spout.
- DRAIN: LK18B Stainless steel perforated strainer grid, drain with 1-1/2" (38 mm) O.D. x 4" (102mm) stainless steel tailpiece.
- EWSF13026KWSC Model includes knee activated water and soap pump.
- EWSF13026KWC Model includes knee activated water ONLY.



ELKAY

### DIMENSIONS

Model Number	А	В	С	D	E	F	G	Н	I	J	L	К	М	N
EWSF13026KWC	30	23	26	16-1/4	2	15	8-1/8	4	11	22	2-3/8	7-1/2	-	-
	(762mm)	(584mm)	(260mm)	(413mm)	(51mm)	(381mm)	(206mm)	(102mm)	(279mm)	(559mm)	(60mm)	(190mm)		
EWSF13026KWSC	30	23	26	16-1/4	2	15	8-1/8	4	11	22	2-3/8	7-1/2	4	1
	(762mm)	(584mm)	(260mm)	(413mm)	(51mm)	(381mm)	(206mm)	(102mm)	(279mm)	(559mm)	(60mm)	(190mm)	(101mm)	(25.4mm)



#### NOTE: SEE REVERSE SIDE FOR ROUGH-IN DIMENSIONS

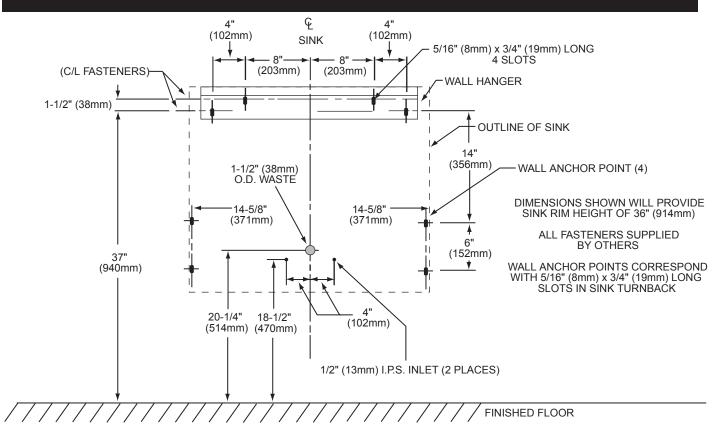
In keeping with our policy of continuing product improvement, Elkay reserves the right to change product specifications without notice. Please visit elkayusa.com for most current version of Elkay product specification sheets. This specification describes an Elkay product with design, quality and functional benefits to the user. When making a comparison of other producers' offerings, be certain these features are not overlooked.

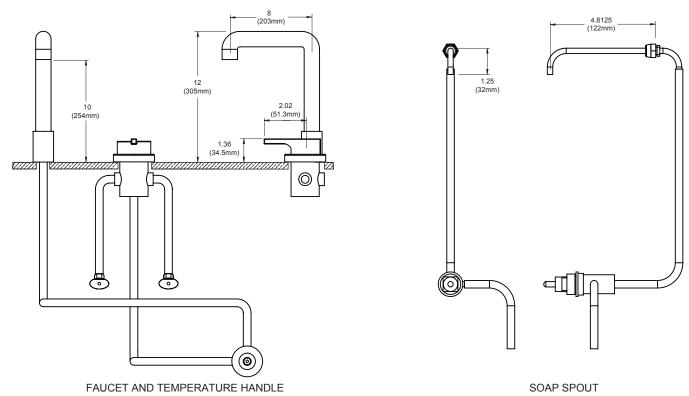
2222 Camden Court Oak Brook, IL 60523

## Surgical Scrub Sink, Single Station, Wall Mounted, Knee Operated Water Valve, User Adjustable Water Temperature Valve, With/Without Knee Operated Soap Pump Models EWSF13026KWSC and EWSF13026KWC



# **ROUGH-IN DIMENSIONS**





Elkay

©2013 Elkay