

Dayton® DXR Series Sink Models DXR2522, DXR3322 and DXR250R

GENERAL

Sink is formed of #18 gauge, 300 series, nickel-bearing stainless steel. Top mount.

DESIGN FEATURES

Bowl Depth: 8-1/8" (206mm) (DXR250R), 8-3/16" (208mm) (DXR2522, DXR3322)

Coved Corners: 3" (76mm) vertical and 2-1/4" (57mm) horizontal radius.

Faucet Deck: Raised 5/64" (2mm) (DXR2522, DXR3322). Finish: Exposed surfaces are polished to a satin finish.

Underside: Fully undercoated.

OTHER

Drain Opening: 3-1/2" (89mm).

Note: Unless otherwise specified, sink is furnished with 4 faucet

holes as shown.

OPTIONAL ACCESSORIES

Bottom Grid: GBG1318SS (DXR250R) (large bowl), GBG1415SS (DXR3322, DXR250) (small bowl), GBG2115SS (DXR2522) Cutting Board: CBR1316 (DXR250R) (large bowl), CB1516

(DXR2522, DXR250R) (small bowl)

Drain: LK35, D1125

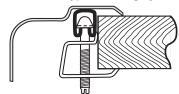
Sink complies with ASME A112.19.3/ CSA B45.4

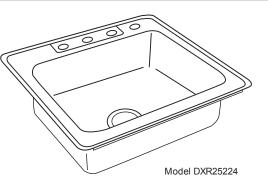


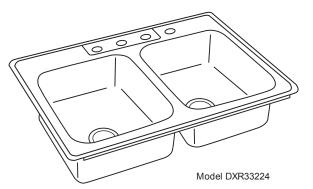
Sinks are listed by IAPMO® as meeting the applicable requirements of the Uniform Plumbing Code®, International Plumbing Code of Canada.

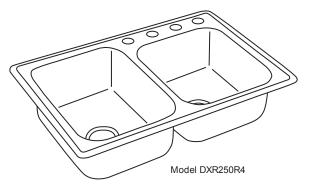












SINK DIMENSIONS (INCHES)*

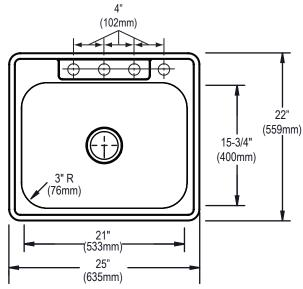
									Cutout in			
									Countertop (1½"			
			Inside Each Bow I						(38mm) Radius		No. of 1½" (38mm)	
	Overall		Left						Corners)		Dia. Faucet Holes 4"	Minimum
Model Number	L	W	ı	L	\	V	[)	L	W	(102mm) Centers	Cabinet Size
DXR2522	25	22	21		15¾		8 ^{3/16}		24%	21%	1, 2, MR2, 3, 4, or 5	30
	(635mm)	(559mm)	(533mm)		(400mm)		(208mm)		(619mm)	(543mm)		(762mm)
DXR3322	33	22	14		15¾		8 ^{3/16}		32%	21%	1, 2, MR2, 3, 4, or 5	36
	(838mm)	(559mm)	(356mm)		(400mm)		(208mm)		(822mm)	(543mm)		(914mm)
								Cutout in				
								Countertop (1½"				
			Inside Each Bow I						(38mm) Radius		No. of 1½" (38mm)	
	Overall		Left			Right			Corners)		Dia. Faucet Holes 4"	Minimum
Model Number	L	W	L	W	D	L	W	D	L	W	(102mm) Centers	Cabinet Size
DXR250R	33	22	13½	18	81/8	14	15¾	81/8	32%	21%	1 2 52 2 05 4	36
	(838mm)	(559mm)	(343mm)	(457mm)	(206mm)	(356mm)	(400mm)	(206mm)	(822mm) (543mm)	1, 2, S2, 3, or 4	(914mm)	

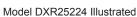
^{*}Length is left to right. Width is front to back.

In keeping with our policy of continuing product improvement, Elkay reserves the right to change product specifications without notice. Please visti elkayusa.com for most current version of Elkay product specification sheets.

This specification describes an Elkay product with design, quality and functional benefits to the user. When making a comparison of other producers' offerings, be certain these features are not overlooked.

DAYTON SPECIFICATIONS





(102mm) (22" (559mm) 15-3/4" (400mm) 14" (356mm) 33" (838mm)

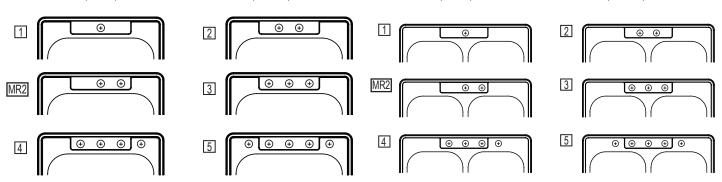
Model DXR33224 Illustrated

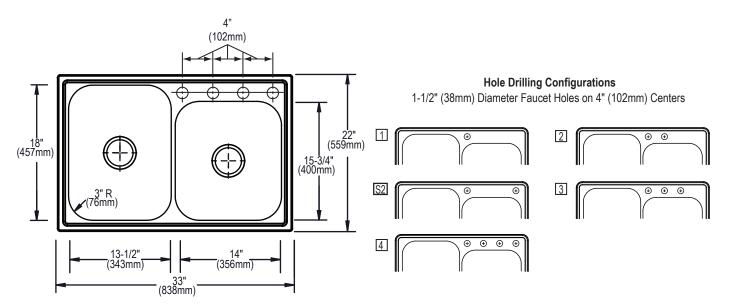
Hole Drilling Configurations

1-1/2" (38mm) Diameter Faucet Holes on 4" (102mm) Centers

Hole Drilling Configurations

1-1/2" (38mm) Diameter Faucet Holes on 4" (102mm) Centers





Model DXR250R4 Illustrated