Image: Sector Se

Dual-Fuel Freestanding Range

E36DF76GPS professional series





Smooth-Glide[®] Oven Racks

Ball bearing oven racks glide with unparalled ease and extend fully for effortless access.



Min-2-Max Burners®

With the widest range of BTU performance in the industry, these best-in-class dual-flame sealed burners offer unrivaled versatility—from a roaring 18,000-BTU boil to a gentle 450-BTU simmer.



CustomConvect^{3™} Convection Technology

Distributes heat evenly throughout the oven by adding a third cooking element plus a variable speed fan.



Extra-Large Oven Capacity

Spacious 6.4 cubic foot interior gives you all the cooking space you need.

36" DUAL-FUEL FREESTANDING RANGE

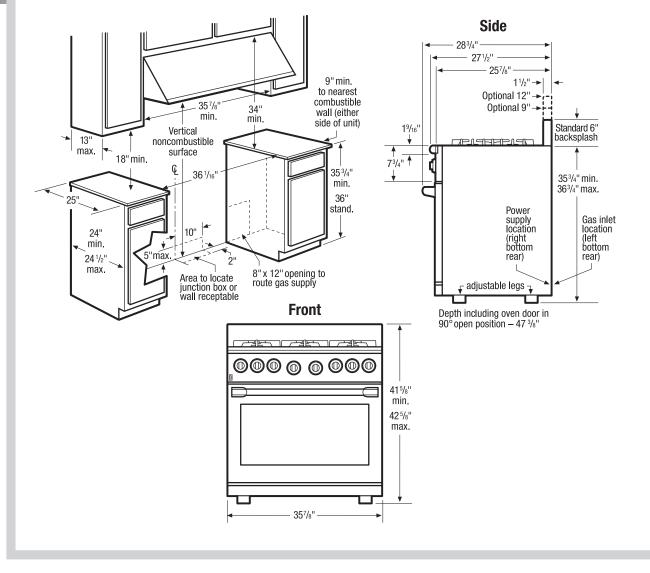
36" DUAL-FUEL FREESTANDING RANG	
CONTROL PANEL FEATURES	
Electronic Oven Control	Yes
Professional-Style Stainless Steel Console	Yes
arge Professional Skirted Knobs with Bezel	8
RANGETOP FEATURES	
Min-2-Max Burners® (BTU)	2 (18,000 – 450)
Sealed Power Burner [™] (BTU)	2 (14,000)
Sealed Precision Burner™ (BTU)	1 (9,500) 1 (5,000)
Continuous Grates	1 (5,000)
Electronic Ignition	Yes
	165
Capacity	6.4 Cu. Ft.
Bake Element (Watts)	3000
Broil Element (Watts)	4000
Convection Element (Watts)	2500
Signature Cobalt Blue Oven Interior	Yes
CustomConvect3 [™] Convection System	Yes
Self-Clean with Door Lock Extra-Wide Oven Window	Yes
	Yes
Halogen Oven Light	2
Eight-Pass Bake & Broil	Yes 3
Conventional Rack Convection Roasting Rack	1
Jonvection Roasting Rack	Yes
	165
ADDITIONAL FEATURES	
Stainless Steel Backsplash	6"
Ull Stainless Steel Side Panels	Yes
Professional Handle	Yes
ully Adjustable, Heavy-Duty Legs	Yes
CCESSORIES	
Broil Pan and Insert	Included
Stainless Steel Cleaner	Included
Griddle	Included
Vok Ring	Included
Simmer Plate	Included
" Stainless Steel Backsplash – PN# 903104-9100	Optional
2" Stainless Steel Backsplash – PN# 903105-9100	Optional
" Stainless Steel Kick Plate – PN# 318352652	Optional
Stainless Steel Island Trim Kit – PN# 903106-9100	Optional
Black Knobs Kit – PN# 903108-9020	Optional
PECIFICATIONS	
Oven Cavity Dimensions –	
Height	18-3/4"
Width	30-1/8"
Depth	19-5/8"
Product Dimensions –	
Height (Including Adjustable Legs)	41-5/8 - 42-5/8"
Width	35-7/8"
Depth (Including Handle) (with 90° Door Open)	28-3/4" 47-3/8"
as Supply Connection Location	Left Bottom Rear
Power Supply Connection Location	Right Bottom Rea
mps@ 240/208 Volts	27/23
Animum Circuit Required (Amps)	30
Connected Load (kW Rating) @ 240/208 Volts	6.5/4.8
P Gas Conversion Kit	Included
Shipping Weight (Approx.)	404 Lbs.

Specifications subject to change.

Dual-Fuel Freestanding Range

Electrolux ICON[®]

E36DF76GPS professional serie



36" Dual-Fuel Freestanding Range Specifications

- Product Weight 352 Lbs.
- Single phase 3- or 4-wire cable, 120/240 or 120/208 Volt, 60 Hertz AC only electrical supply with ground required on separate circuit fused on both sides of line.
- Connected Load (kW Rating) @ 240/208 Volts = 6.5/4.8kW
- Amps @ 240/208 Volts = 27/23 Amps
- Recommended Circuit Breaker 30 Amps
- Always consult local and national electric and gas codes.
- Range ships with 3/4" factory regulator.
- LP Gas conversion kit supplied.
- Overhead cabinetry should not exceed a 13" maximum depth.
- Allow 34" minimum clearance between top of rangetop and bottom of unprotected wood or metal overhead cabinetry.
- Absolute minimum horizontal distance between overhead cabinets installed to either side of appliance must be no less than maximum width of appliance.
- Allow 9" minimum clearance from edge of rangetop to nearest combustible wall on either side of unit.

- Allow 28" minimum clearance when bottom of wood or metal overhead cabinet is protected by not less than 1/8" flame-retardant millboard covered with not less than No.28 MGS sheet steel, 0.015" stainless steel, 0.024" aluminum or 0.020" copper.
- To reduce risk of fire when using overhead cabinetry, install vent hood that projects horizontally a recommended minimum of 5" beyond bottom of cabinets.

Note: For planning purposes only. Refer to Product Installation Guide on the web at electroluxicon.com for detailed instructions.

Optional Accessories

- 9" Stainless Steel Backsplash (PN# 903104-9100).
- 12" Stainless Steel Backsplash (PN# 903105-9100).
- Stainless Steel Island Trim Kit (for use in place of backsplash) (PN# 903106-9100).
- 4" Stainless Steel Kick Plate (PN# 318352652).
- Black Knobs Kit (PN# 903108-9020).

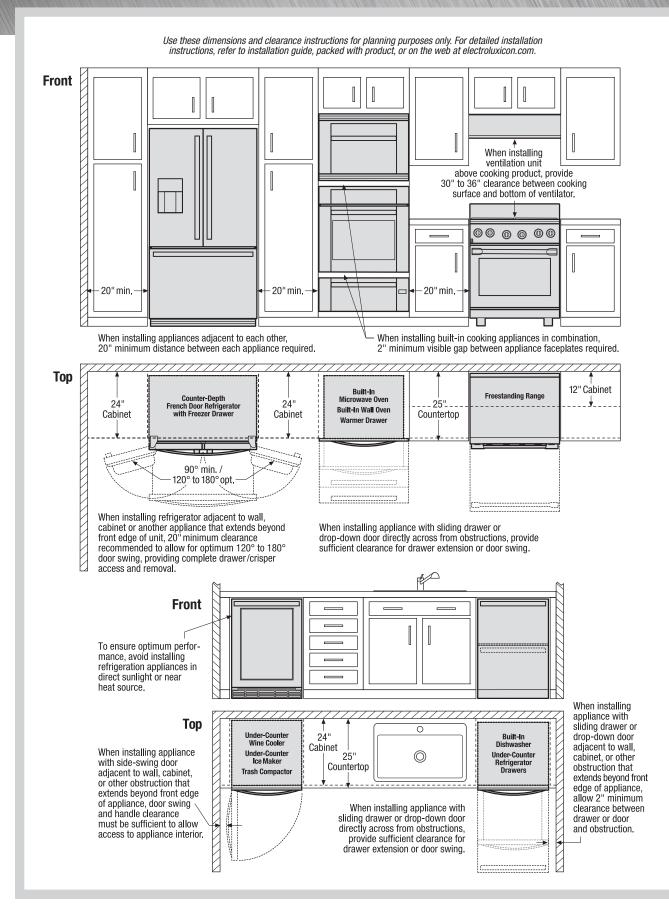


High standards of quality at Electrolux Home Products, Inc. mean we are constantly working to improve our products. We reserve the right to change specifications or discontinue models without notice.

Electrolux Major Appliances, N.A.

USA • 10200 David Taylor Drive • Charlotte, NC 28262 • 1-877-4electrolux (1-877-435-3287) • electroluxicon.com CANADA • 5855 Terry Fox Way • Mississauga, ON L5V 3E4 • 1-800-265-8352 • electroluxicon.ca

Printed in the U.S.A.



Electrolux Major Appliances, N.A.

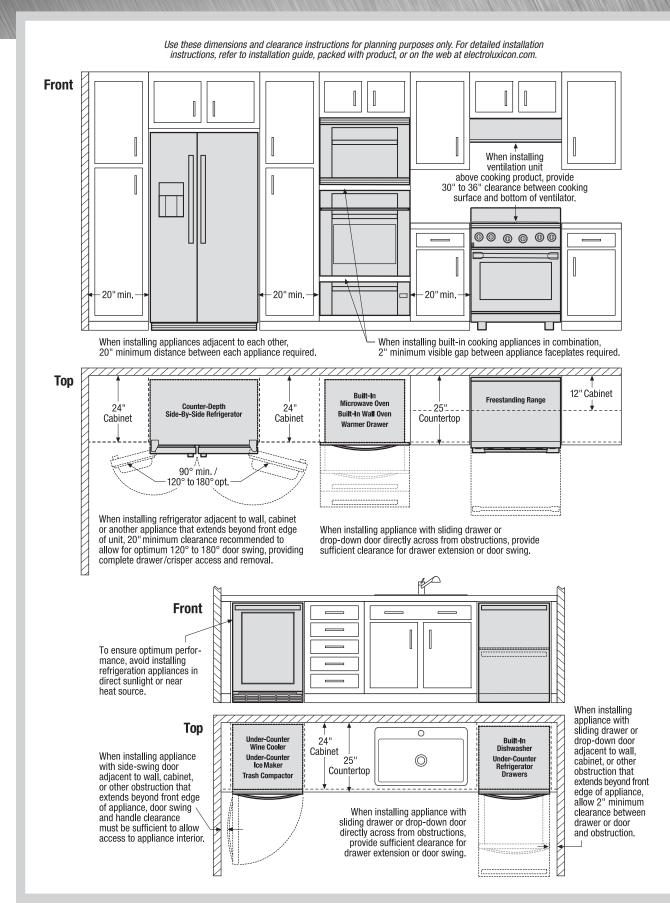
USA • 10200 David Taylor Drive • Charlotte, NC 28262 • 1-877-4electrolux (1-877-435-3287) • electroluxicon.com CANADA • 5855 Terry Fox Way • Mississauga, ON L5V 3E4 • 1-800-265-8352 • electroluxicon.ca

INSTGDLNS FDR EI 10/10

© 2010 Electrolux Home Products. Inc.

High standards of quality at Electrolux Home Products, Inc. mean we are constantly working to improve our products. We reserve the right to change specifications or discontinue models without notice.

Electrolux ICON



Electrolux Major Appliances, N.A.

USA • 10200 David Taylor Drive • Charlotte, NC 28262 • 1-877-4electrolux (1-877-435-3287) • electroluxicon.com CANADA • 5855 Terry Fox Way • Mississauga, ON L5V 3E4 • 1-800-265-8352 • electroluxicon.ca High standards of quality at Electrolux Home Products, Inc. mean we are constantly working to improve our products. We reserve the right to change specifications or discontinue models without notice.

Electrolux ICON