Electrolux ICON®

Full-Gas Freestanding Range

E36GF76JPS professional series





Smooth-Glide[®] Oven Racks

Ball bearing oven racks glide with unparalled ease and extend fully for effortless access.



Min-2-Max Burners®

With the widest range of BTU performance in the industry, these best-in-class dual-flame sealed burners offer unrivaled versatility — from a roaring 18,000-BTU boil to a gentle 450-BTU simmer.



CustomConvect^{3™} Convection Technology

Distributes heat evenly throughout the oven by adding a third cooking element plus a variable speed fan.



Extra-Large Oven Capacity

Spacious 6.4 cubic foot interior gives you all the cooking space you need.

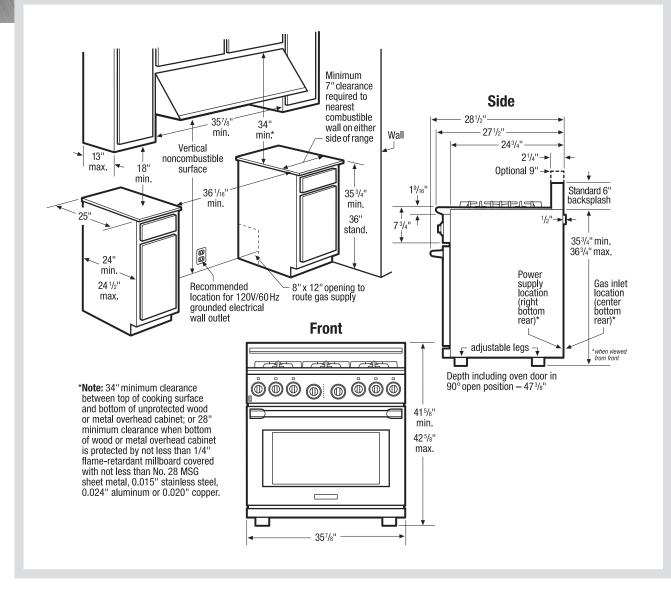
36" FULL-GAS FREESTANDING RANGE

	36" FULL-GAS FREESTANDING RANGE	
CONTROL PANEL FEATURES		
Manual Oven Control	Yes	
Professional-Style Stainless Steel Console	Yes	
Large Professional Skirted Knobs with Bezel	8	
RANGETOP FEATURES		
Min-2-Max Burners® (BTU)	1 (18,000 – 450)	
Sealed Power Burner™ (BTU)	2 (14,000)	
Sealed Precision Burner [™] (BTU)	2 (9,500)	
Sealed Precision Burner [™] (BTU)	1 (5,000)	
Full-Length Grates (front to back)	3	
Electronic Ignition	Yes	
OVEN CAVITY FEATURES		
Capacity	6.4 Cu. Ft.	
Manual-Select Fan Convection Cooking Mode	Yes	
Bake Burner (BTU)	1 (34,000)	
Broil Burner (BTU)	1 (14,000)	
Convection Burner (Watts)	350	
Signature Cobalt Blue Oven Interior	Yes	
Self-Clean with Door Lock	Yes	
Extra-Wide Oven Window	Yes	
Cook Modes -		
Bake	Yes	
Broil	Yes	
Convection Bake	Yes	
Convection Roast	Yes	
Halogen Oven Lights	2	
Smooth-Glide® Oven Racks	2	
Conventional Racks	1	
6" Stainless Steel Backsplash	Yes	
Full Stainless Steel Side Panels	Yes	
Professional Handle	Yes	
Fully Adjustable Leveling Legs	Yes	
ACCESSORIES		
Broiler Pan and Insert	Included	
Stainless Steel Cleaner	Included	
Griddle	Included	
Wok Ring	Included	
Simmer Plate	Included	
9" Stainless Steel Backsplash – PN# 903134-9100	Optional	
4" Stainless Steel Kickplate – PN# 318352652	Optional	
Black Knobs Kit – PN# 903108-9020	Optional	
ADDITIONAL FEATURES		
Sabbath Mode (Star-K [®] Certified)	Yes	
SPECIFICATIONS		
Oven Cavity Dimensions –		
	18-3/4"	
Height	18-3/4" 30-1/8"	
Height Width	30-1/8"	
Height Width Depth		
Height Width Depth Overall Exterior Dimensions –	30-1/8" 19-5/8"	
Height Width Depth Overall Exterior Dimensions – Height (Including Adjustable Legs)	30-1/8" 19-5/8" 41-5/8 - 42-5/8"	
Height Width Depth Overall Exterior Dimensions – Height (Including Adjustable Legs) Width	30-1/8" 19-5/8" 41-5/8 – 42-5/8" 35-7/8" 28-1/2"	
Height Width Depth Overall Exterior Dimensions – Height (Including Adjustable Legs) Width Depth (Including Handle) (with 90° Door Open)	30-1/8" 19-5/8" 41-5/8 - 42-5/8" 35-7/8" 28-1/2" 47-3/8"	
Height Width Depth Overall Exterior Dimensions – Height (Including Adjustable Legs) Width Depth (Including Handle) (with 90° Door Open) Gas Supply Connection Location	30-1/8" 19-5/8" 41-5/8 – 42-5/8" 35-7/8" 28-1/2" 47-3/8" Center Bottom Rear	
Height Width Depth Overall Exterior Dimensions – Height (Including Adjustable Legs) Width Depth (Including Handle) (with 90° Door Open) Gas Supply Connection Location	30-1/8" 19-5/8" 41-5/8 - 42-5/8" 35-7/8" 28-1/2" 47-3/8"	
Height Width Depth Doverall Exterior Dimensions Height (Including Adjustable Legs) Width Depth (Including Handle) (with 90° Door Open) Gas Supply Connection Location Power Supply Connection Location	30-1/8" 19-5/8" 41-5/8 – 42-5/8" 35-7/8" 28-1/2" 47-3/8" Center Bottom Rear	
Height Width Depth Overall Exterior Dimensions – Height (Including Adjustable Legs) Width Depth (Including Handle) (with 90° Door Open) Gas Supply Connection Location Power Supply Connection Location Per Gas Conversion Kit Voltage Rating	30-1/8" 19-5/8" 41-5/8 - 42-5/8" 35-7/8" 28-1/2" 47-3/8" Center Bottom Rear Right Bottom Rear Included	
Height Width Depth Depth Vorrall Exterior Dimensions – Height (Including Adjustable Legs) Width Depth (Including Handle) (with 90° Door Open) Gas Supply Connection Location Power Supply Connection Location P Gas Conversion Kit Voltage Rating Connected Load (kW Rating) @ 120 Volts [‡]	30-1/8" 19-5/8" 41-5/8 – 42-5/8" 35-7/8" 28-1/2" 47-3/8" Center Bottom Rear Right Bottom Rear Included 120V/60Hz/15 or 20A 0.6	
Width Depth Overall Exterior Dimensions – Height (Including Adjustable Legs) Width	30-1/8" 19-5/8" 41-5/8 – 42-5/8" 35-7/8" 28-1/2" 47-3/8" Center Bottom Rear Right Bottom Rear Included 120V/60Hz/15 or 20/	
Height Width Depth Depth Vorrall Exterior Dimensions – Height (Including Adjustable Legs) Width Depth (Including Handle) (with 90° Door Open) Gas Supply Connection Location P Gas Conversion Kit Voltage Rating Connected Load (kW Rating) @ 120 Volts [‡]	30-1/8" 19-5/8" 41-5/8 - 42-5/8" 35-7/8" 28-1/2" 47-3/8" Center Bottom Rear Included 120V/60Hz/15 or 20/ 0.6 404 Lbs. wire service with	

Specifications subject to change.

Full-Gas Freestanding Range

E36GF76JPS professional series



36" Full-Gas Freestanding Range Specifications

- Product Weight 352 Lbs.
- Voltage Rating -120V/60Hz/15 or 20 Amp
- Connected Load (kW Rating) @ 120 Volts = 0.6kW (For use on adequately wired 120V, dedicated circuit having 2-wire service with a separate ground wire. Appliance must be grounded for safe operation.)
- Amps @120 Volts = 7 Amps
- Always consult local and national electric and gas codes.
- Make sure wall coverings around range can withstand heat generated by range.
- Linoleum or any other synthetic floor covering located beneath range, must be capable of withstanding minimum heat of 90°F above room temperature without shrinking, warping or discoloring. Insulating pad or 1/4"-thick plywood required between range and a carpeted floor.
- Do not obstruct flow of combustion air at oven vent nor around base or beneath lower front panel of range. Range requires fresh air for proper burner combustion.
- Range ships with 3/4" factory regulator.
- LP Gas conversion kit supplied.
- Gas supply piping can be routed through side wall of right cabinet. Right side cabinet is ideal location for main shutoff valve.
- Overhead cabinetry should not exceed a 13" maximum depth.

- Absolute minimum horizontal distance between overhead cabinets installed to either side of appliance must be no less than maximum width of appliance.
- Allow 34" minimum clearance between top of rangetop and bottom of unprotected wood or metal overhead cabinetry; 28" minimum clearance when bottom of wood or metal overhead cabinet is protected by not less than 1/4" flame-retardant millboard covered with not less than No. 28 MSG sheet metal, 0.015" stainless steel, 0.024" aluminum or 0.020" copper.
- Allow 7" minimum clearance from edge of rangetop to nearest combustible wall on either side of unit.
- To reduce risk of fire when using overhead cabinetry, install vent hood that projects horizontally a recommended minimum of 5" beyond bottom of cabinets.

Note: For planning purposes only. Refer to Product Installation Guide on the web at electroluxicon.com for detailed instructions.

Optional Accessories

- 9" Stainless Steel Backsplash (PN# 903134-9100).
- 4" Stainless Steel Kick Plate (PN# 318352652).
- Black Knobs Kit (PN# 903108-9020).

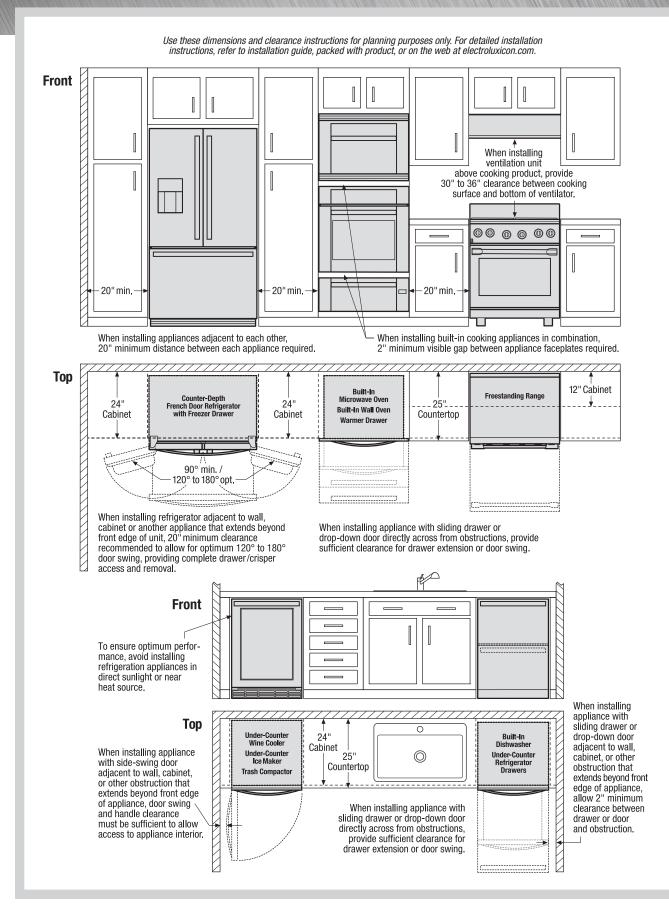


Electrolux Major Appliances, N.A.

USA • 10200 David Taylor Drive • Charlotte, NC 28262 • 1-877-4electrolux (1-877-435-3287) • electroluxicon.com CANADA • 5855 Terry Fox Way • Mississauga, ON L5V 3E4 • 1-800-265-8352 • electroluxicon.ca

constantly working to improve our products. We reserve the right to change specifications or discontinue models without notice.

High standards of quality at Electrolux Home Products, Inc. mean we are



Electrolux Major Appliances, N.A.

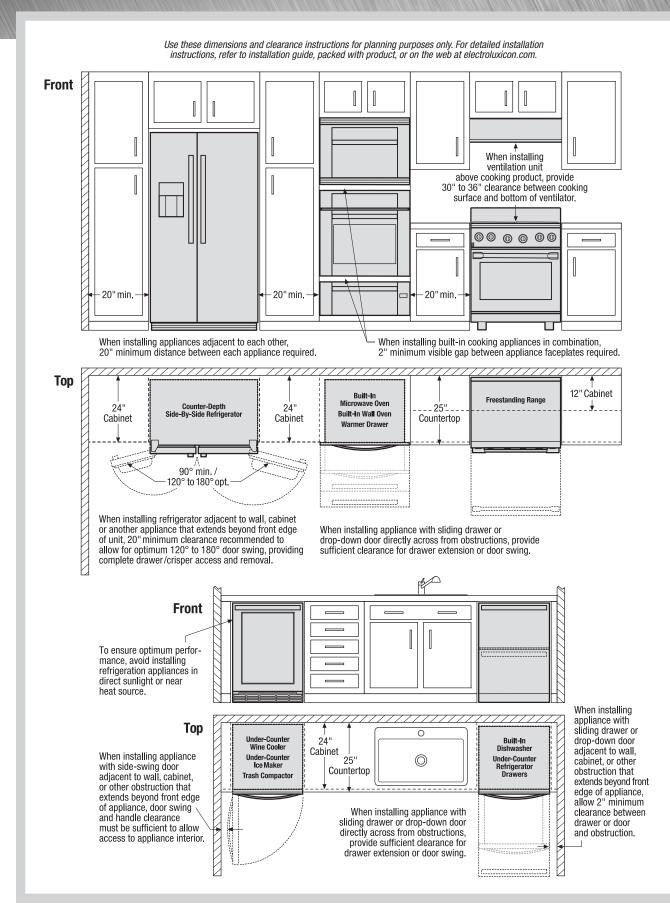
USA • 10200 David Taylor Drive • Charlotte, NC 28262 • 1-877-4electrolux (1-877-435-3287) • electroluxicon.com CANADA • 5855 Terry Fox Way • Mississauga, ON L5V 3E4 • 1-800-265-8352 • electroluxicon.ca

INSTGDLNS FDR EI 10/10

© 2010 Electrolux Home Products. Inc.

High standards of quality at Electrolux Home Products, Inc. mean we are constantly working to improve our products. We reserve the right to change specifications or discontinue models without notice.

Electrolux ICON



Electrolux Major Appliances, N.A.

USA • 10200 David Taylor Drive • Charlotte, NC 28262 • 1-877-4electrolux (1-877-435-3287) • electroluxicon.com CANADA • 5855 Terry Fox Way • Mississauga, ON L5V 3E4 • 1-800-265-8352 • electroluxicon.ca High standards of quality at Electrolux Home Products, Inc. mean we are constantly working to improve our products. We reserve the right to change specifications or discontinue models without notice.

Electrolux ICON