Built-In All Refrigerator

Professional Series



Signature Features



Custom-Fit™ Capacity

More space inside to store whatever you need, including large platters.



Smooth-Glide® Crisper Drawers

Crisper Drawers smoothly glide out and keep even the most delicate fruits and vegetables fresh with adjustable humidity control and minimal temperature variation.



Custom-Design[™] Organization System

The ultimate organization system features Smooth-Glide® drawers with removable/ adjustable dividers and two mini baskets and Perfect Door Storage Bins.



Theatre Lighting

Transition LED lighting gradually illuminates the interior with soft but ample light as you open the door.

E32AR85PQS

PRODUCT DIMENSIONS

 Height
 71-3/8"

 Width
 32"

 Depth
 26-1/2"

MORE EASY-TO-USE FEATURES

PureAdvantage® Air Filter

Keeps clean, filtered air circulated throughout to prevent odor transfer.

Custom-Design™ Glass Shelves

Extra-wide glass shelves provide enough space for large platters and are designed to keep spills contained, making them easy to clean.

Perfect Bins™ Door Storage

Convenient door storage bins tilt-out for easy access and can even be removed for even easier access.

Smooth-Glide® Storage Drawer

Drawer glides out smoothly and fully extends giving you easy access to what's inside.

Alarm System

Notifies you if there's been a power failure, if a door stays open longer than five minutes and if the interior temperature of the refrigerator rises above 56 degrees for more than 60 minutes.

Luxury-Quiet[™] **Design**

Designed for consistently quiet operation.

Louvered Trim Kits

For an integrated look.

Available In:



Stainless

Optional Trim Kits

84" Louvered Trim Kits

(ECP8436SS & ECP8472SS)

Designed as a replacement option for the Sub-Zero® brand 650 Series models and for new-build installation.

72" Collar Trim Kits

(ECP7236SS & ECP7272SS)
Designed as a replacement option for the Sub-Zero® brand 601 Series models and for new-build installation.

79" Louvered/75" Collar Trim Kits¹

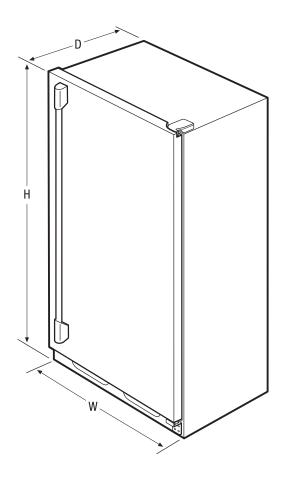
(TRIMKITSS1 & TRIMKITSS2) Designed as a replacement option for Electrolux ICON® brand models E32AR75FPS and E32AF75FPS and for new-build installation.

Kits are designed to fit either 79° or 75° opening height. For 79° cutout opening height, installation requires use of top louvered grille; for 75° cutout opening height, installation requires use of top trim piece and shortening of both side trim pieces.

Sub-Zero® is a registered trademark of Sub-Zero, Inc.



CAPACITIES		
Volume		18.6 Cu. Ft.
Shelf Area		22.4 Sq. Ft.
EXTERIOR		
Professional Door and H	landle Design	Yes
Hidden Door Hinge Cov	ers	Yes
INTERIOR CONVE	NIENCES	
PureAdvantage® Air Filte		Yes
Air Filter Indicator		Yes
Electronic Control Lock		Yes
Custom-Design™ Glass Shelves		3 Adjustable
Smooth-Glide® Full-Extension Deli Drawer/Cool Zone™		1
Smooth-Glide® Full-Extension Crispers/Fresh Zone™		1
3-Position Adjustable Crisper Dividers		2
Removable Crisper Trays		2
Full-Width 1-Gallon Storage with Tall Bottle Retainer		1
Clear 2-Liter Adjustable	Door Bins	3
Perfect Bins™ Door Storage		2
Dairy Door		Clear
Theatre LED Lighting		Yes
Custom-Set™ Digital Ten	nperature Control System	Yes
Temp Alarm System/Door Ajar Alarm/Power Failure Alarm		Yes
Door Closer		Yes
Luxury-Quiet™ Design		Yes
ADDITIONAL FEAT	TURES	
Sabbath Mode (Star-K®	Certified)	Yes
ACCESSORIES		
84" Louvered Trim Kits:	Single - PN# ECP8436SS	Optional
72" Collar Trim Kits:	Double - PN# ECP8472SS Single - PN# ECP7236SS	Optional
72 Collar IIIII Kits.	Double – PN# ECP723655	Optional Optional
79" Louvered/75" Collar		
	Single – PN# TRIMKITSS1 Double – PN# TRIMKITSS2	Optional
	Double - FIN# TRIIVINI 1992	Optional
SPECIFICATIONS	on Location	Dight Datter Day
Power Supply Connection Location Voltage Rating		Right Bottom Rear 115V/60 Hz
Connected Load (kW Rating) @ 115 Volts‡		0.55
Minimum Circuit Required (Amps)		250 Lbs.
Shipping Weight (Approximately 18 Approximately 18 Approx	k.) 79" or 75" opening height. For 79" cutout oper e of top louvered grille; for 75" cutout opening trim piece and shortening of both side trim pie	ning height,
‡An electrical supply with groun	nded three-prong receptacle is required. The p	oower
NOTE: Abusin sensult less on	d national electric and plumbing codes. Refer a astallation instructions on the web at electrolux	to Product



Height (Cabinet)	70-5/8"
(Including Door)	71-3/8"
Width	32"
Depth (Including Door)	26-1/2"
(With 90° Door Open)	57-1/4"





70 5/g"

32"

Power cord

(riaht

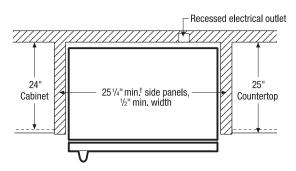
bottom rear)

24 1/4

29" to handle

extension

location



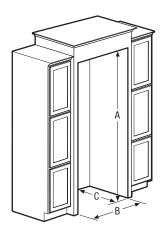
Optional Trim Kits

Optional Trim Kits available for built-in installation with All Refrigerator and/or All Freezer – requiring different cutout dimensions.

Designed as built-in replacement option for any model(s) having pre-existing opening(s) with same cutout dimensions as stated for specific Trim Kit or for new-build installation.

For Trim Kit specifications and drawings, refer to model-specific Trim Kit Installation pages on web for required cutout dimensions and installation planning information.

For detailed Trim Kit installation, refer to instructions packed with kit or on web.



84" Louvered Trim Kits

Single (PN# ECP8436SS) Double (PN# ECP8472SS)

72" Collar Trim Kits

Single (PN# ECP7236SS) Double (PN# ECP7272SS)

79" Louvered/75" Collar Trim Kits

Single (PN# TRIMKITSS1) Double (PN# TRIMKITSS2)

All-Refrigerator Cutout Dimensions

Built-In Installation (without optional Trim Kit)

Single Unit (A) 72" (B) 33" (C) $25\frac{1}{4}$ " min.†

Double Unit (Side-by-Side) (A) 72" (B) 66" (C) $25\frac{1}{4}"$ min. †

†Minimum depth from face of cabinet side panels and requires recessed electrical outlet

32" Built-In All Refrigerator Specifications

- Product Weight 240 Lbs.
- An electrical supply with grounded three-prong receptacle is required. The power supply circuit must be installed in accordance with current edition of National Electrical Code (NFPA 70) and local codes & ordinances.
- Voltage Rating 115V/60 Hz
- Connected Load (kW Rating) @115 Volts = 0.55 kW
- Amps @ 115 Volts = 5 Amps
- Always consult local and national electric codes.
- Minimum 25-1/4" depth requires recessed electrical outlet.
- To allow for ease of installation, tape excess power cord to back of unit.
- When installing refrigerator adjacent to wall, cabinet or other appliance that
 extends beyond front edge of unit, 20" minimum clearance recommended
 to allow for optimum 140° door swing, providing complete drawer/crisper
 access and removal. (Absolute 4" minimum clearance will ONLY allow
 for 90° door swing which will provide limited drawer/crisper access with
 restricted removal.)
- Refrigerator must be placed on level surface of hard material, same height as flooring. Surface must support approximately 800 lbs. when fully loaded. Unit equipped with 4-point leveling.

"Built-In Look" Specifications

 Minimum opening of 72"H x 33"W x 25-1/4"D required for single-unit "Built-In Look" installation; 66"W required for double-unit installation. (72"H to be measured from finished floor to underside of soffit or overhead cabinet.)

Optional Trim Kit Specifications

Allow at

least 571/4" with door in

90° open position

261/2

713/81

For planning information, refer to model-specific Trim Kit Installation pages on web.

- Optional Trim Kits available for built-in installation with All Refrigerator and/or All Freezer — requiring different cutout dimensions.
- Designed as built-in replacement option for any model(s) having pre-existing opening(s) with same cutout dimensions as stated for specific Trim Kit or for new-build installation.
- Remove all wall/floor molding prior to built-in installation.
- For detailed Trim Kit installation, refer to instructions packed with kit or on web.

Note: For planning purposes only. Refer to Product Installation Guide on the web at electroluxicon.com for detailed instructions.

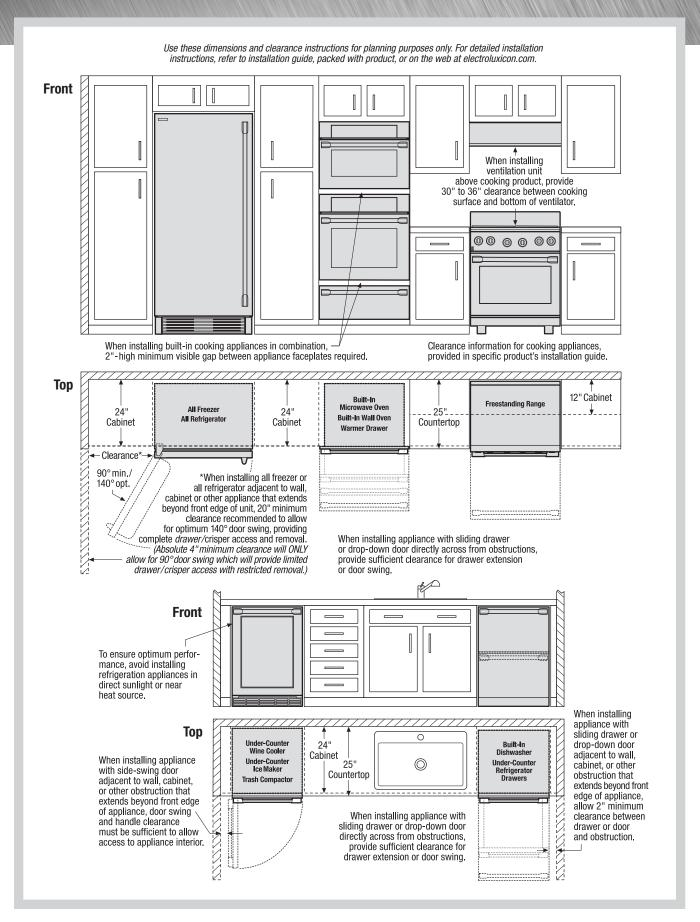
Optional Accessories

- 84" Louvered Trim Kits:
- Single (PN# ECP8436SS), Double (PN# ECP8472SS).
- 72" Collar Trim Kits:
- Single (PN# ECP7236SS), Double (PN# ECP7272SS)
- *79" Louvered/ 75" Collar Trim Kits: Single – (PN# TRIMKITSS1), Double – (PN# TRIMKITSS2).



Electrolux Major Appliances, N.A.





Electrolux Major Appliances, N.A.