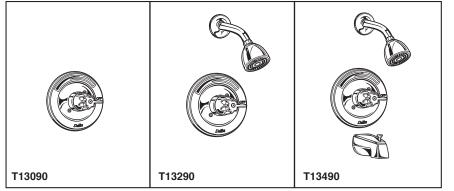
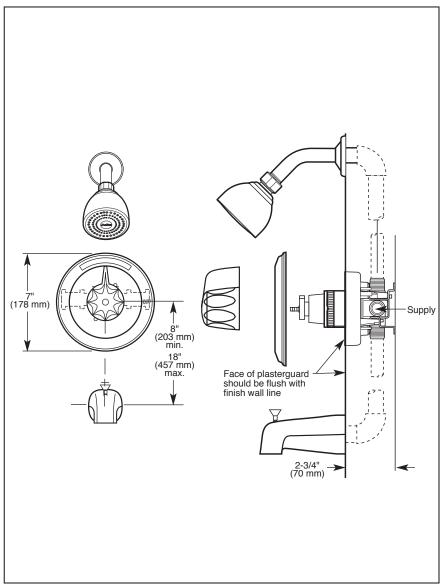
# Tub and Shower Faucet Trim





## Submitted Model No.: \_\_\_\_\_

Specific Features:\_



- Valve Only (T13090)
- Shower Only (T13290)
- Tub/Shower (T13490)

#### **STANDARD SPECIFICATIONS:**

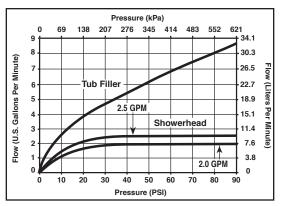
- Monitor<sup>®</sup> 13 Series pressure balanced bath mixing valve.
- Maintains a balanced pressure of hot and cold water even when a valve is turned on or off elsewhere in the system.
- For use with MultiChoice® Universal rough valve body. (R10000 Series)
- Back-to-back installation capability.
- Temperature only controlled with metal lever handle.
- Field adjustable to limit handle rotation into hot water zone.
- 120° maximum handle rotation.
- All parts replaceable from the front of the valve.
  Push Clean™ Showerhead/1 Spray Pattern
- Push Clean<sup>™</sup> Showerhead/1 Spray Pattern (T13290, T13490)
- **Note**: Product will be marked with flow rate of specific showerhead.

### WARRANTY

- Lifetime limited warranty on parts (other than electronic parts and batteries) and inishes; or, for commercial users, for 5 years from the date of purchase.
- 5 year limited warranty on electronic parts (other than batteries); or for commercial users, for 1 year from the date of purchase. No warranty is provided on batteries.

#### **COMPLIES WITH:**

- ASME A112.18.1 / CSA B125.1
- ASSE 1016



Delta reserves the right (1) to make changes in specifications and materials, and (2) to change or discontinue models, both without notice or obligation. Dimensions are for reference only. See current full-line price book or www.deltafaucet.com for finish options and product availability.