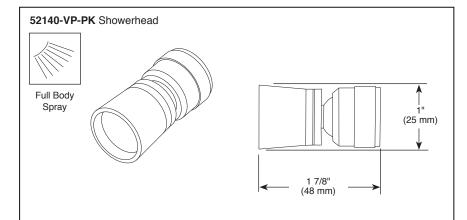
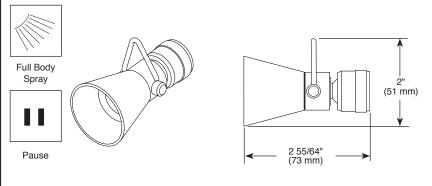
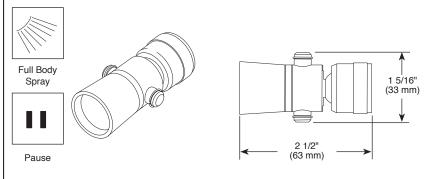
Submitted Model No.:\_\_\_\_\_\_\_Specific Features:\_\_\_\_\_\_



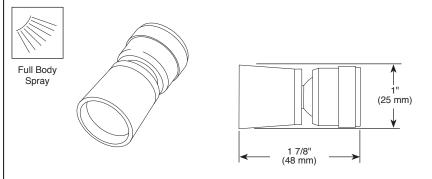
## 52650-PK Showerhead



### 52652-PK Showerhead



### 52654-PK Showerhead



Delta reserves the right (1) to make changes in specifications and materials, and (2) to change or discontinue models, both without notice or obligation. Dimensions are for reference only. See current full-line price book or www.deltafaucet.com for finish options and product availability.

**O**DELTA

# CLASSIC METAL SHOWERHEADS

■ All Metal Construction

### **STANDARD SPECIFICATIONS**

- Maximum 2.5 GPM at 80 PSI, 9.5L/min @ 552 kPa
- One to two spray showerhead
- 1 5/8" diameter spray face: 52650
- 1" diameter spray face: 52140, 52652, 52654
- Vandal resistant: 52140

#### WARRANTY

- Lifetime limited warranty on parts (other than electronic parts and batteries) and finishes: or, for commercial users, for 5 years from date of purchase.
- 5 year limited warranty on electronic parts (other than batteries); or, for commercial users, for 1 year from the date of purchase. No warranty is provided on batteries.

## **COMPLIES WITH:**

• ASME A112.18.1 / CSA B125.1

