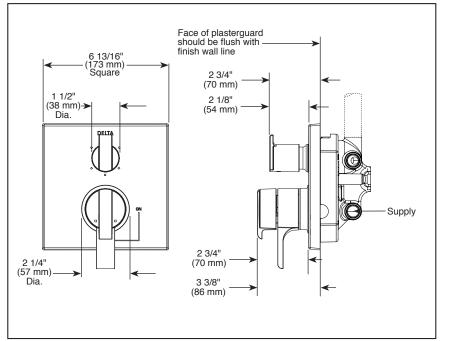


Submitted Model No.:_

Specific Features:



▲ Designate Proper Finish Suffix



Delta reserves the right (1) to make changes in specifications and materials, and (2) to change or discontinue models, both without notice or obligation. Dimensions are for reference only. See current full-line price book or www.deltafaucet.com for finish options and product availability.

DSP-B-T27867 Rev. C



INTEGRATED SHOWER

DIVERTER TRIM

- Angular Modern Valve Trim with Three Function Diverter (T27867)
- Angular Modern Valve Trim with Six Function Diverter (T27967)
- Three Lever Handles

FEATURES:

- Monitor[®] 17 Series pressure balanced dual function bath mixing valve trim
- Three or six function diverter

STANDARD SPECIFICATIONS:

- Main control utilizes dual-function pressure balanced cartridge
 Maintains a balanced pressure of hot and cold water even
- when a valve is turned on or off elsewhere in the system For use with MultiChoice[®] Universal rough valve body (R22000 Series)
- Top handle controls diverter functions
- Bottom handle controls on/off and adjusts volume; dial controls temperature
- Field adjustable to limit handle rotation into hot water zone
- Bottom handle 90° Maximum rotation
- Red/Blue indicator markings
- Three function diverter for 2 individual positions, 1 shared position
- For two individual functions, no shared functions, order additional RP71717
- Six function diverter for 3 individual positions, 3 shared positions
- For three individual functions, no shared functions, order additional RP71718
- Cartridges included
- Standard installation allows up to 11/8" finished wall thickness
 - Thick wall installation kit (RP90543^A) can be ordered to allow for up to 2 1/8" finished wall thickness
 - Not recommended for tub spout applications

WARRANTY

- Lifetime limited warranty on parts (other than electronic parts and batteries) and finishes: or, for commercial users, for 5 years from date of purchase.
- 5 year limited warranty on electronic parts (other than batteries); or, for commercial users, for 1 year from the date of purchase. No warranty is provided on batteries.

COMPLIES WITH:

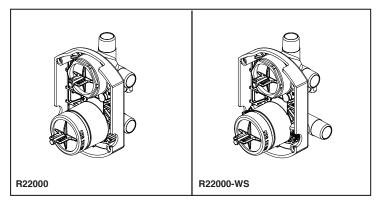
ASME A112.18.1 / CSA B125.1
 Indicates compliance to
 ICC/ANSI A117.1

Maximum Flow Rate Guide								
Rough	Cartridge	Outlet	40 psi	60 psi	80 psi			
R22000	17S	Shower	4.7 gpm	5.8 gpm	6.7 gpm			
R22000-WS	17S	Shower	4.4 gpm	5.4 gpm	6.3 gpm			

Based on 6 Setting Diverter

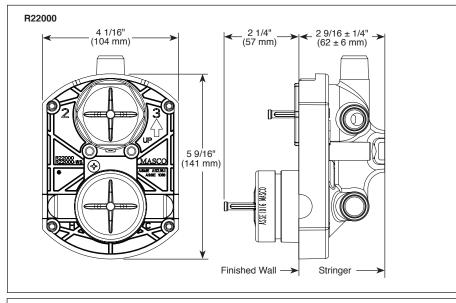


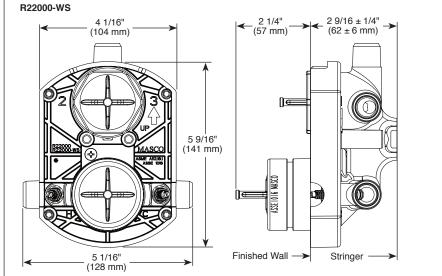
55 E 111th Street, Indianapolis, Indiana 46280 350 South Edgeware Road, St. Thomas, ON N5P 4L1 © 2016 Masco Corporation of Indiana



Submitted Model No.:_

Specific Features:





Delta reserves the right (1) to make changes in specifications and materials, and (2) to change or discontinue models, both without notice or obligation. Dimensions are for reference only. See current full-line price book or www.deltafaucet.com for finish options and product availability.



R22000 (Shower Only)
 R22000-WS (Shower Only with Stops)

STANDARD SPECIFICATIONS:

- Forged brass body
 - Back-to-Back installation capabilities
- Three port diverter.
- Can be tested with air (200 PSI) or water
- (300 PSI) without valve using supplied test cap
 Accepts Delta (3) three or (6) six function diverter cartridges plus all MultiChoice[®] cartridges.
- Plug provided for 3 setting diverter installation.
- Cartridges ship with trim
- Non-shared diverter cartridges also available (RP71717 and RP71718)
- 1/2" outlets and connections
- Universal type fitting and is 1/2" NPT male thread with 1/2" C.W.T. female sweat
- Sweat onto 1/2" C.W.T. or accepts 1/2" iron pipe, PEX or CPVC adapters
- Standard installation accommodates finished wall thickness up to 1 1/8"
- Thick wall installation kits can be ordered to allow for up to 2 1/8" finish wall thickness (order by valve type).
- 14 Series Monitor[®] with Diverter Trim Extension Kit available (RP90542▲)
- 17 Series Monitor[®] with Diverter Trim Extension Kit available (RP90543▲)
- TempAssure[®] Thermostatic with Diverter Extension Kit available (RP90544▲)
- Not recommended for tub spout applications Note: No tub outlet

Note: Should use proper fitting with each type (copper tubing, iron pipe, and pex fitting)

WARRANTY

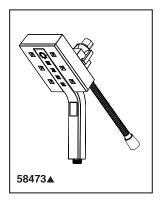
- Lifetime limited warranty on parts (other than electronic parts and batteries) and finishes: or, for commercial users, for 5 years from date of purchase.
- 5 year limited warranty on electronic parts (other than batteries); or, for commercial users, for 1 year from the date of purchase. No warranty is provided on batteries.

COMPLIES WITH:

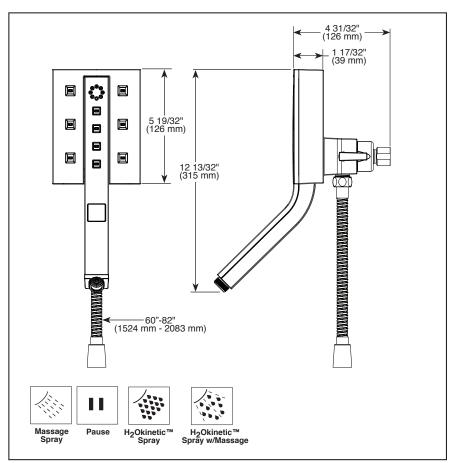
ASME A112.18.1 / CSA B125.1

Maximum Flow Rate Guide								
Rough	Cartridge	Outlet	40 psi	60 psi	80 psi			
R22000	13/14S	Shower	4.1 gpm	5.0 gpm	5.8 gpm			
	17S	Shower	4.7 gpm	5.8 gpm	6.7 gpm			
	17T	Shower	5.9 gpm	7.2 gpm	8.3 gpm			
R22000-WS	13/14S	Shower	3.9 gpm	4.8 gpm	5.6 gpm			
	17S	Shower	4.4 gpm	5.4 gpm	6.3 gpm			
	17T	Shower	5.3 gpm	6.5 gpm	7.4 gpm			
Based on 6 Setting Diverter								

FAUCET COMPANY 55 E. 111th Street, Indianapolis, Indiana 46280 350 South Edgeware Road, St. Thomas, ON N5P 4L1 © 2016 Masco Corporation of Indiana



Submitted Model No.: Specific Features:



▲ Designate proper finish suffix



see what Delta can do

IN2ITION[®]

- 2-In-1 Shower
- 4 Spray Settings
- Push Button Selection
- Certified Dual Check Valves

FEATURES:

- H₂Okinetic[™] Technology Shower
- MagnaTite[®] Docking

STANDARD SPECIFICATIONS:

- Maximum 1.75 gpm at 80 psi, 6.6 L/min @ 550 kPa
- Integrated handshower docks securely into showerhead when not in use
- 3-way diverter for extra spray options
- Fixed showerhead and handshower all in one
- Change spray modes with push button
- 60"-82" (1524 mm 2083 mm) stretchable metal hose
- 4 spray settings not a positive shut-off

WARRANTY

- Lifetime limited warranty on parts (other than electronic parts and batteries) and finishes: or, for commercial users, for 5 years from date of purchase.
- 5 year limited warranty on electronic parts (other than batteries); or, for commercial users, for 1 year from the date of purchase. No warranty is provided on batteries.

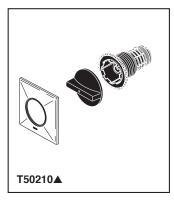


COMPLIES WITH:

- ASME A112.18.1 / CSA B125.1
 EPA WaterSense[®]

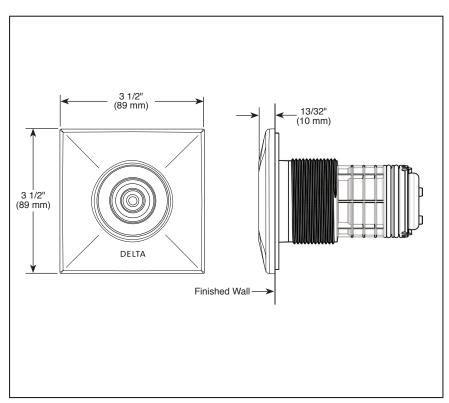
Delta reserves the right (1) to make changes in specifications and materials, and (2) to change or discontinue models, both without notice or obligation. Dimensions are for reference only. See current full-line price book or www.deltafaucet.com for finish options and product availability.

55 E. 111th Street, Indianapolis, IN 46280 350 South Edgeware Road, St. Thomas, ON N5P 4L1 © 2017 Delta Faucet Company



Submitted Model No.:___

Specific Features:



▲ Designate proper finish suffix

DELTA HYDRACHOICETM SQUARE BODY SPRAY TRIM

STANDARD SPECIFICATIONS

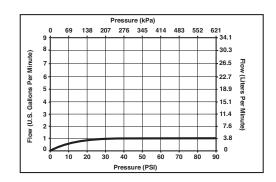
- Flush mount installation.
- Must also order rough (R50200) and spray heads (SH5000▲, SH5002▲, SH5003▲, or SH5005▲) separately.
- 1.0 gpm @ 80 PSI, 3.8 L/min @ 550 kPa.

WARRANTY

- Lifetime limited warranty on parts (other than electronic parts and batteries) and finishes: or, for commercial users, for 5 years from date of purchase.
- 5 year limited warranty on electronic parts (other than batteries); or, for commercial users, for 1 year from the date of purchase. No warranty is provided on batteries.

COMPLIES WITH:

ASME A112.18.1 / CSA B125.1

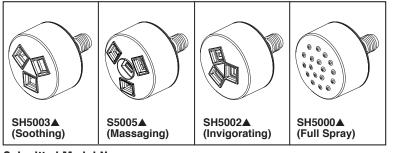


55 E. 111th Street, Indianapolis, Indiana 46280 350 South Edgeware Road, St. Thomas, ON N5P 4L1

© 2014 Masco Corporation of Indiana

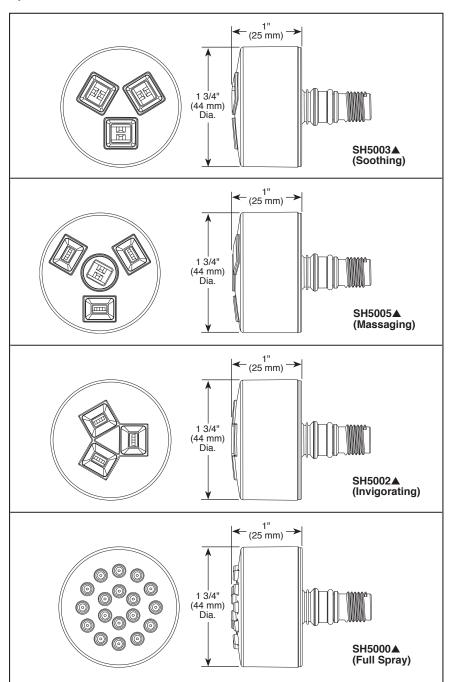
Delta reserves the right (1) to make changes in specifications and materials, and (2) to change or discontinue models, both without notice or obligation. Dimensions are for reference only. See current full-line price book or www.deltafaucet.com for finish options and product availability.

DSP-B-T50210 Rev. B



Submitted Model No.:

Specific Features:



▲ Designate proper finish suffix

Delta reserves the right (1) to make changes in specifications and materials, and (2) to change or discontinue models, both without notice or obligation. Dimensions are for reference only. See current full-line price book or www.deltafaucet.com for finish options and product availability.

OELTA HYDRACHOICE™ SPRAY HEADS

STANDARD SPECIFICATIONS

- Must order rough (R50200) and trim (T50010 \blacktriangle or T50210 \bigstar) separately.
- Spray head automatically extends 1 11/32" out of the wall when water is turned on.
- Spray heads are interchangeable by user.
- Spray heads adjust up to 50° in any direction once extended.
- HydraChoice[™] soothing, massaging, and invigorating spray heads feature H₂Okinetic[®] Technology.
- HydraChoice™ full spray head features Touch-Clean[®] spray holes.

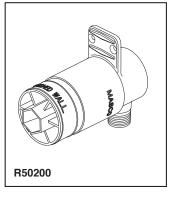
WARRANTY

- Lifetime limited warranty on parts (other than electronic parts and batteries) and finishes: or, for commercial users, for 5 years from date of purchase.
- 5 year limited warranty on electronic parts (other than batteries); or, for commercial users, for 1 year from the date of purchase. No warranty is provided on batteries.

COMPLIES WITH: • ASME A112.18.1 / CSA B125.1

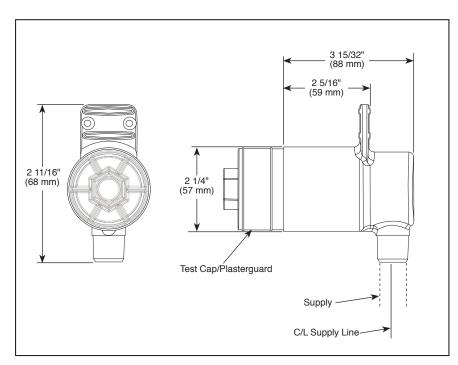


55 E. 111th Street, Indianapolis, Indiana 46280 350 South Edgeware Road, St. Thomas, ON N5P 4L1 © 2014 Masco Corporation of Indiana



Submitted Model No.:_

Specific Features:



▲ Designate proper finish suffix



HYDRACHOICE™ ROUGH VALVE BODY

R50200 (Case Qty. 3)
 1/2" Rough-In

STANDARD SPECIFICATIONS

- 2 9/16" thru hole in wall.
- Forged brass body.
- Includes test cap and plasterguard.
- Can be tested with air (200 psi) or water (300 psi) using supplied test cap.
- Accomodates up to 3" wall thickness.
- Must also order trim (T50010▲ or T50210▲) and spray heads (SH5000▲, SH5002▲, SH5003▲, or SH5005▲) separately.

WARRANTY

- Lifetime limited warranty on parts (other than electronic parts and batteries) and finishes: or, for commercial users, for 5 years from date of purchase.
- 5 year limited warranty on electronic parts (other than batteries); or, for commercial users, for 1 year from the date of purchase. No warranty is provided on batteries.

COMPLIES WITH: • ASME A112.18.1 / CSA B125.1

DE LTA.

55 E. 111th Street, Indianapolis, Indiana 46280 350 South Edgeware Road, St. Thomas, ON N5P 4L1 © 2015 Masco Corporation of Indiana

Delta reserves the right (1) to make changes in specifications and materials, and (2) to change or discontinue models, both without notice or obligation. Dimensions are for reference only. See current full-line price book or www.deltafaucet.com for finish options and product availability.