


TECK[®]



Specification: (example)

- CAST BRASS single pantry faucet
- Polished chrome plated spout and trim
- TUF-TECK institutional structure
- Metal hold-down package
- ADA compliant color indexed vandal resistant, 70mm (23/4") metal lever blade handle
- and ... with ... (add spout required)
 - with ... (add outlet required)
 - with ... (add handle required)





See Page 9.C.1 for Optional Rigid/Swivel Spouts. These spouts can ONLY be added to SPOUT Option No. 6.
See Page 9.C.2 for Optional Swing Spouts. These spouts can ONLY be added to SPOUT Option No. 3.

(3) This outlet can ONLY be added to SPOUT No. 6.

Flowrates are at 60 PSI Refer to www.specselectonline.com for individual models. Note: Use this page front and back as a product submittal sheet.

Delta reserves the right (1) to make changes in specifications and materials, and (2) to change or discontinue models, both without notice or obligation. Dimensions are for reference only. See current full-line price book or www.specselectonline.com for finish options and product availability.

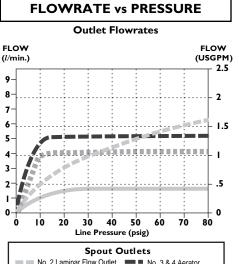
Page 4.C.<u>5</u>



Approvals:

- CSA certified •
- Complies to ASME A112.18.1
- Lever Blade Handle No. 3 ADA Compliant and meets Handicapped Accessibility Standard ASME A117.1 of less than 5 lbs. operating force.

(Contact Delta Representative for State and/or Local Approvals.)



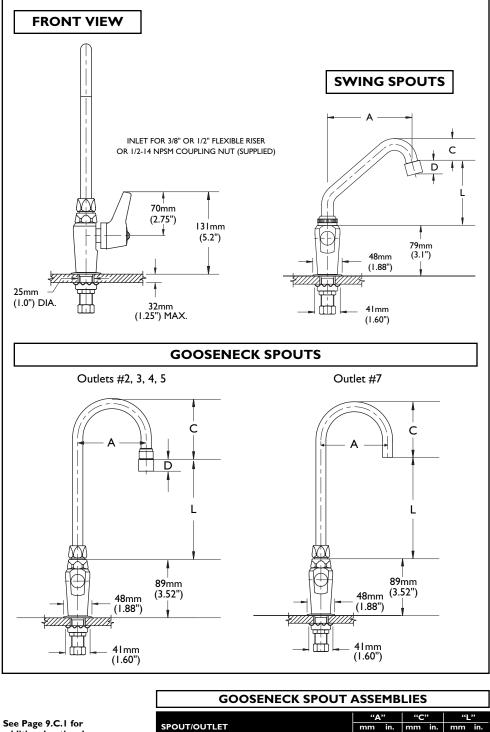
| Spout Outlets | | |
|---------------------------|--------------------|--|
| No. 2 Laminar Flow Outlet | No. 3 & 4 Aerator | |
| No. 5 Low Flow Outlet | No. 7 Flow Control | |
| | | |

| OUTLET | "D" | | |
|--------|-----|------|--|
| NO. | mm | in. | |
| 2 | 18 | 0.69 | |
| 3 | 18 | 0.69 | |
| 4 | 17 | 0.67 | |
| 5 | 18 | 0.69 | |

INLETS - 1/2" MIP/Coupling Nuts

TECK®

Single Pantry Faucet



additional optional spouts.

See Page 9.C.2 for

additional optional

spouts.

6" Tubular Spout (S3)

SWING SPOUT ASSEMBLIES

114

114 4.5

165 6.5 15 0.6 102 4

140

Note: Use this page front and back as a product submittal sheet.

in.

5.5 38 1.5 107

mm in

4.5 104 4.1 170 6.7

3.8 178

7.0

in.

4.2

97

Refer to www.specselectonline.com for individual models.

Note: Measurements may vary ± 6mm (0.25")

DSP-27T

Delta reserves the right (1) to make changes in specifications and materials, and (2) to change or discontinue models, both without notice or obligation. Dimensions are for reference only. See current full-line price book or www.specselectonline.com for finish options and product availability.

Gooseneck-Standard (R2) for outlets #2, 3, 4, 5

Gooseneck-Standard (R2) for outlet #7

SPOUT TYPE

6" Wallform Spout (SI)

Ňo

I.

3