Widespread Lavatory Faucets 6"-12" Centers





Specification: (example)

- Two handle widespread lavatory faucet
- 152 to 305mm (6" to 12") adjustable centers
- Polished chrome plated finish trim
- **CAST BRASS** bodies
- 4 1/2" CAST BRASS spout or 3/8" IPS BRASS PIPE Rigid/Swivel Gooseneck Spout
- Metal hold-down package
- Color indexed metal handles with vandal resistant screws
- **CER-TECK**® 1/4 turn ceramic structures

with ... (add product variation required)

with ... (add outlet required) with ... (add handle required)

with ... (add suffix **-LS** if required – See Back Page) with ... (add suffix **-TI** if required – See Back Page)



DESCRIPTION		PRODUCT NO.				
Widespread Lavatory Faucet	23C					



PRODUCT VARIATION		OUTLET	П	HANDLE
	<u>_</u>	· · · · · · · · · · · · · · · · · · ·	, 	✓
o		0		o
1		1		1
2		Vandal Resistant 1.5 gpm (5.7 L/min.) Laminar w/Agion® Antimicrobial		2 102mm (4") Hooded Blade Handles (4)
Cast Spout Less Pop-up (No Pop-up Hole)		Vandal Resistant 1.5 gpm (5.7 L/min.) Flow Control Aerator		3 76mm (3") Hooded Lever Handles (4)
4		Standard 1.5 gpm (5.7 L/min.) Flow Control Aerator		4 Blade Handles, Sanitary Hoods (4)
5		Vandal Resistant 0.5 gpm (1.9 L/min.) Flow Control Non-Aerating Spray Outlet		5 152mm (6") Wrist Handles, Sanitary Hoods
6 Heavy Duty Rigid/Swivel Inline (R2) Gooseneck Spout Less Pop-up (1) (3)		6		6
7		Smooth End, Laminar Flow Control in Base of Gooseneck Spout 1.0 gpm (3.8 L/min.) (2)		7
8		8		8
9		9		9

(1) Available Optional Rigid/Swivel Spouts. These spouts can ONLY be added to BASIC PRODUCT Option No. 6. Flow Rate (2) This outlet can ONLY be added to BASIC PRODUCT Option No. 6. (3) 120° Limited Swing Spout available. Add Suffix -LS. (4) H & C Temperature Indicator available. Add suffix -TI. Flow Rates are at 60 PSI. Note: Use this page front and back as a product submittal sheet.



Approvals:

- CSA certified
- Complies to ASME A112.18.1/CSA B125.1
- Handles No. 2, 3, 4, and 5 Indicates compliance to ICC/ANSI A117.1
- Outlet options 2, 3, 4 and 7 are EPA WaterSense listed
- Verified compliant with 0.25% weighted average Pb content regulations

(Contact Delta Representative for State and/or Local Approvals.)

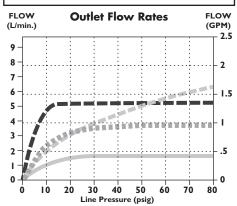
HANDLE TEMPERATURE INDICATORS

Add suffix "-TI" to Product Number for handle temperature indicators "H" (red), "C" (blue).

Availaible on handle options 2, 3 or 4 only.



FLOW RATE vs PRESSURE



Spout Outlets						
No. 3 & 4 Aerator	No. 2 Laminar Flow Outlet					
No. 5 Low Flow Outlet	■ ■ No. 7 Flow Control					

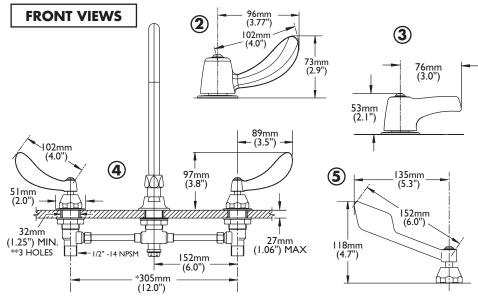
OUTLET	GOOSENECK SPOUT "D"		CAST SPOUT "D"			
NO.	mm	in.	mm	in.		
2	18	0.69	11	0.45		
3	18	0.69	11	0.45		
4	17	0.67	11	0.45		
5	18	0.69	11	0.45		

LIMITED SWING GOOSENECK

□ Add suffix "- LS" to Product Number for 120° Limited Swing – Available on #6 Product Variation ONLY

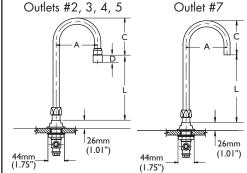
TECK® COMMERCIAL

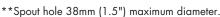
Widespread Lavatory Faucets 6"-12" Centers



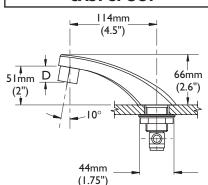
* CAN BE CUT IN FIELD TO 152mm (6.0") MINIMUM INLET FOR 3/8" OR 1/2" FLEXIBLE RISER OR 1/2-14 NPSM COUPLING NUT (NOT SUPPLIED)

GOOSENECK SPOUT #6





CAST SPOUT



FOR OPTIONAL RIGID/SWIVEL & LIMITED SWING SPOUTS

See DSP-R/S for detailed specification

GOOSENECK SPOUT ASSEMBLIES

		Α"	"C"		"L"	
SPOUT/OUTLET	mm	in.	mm	in.	mm	in.
Gooseneck-Standard (R2) for outlets #2, 3, 4, 5	114	4.5	104	4.1	170	6.7
Gooseneck-Standard (R2) for outlet #7	114	4.5	97	3.8	178	7.0

Note: Measurements may vary ± 6mm (0.25")

Refer to www.specselect.com for individual models.

Note: Use this page front and back as a product submittal sheet.