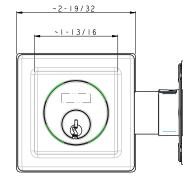
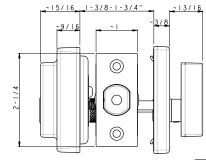
SQ DEADBOLT CONTEMPORARY COLLECTION

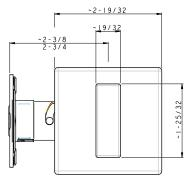




DIMENSIONS









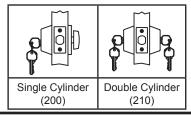
STANDARD SPECIFICATIONS

Door Prep	Cross bore: 2-1/8" Edge bore: 1" Latch face: 1" x 2-1/4"	Latches	2-3/8" & 2-3/4" adjustable (9094) Faceplate: 1" x 2-1/4" round corner Bolt: Brass with hardened steel rod. Full 1" throw
Backset	Fits 2-3/8" and 2-3/4"	Strikes	1-3/4" x 2-1/4" Rd & Sq Corner (9113 & 9117) Includes Reinforcement Strike
Door Thickness	1-3/8" ~ 1-3/4" door standard , 2-1/4" Ext. Kit Available	Wood Screws	Combination screws that suit both wood or metal door mounting. Includes 3" Security Screws
Cylinder	KW1 5-Pin standard (Solid Brass), SC4 6-pin Optional Deadbolts packed KA4	Door Handing	Not Required

PRICING

Model	Function	WT/LB	CTN QTY		US15 Satin Nickel	US26 Polished Chrome	US12P Tuscany Bronze
200-LTS	Single Cylinder	20 Lbs	12 Pcs	Item No.	355001	355006	355007
				List Price			
	Turn Button		Fach	Item No.	372200	372201	372202
0	Only		Each	List Price			

FUNCTIONS



Effective 10/1/2012

