

# **SPECIFICATIONS**

## OPULENCE™ TRIM ONLY SINGLE HANDLE PRESSURE BALANCE TUB & SHOWER FAUCET

#### Model

D502257T (Tub & Shower trim) D502857T (Shower only trim)

### Description

- Surge 5F Showerhead D460023,
  2.5GPM (9.5LPM) maximum flow rate @ 80 psi
- 12" brass curved showerarm
- · Solid brass handle
- Diverter on valve (Tub & Shower only)
- For D502257T, use with valve: D113000BT
- For D502857T, use with valve: D112000BT (w/ stops) or D115000BT (w/o stops) or D112500BT (w/ stops) or D115500BT (w/o stops)

#### **Standards**



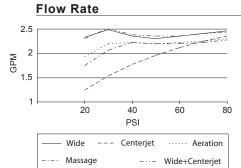
- UPC/cUPC
- Energy Policy Act of 1992

MEETS ASME A112.18.1M/ A112.18.1

• ASME A112.18.1M/ A112.18.1



 ADA Accessibility Guidelines for Buildings and Facilities -4.27.4 Controls and Mechanisms



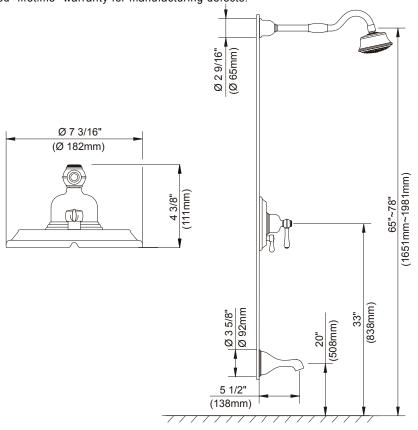


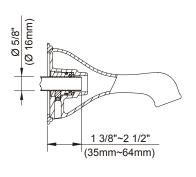
### **Finishes Available**

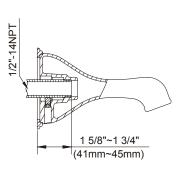
- Chrome
- Other: Refer to Price List for additional finish

# Warranty

Danze products are covered by a manufacturer's limited "lifetime" warranty for manufacturing defects.







Subi	mittal	Inform	ation:
Subi	IIIIIIai	IIIIOIIII	auon.

Contractor: \_

Job Name: \_\_\_\_\_

\_\_\_ c

Location: \_\_\_\_\_