

# **SPECIFICATIONS**

# ANTIOCH™ TRIM ONLY SINGLE HANDLE PRESSURE BALANCE TUB & SHOWER FAUCET

### Model

D503022T (Tub & Shower trim) D513522T (Shower only trim)

# Description

- Mono Round 1F Showerhead D460051,
  1.5GPM (5.7LPM) maximum flow rate @ 80 psi
- 6" brass showerarm
- Solid brass handle
- Diverter on spout
- Use with valve: D112000BT (w/ stops) or D115000BT (w/o stops) or D112500BT (w/ stops) or D115500BT (w/o stops)

## **Standards**



- UPC/cUPC
- Energy Policy Act of 1992

MEETS ASME A112.18.1M/ A112.18.1 • ASME A112.18.1M/ A112.18.1



 ADA Accessibility Guidelines for Buildings and Facilities -4.27.4 Controls and Mechanisms

# Flow Rate 2.5 2 1.5 1 0.5 1 PSI 20 40 60 80 PSI



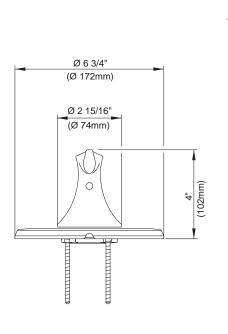


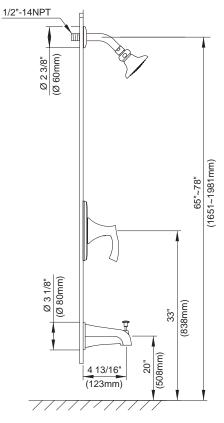
# **Finishes Available**

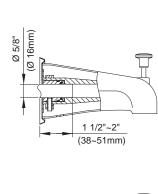
- Chrome
- Other: Refer to Price List for additional finish

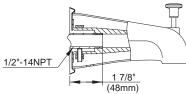
# Warranty

Danze products are covered by a manufacturer's limited "lifetime" warranty for manufacturing defects.









| Suk | mitta | Info  | rmation:  |
|-----|-------|-------|-----------|
| Sur | лина  | HIIIO | mination. |

Contractor: \_

Job Name: \_\_\_\_\_

Location: \_\_\_\_\_