

SPECIFICATIONS

CORSAIR™ SINGLE HANDLE PRESSURE BALANCE TUB & SHOWER FAUCET

Model

D510046

Description

- · Single handle with massage showerhead
- All brass shower arm
- Combination 1/2" copper sweat/IPS 4-port hook up
- Diverter on valve (Tub & Shower Only)

Standards



- UPC/cUPC
- Energy policy act of 1992

MEETS ASME A112.18.1 • ASME A112.18.1



• CSA B125

MEETS ASSE 1016 • ASSE 1016

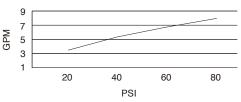


 ADA Accessibility Guidelines for Buildings and Facilities -4.27.4 Controls and Mechanisms

Warranty

Danze products are covered by a manufacturer's limited "lifetime" warranty for manufacturing defects.

Flow Rate



Trim Kits:

(for use w/pressure balance valves)
D510046T (Tub/Shower trim)
D500546T (Shower only trim)
D500446T (Valve escutcheon trim w/diverter)
D510446T(Valve escutcheon trim w/o diverter)

Special Packaging

- This product also available with valve packaged separate from trim.
- Tub & Shower and Valve Only Escutcheon w/Diverter Trim Kit - use w/valve: D113000BT (w/diverter & stops)
- Shower Only & Valve Only Escutcheon w/o Diverter Trim Kit - use w/valve: D112000BT (w/stops) or D115000BT (w/o stops)
- Pressure Balance Valves are combination 1/2" copper sweat, 1/2" NPT threaded connectors for all ports.



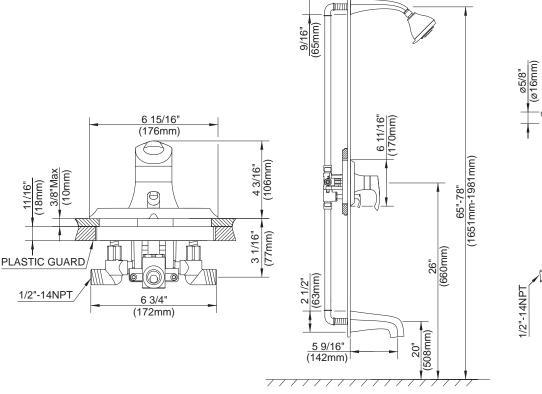
Finishes Available

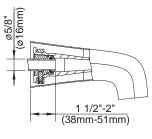
- Chrome
- Other:Refer to Price List for additional finish

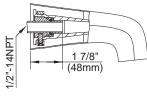
With Diverter & Stops: D510046 (Tub/Shower)

With Stops:

D500546 (Shower only)







Subr	nittal	Inform	ation:
Subi	IIIIIIai	IIIIOIIII	auon.

Contractor: _

Job Name: _____

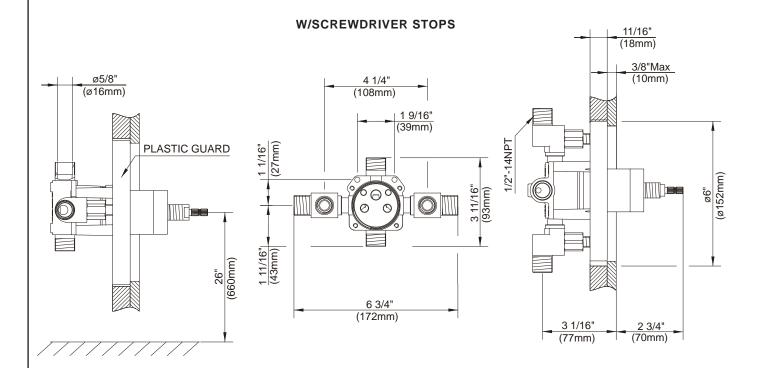
Location: ___ Contact #:___



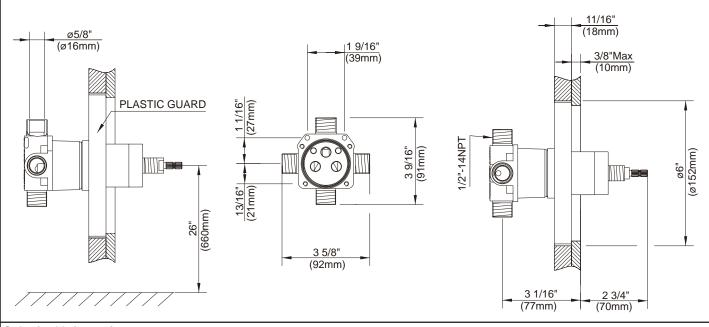
SPECIFICATIONS

CORSAIR™ SINGLE HANDLE PRESSURE BALANCE TUB & SHOWER FAUCET

Critical Dimensions: Rough-in valve D112000BT (w/stops) & D115000BT (w/o stops)



W/O STOPS



Submittal Information:

 Job Name:
 Location:

 Contractor:
 Contact #: