

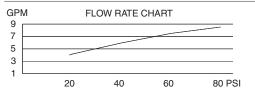
# **SPECIFICATIONS**

# SINGLE HANDLE PRESSURE BALANCE TUB & SHOWER FAUCET

## Description

- Single handle
- 4" bell style showerhead
- 1/2" slip spout fits 1/2" copper or 1/2" IPS stub-out
- Diverter on spout
- · Back to back installation capabilities

### Flow & Valving



## Standards

- ASME A112.18.1
- CSA B125
- ASSE 1016
- Energy policy act of 1992
- Listed IAPMO/UPC
- ADA Accessibility Guidelines for Buildings and Facilities - 4.27.4 Controls and Mechanisms &

## Warranty

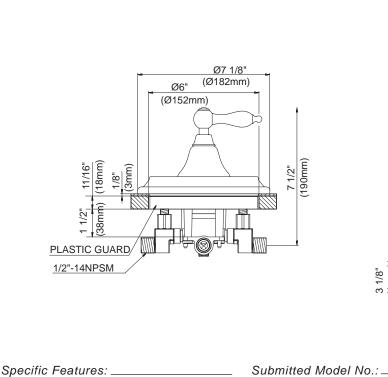
Danze faucets are covered by a manufacturer's limited "lifetime" warranty for manufacturing defects.



FAIRMONT<sup>TM</sup>

With Diverter & Stops: D510040 (Tub/Shower)

With Stops: D500540 (Shower only)



### (understanding) (under

### Available Colors & Finish

- Chrome
- Brushed Nickel (BN)
- Distressed Nickel (DN)
- Oil Rub Bronze (RB)

### Trim Kits :

(for use w/pressure balance valves) D510040T (Tub/Shower trim) D500540T (Shower only trim) D500640T (Tub trim w/valve escutcheon)

### **Special Packaging**

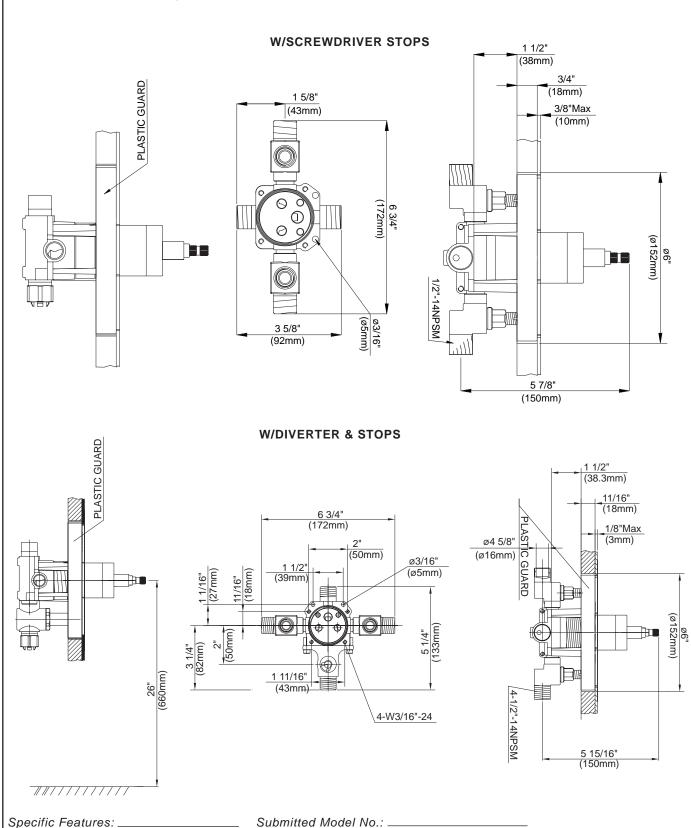
- This product also available with valve packaged separate from trim.
- Use with single handle pressure balance valves:
- D112000BT (w/stops)
- D115000BT (w/o stops)
- Valves are combination 1/2" copper sweat, 1/2" NPT threaded connectors for all ports.



# SPECIFICATIONS

## SINGLE HANDLE PRESSURE BALANCE TUB & SHOWER VALVES

Critical Dimensions : Rough-in valve D112000BT (w/stops) & D113000BT (w/diverter & stops)



Danze, Inc., 2500 Internationale Parkway, Woodridge, IL 60517, USA