

# **SPECIFICATIONS**

# REEF™ TWO HANDLE CENTERSET LAVATORY FAUCET

### Model

D301033

# **Description**

- · Ceramic disc valves
- 4 3/4" high spout, 3 1/2" spout length, laminar flow
- 50/50 touch down drain assembly
- 3 hole mount
- 1.5gpm (5.7L/min) maximum flow rate @60 psi

### **Standards**



NSF/ANSI 372

• NSF/ANSI 372



• ASME A112.18.1M/A112.18.1



 ADA Accessibility Guidelines for Buildings and Facilities -309.4 Operation for Operable Parts

# Flow Rate 2.2 1.75 1.5 0.5 20 40 60 PSI



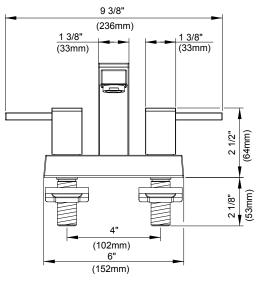


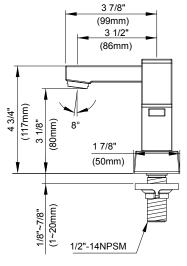
## **Finishes Available**

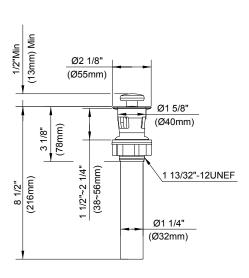
- Chrome
- Other: Refer to Price List for additional finish

# Warranty

Danze products are covered by a manufacturer's limited "lifetime" warranty for manufacturing defects.







Submittal Information
-----------------------

Job Name: \_\_\_\_\_\_\_
Contractor: \_\_\_\_\_\_

Location: \_\_\_\_\_