

# **SPECIFICATIONS**

Available Colors & Finish

Brushed Nickel (BN)

• Oil Rub Bronze (RB)

Chrome

## SINGLE HANDLE PRESSURE BALANCE TUB & SHOWER FAUCET

### **Description**

- Single handle with 4" Traditional style showerhead
- 1/2" slip spout fits 1/2" copper or 1/2" IPS stub-out
- Diverter on spout
- · Back to back installation capabilities

#### Flow & Valving

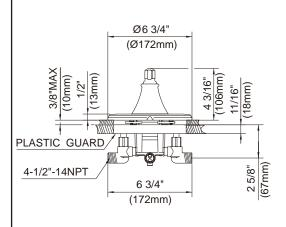
See Chart

#### **Standards**

- ASME A112.18.1
- CSA B125
- ASSE1016
- Listed IAPMO/UPC
- Energy policy act of 1992
- ADA Accessibility Guidelines for Buildings and Facilities - 4.27.4 Controls and Mechanisms 🔥

### Warranty

Danze faucets are covered by a manufacturer's limited "lifetime" warranty for manufacturing defects.





D510025 (Shown) AERIAL™

#### With Diverter & Stops: D510025 (Tub/Shower)

With Stops: D510525 (Shower only)



بغ

**Special Packaging** · This product also available with valve

D510025T (Tub/Shower trim)

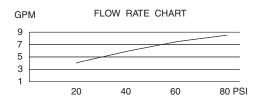
D510525T (Shower only trim) D510425T (Valve escutcheon trim)

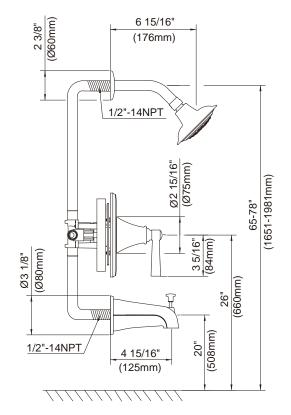
packaged separate from trim. Use with single handle pressure balance valves: D112000BT (w/stops)

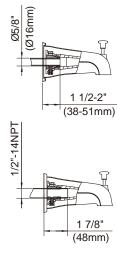
Trim Kits: (for use w/pressure balance valves)

D115000BT (w/o stops)

 Valves are combination 1/2" copper sweat, 1/2" NPT threaded connectors for all ports.







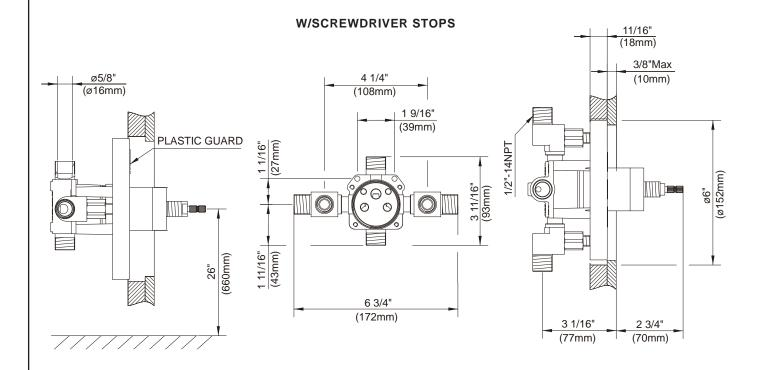
Specific Features: \_ Submitted Model No.: \_



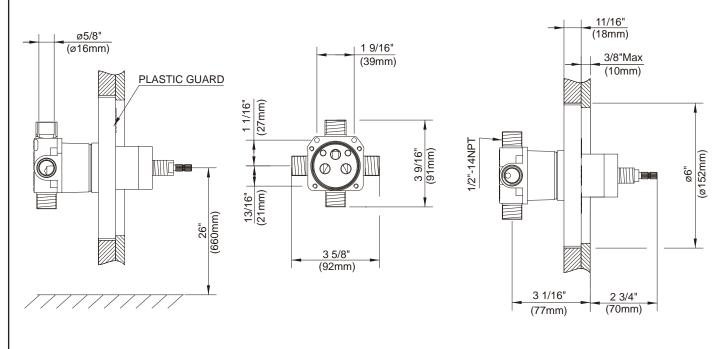
# **SPECIFICATIONS**

## SINGLE HANDLE PRESSURE BALANCE TUB & SHOWER VALVES

Critical Dimensions: Rough-in valve D112000BT (w/stops) & D113000BT (w/diverter & stops)



#### W/O STOPS



Specific Features: \_\_\_\_\_ Submitted Model No.: \_\_\_\_\_

SD510025/08-08.01