# D510021



# D510021

## SPECIFICATIONS

### ANTIOCH™ SINGLE HANDLE PRESSURE BALANCE TUB & SHOWER FAUCET

**Flow Rate** 

#### Model

D510021

#### Description

- Single handle with massage showerhead
- All brass 6" shower arm
- Combination 1/2" copper sweat/IPS 4-port hook up
- Diverter on spout

#### Standards



• UPC/cUPC • Energy policy act of 1992

• ASME A112.18.1



**S**R

• CSA B125

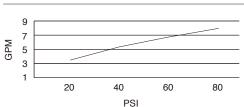




 ADA Accessibility Guidelines for Buildings and Facilities -4.27.4 Controls and Mechanisms

### Warranty

Danze products are covered by a manufacturer's limited "lifetime" warranty for manufacturing defects.



Trim Kits:

(for use w/pressure balance valves) D510021T (Tub/Shower trim) D500521T (Shower only trim) D500421T (Valve only escutcheon trim)

#### **Special Packaging**

- This product also available with valve packaged separate from trim.
- Tub & Shower, Shower Only & Valve Only Escutcheon Trim Kit - use w/valve: D112000BT (w/diverter & stops) or D115000BT (w/o stops)
- Pressure Balance Valves are combination 1/2" copper sweat, 1/2" NPT threaded connectors for all ports.

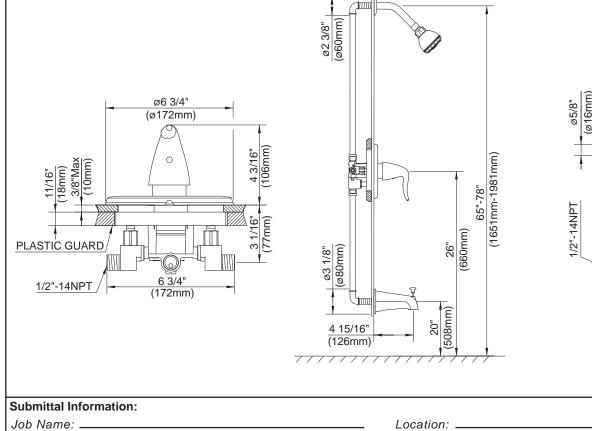


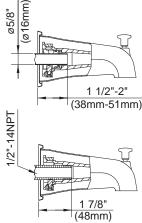
### **Finishes Available**

- Chrome
- Other:Refer to Price List for additional finish

With Diverter & Stops: D510021 (Tub/Shower)

With Stops: D500521 (Shower only)





Submittal Information:	
Job Name:	Location:
Contractor:	Contact #:

Danze, Inc., 2500 Internationale Parkway, Woodridge, IL 60517, USA danze.com

# D510021

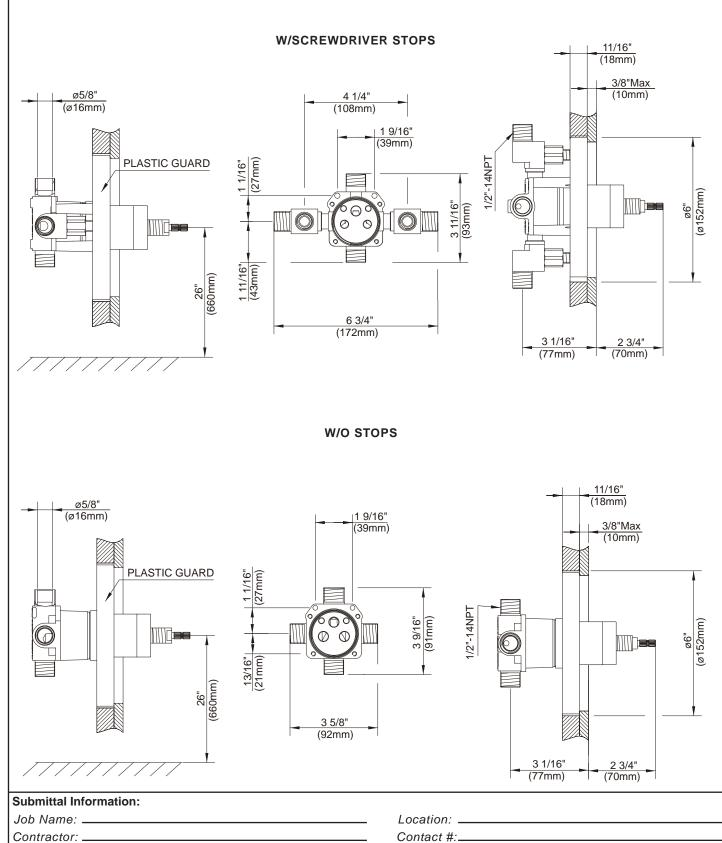


# D510021

## **SPECIFICATIONS**

ANTIOCH™ SINGLE HANDLE PRESSURE BALANCE TUB & SHOWER FAUCET

Critical Dimensions : Rough-in valve D112000BT (w/stops) & D115000BT (w/o stops)



Danze, Inc., 2500 Internationale Parkway, Woodridge, IL 60517, USA danze.com