

SPECIFICATIONS

REEF™ SINGLE HANDLE LAVATORY FAUCET

Model

D225533

Description

- · Ceramic disc valve
- 5 1/4" high spout, laminar flow
- 50/50 touch-down drain assembly
- · Single hole mount
- Flow rate: 1.5 gpm @ 60 psi

Standards



- NSF 61-9
- Energy Policy Act of 1992



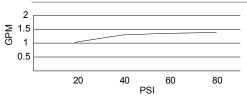
- ASME A112.18.1M/A112.18.1
- NSF/ANSI 372



· ADA Accessibility Guidelines for Buildings and Facilities -

4.27.4 Controls and Mechanisms

Flow Rate





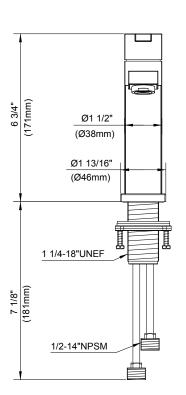


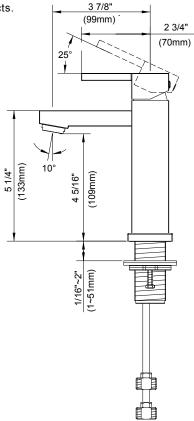
Finishes Available

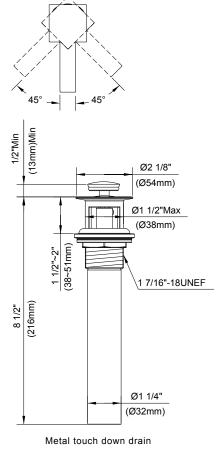
- · Chrome
- · Other: Refer to Price List for additional finish

Warranty

Danze products are covered by a manufacturer's limited "lifetime" warranty for manufacturing defects.







Submittal lı	nformation
--------------	------------

Job Name: _ Contractor: _

Location: -Contact #:_