

















Watch for this icon as your quick guide to coordinating Baldwin lock hardware throughout your home. Your favorite Baldwin styles are now available in Mortise for entrance needs, Tubular for entrance/interiors, AND Multi-Point for patio doors!

PROFILE CYLINDERS

RECOMMENDED FINISHES	ORIGINAL FINISHES
040	003, 030, 031, 033, 034, 060, 040, 050, 038
112	412, 102, 190, 402, 112
264	055, 056, 150, 151, 260, 264, 452

AMERICAN CYLINDERS

RECOMMENDED FINISHES	ORIGINAL FINISHES
040	003, 030, 031, 033, 034, 038, 040, 050, 060, 102, 112, 190, 402, 412,
264	055, 056, 150, 151, 260, 264, 452

- > Fits 92 and 105 mm cylinder to lever C.T.C.
- > Estate Collection finish options to suit any home.
- > Profile or American Cylinder.
- > Available as complete sets, minus lever sets, or choose your own lever style to build a set.
- > Easy installation with one-box shipping and cylinder/hardware for 1.75" thick door.
- > Through-bolt mounting.
- > Thick door kits available.
- > All Profile and American cylinders are field keyable to Baldwin keyway.
- > 112 finish now available for all Profile cylinders

HOW TO ORDER

1. Pick Your Multi-Point Trim (left):

MP001 - Springfield Multi-Point Trim

MP002 - Bismark Multi-Point Trim

MP003 - Kensington Multi-Point Trim

MP004 - Concord Multi-Point Trim

MP009 - Bristol Multi-Point Trim

MP011 - Richland Multi-Point Trim

MP013 - Lakeshore Multi-Point Trim

MP015 - Cody Multi-Point Trim

MP016 - Boulder Multi-Point Trim

2. Specify F

Required Door Configuration:	PAGES
Configuration #1 - Profile Cylinder Below Handle 92mm CTC, 8.5" Mounting Hole CTC	178
Configuration #2 - American Cylinder Above Handle 105mm CTC, 8.5" Mounting Hole CTC	180
Configuration #3 - American Cylinder Below Handle 92mm CTC, 8.375" Mounting Hole CTC	182
Configuration #4 - Profile Cylinder Below Handle 92mm CTC, 7.875" Mounting Hole CTC	184
Configuration #5 - American Cylinder Above or Below Handle 92mm CTC, 7.5625" Mounting Hole CTC	186
Configuration #6 - American Cylinder Above Handle 92mm CTC, 7.25 Mounting Hole CTC	188

3. Pick Your Function:

ACT - Entry, keyed w/ turnknob (supplied w/ cylinder for 1 3/4" door thickness)

FDP - Passage, active, no cylinder or turnknob

AIN - Inactive outside and active inside- non-keyed

FD - Inactive, non-keyed

PAT - Patio, non-keyed

4. Specify minus lever option, if desired:

Add "x" to suffix for minus lever option. Otherwise trim ships with stock lever choice as shown.

Examples:

MP001 . 102 . ACT3x Minus Lever Springfield Multi-Point Trim Door Configuration #3 102 (Oil Rubbed Bronze) Finish Active Entry Function

MP004 . 402 . PAT4 Concord Multi-Point Trim Door Configuration #4 402 (Distressed Oil Rubbed Bronze) Finish Patio Function

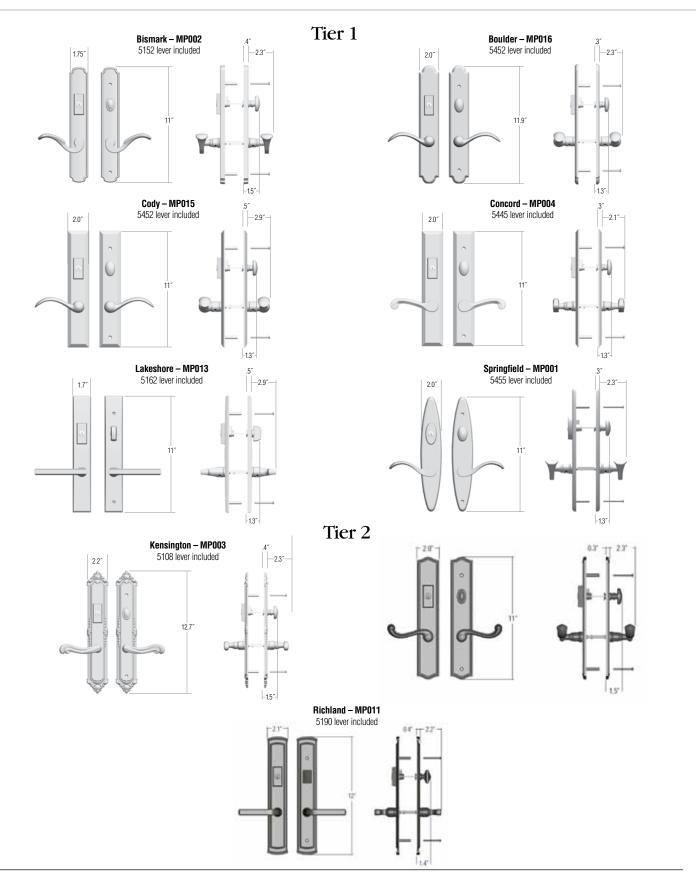
5. If a lever other than the standard is desired:

Order a trim withou levers and order levers separately.

6. If split finish, order escutcheons, levers, and corresponding thick door kits separately

Pick your multi-point trim

Dimensional Drawings American Cylinder Above Handle shown



Choose your Door Configuration

Go To: Profile Cylinder Below Handle — 3-5/8" (92 mm) center to center 8-1/2" center to center mounting hole location Page 180 G-U,® Hoppe,® Hurd,® JELD-WEN,® Kolbe & Kolbe,® Lincoln,® Loewen,® Norco,® Peachtree,® Pozzi,® Semco,® Vetter,® Weathershield,® Therma-Tru® American Cylinder Above Handle — 4-1/8'' (105 mm) center to center 8-1/2" center to center mounting hole location Page 182 American Cylinder Below Handle — 3-5/8" (92 mm) center to center 8-3/8" center to center mounting hole location Page 184 Pella[®] Profile Cylinder Below Handle — 3-5/8" (92 mm) center to center 7-7/8" center to center mounting hole location Page 186 Caradco,[®] G-U,[®] Hoppe,[®] Hurd,[®] Eagle,[®] Kolbe & Kolbe,[®] Lincoln,[®] Loewen,[®] Norco,[®] Peachtree, Pozzi, Semco, Sierra Pacific, Vetter, Weathershield, and others American Cylinder Above or Below Handle — 3-5/8" (92 mm) center to center 7-9/16" center to center mounting hole location Page 188 G-U,® Eagle,® BiltBest,® Marvin Integrity,® Pella® Sierra Pacific, [®] Superior, [®] Willmar [®] American Cylinder Above Handle — 3-5/8" (92 mm) center to center 7-1/4" center to center mounting hole location Page 190 Ashland,[®] Caradco,[®] Milgard,[®] Marvin,[®] Peachtree,[®] Weathershield[®]

Baldwin, Baldwin Estate collection and other names of Baldwin products referenced herein are trademarks or registered trademarks of Baldwin Hardware Corporation. All other company names mentioned herein are the trademarks or registered trademarks of their respective owners.

Swinging Patio Door Hardware -Set includes Plates, Handles and Cylinders (where applicable)

Profile Cylinder Below Handle — 3-5/8" (92 mm) center to center 8-1/2" center to center mounting hole location

G-U,® Hoppe,® Hurd,® JELD-WEN,® Kolbe & Kolbe,® Lincoln,® Loewen,® Norco,® Peachtree, Pozzi, Semco, Vetter, Weathershield, Therma-Tru



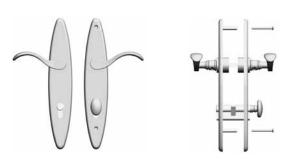
003, 055 056, 402 412, 452

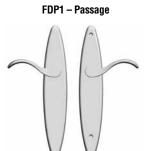
				WITHOUT	LEVERS	
	d, Lakeshore, Springfield	030, 031, 033 034, 038, 040 050, 060, 102 112, 150, 151 190, 260, 264	003, 055 056, 402 412, 452	030, 031, 033 034, 038, 040 050, 060, 102 112, 150, 151 190, 260, 264	003, 055 056, 402 412, 452	030, 031, 033 034, 038, 040 050, 060, 102 112, 150, 151 190, 260, 264
Entran	ce Profile Cylinder Multi-point					Multi-point, Escutcheons ONLY
ACT1	Entry - Keyed W/ Turnknob	\$550	625	405	460	KNI1 KN, Cut for Knob Inside \$190
Passag	je Multi-point					KNIR1 KN, Cut for Knob Inside - Rigid Lever 190
FDP1	Passage - Active No Cylinder Or Turnknob	450	525	305	360	KNO1 KN, Cut for Knob Outside 190
Half In	active / Half Passage Multi-point					KNOR1 KN, Cut for Knob Outside - Rigid Lever 190
AIN1	Inactive Outside And Active Inside - Non-keyed	450	525	305	360	KC1 KC, Cut for Cylinder Outside - Pro C1 210
Full In	active Multi-point					KCT1 KC, Cut for Cylinder Inside - Pro C1 210
FD1	Inactive - Non-keyed	450	525	305	360	•
Patio N	/Iulti-point					
PAT1	Patio - Non-keyed	450	525	305	360	

WITHOUT LEVERS

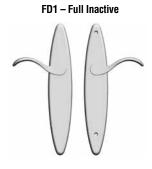
				WIIHUUI	LEVERS				
Kensin	yton, Bristol, Richland	030, 031, 033 034, 038, 040 050, 060, 102 112, 150, 151 190, 260, 264	003, 055 056, 402 412, 452	030, 031, 033 034, 038, 040 050, 060, 102 112, 150, 151 190, 260, 264	003, 055 056, 402 412, 452			030, 031, 033 034, 038, 040 050, 060, 102 112, 150, 151 190, 260, 264	003, 055 056, 402 412, 452
Entrand	e Profile Cylinder Multi-point					Multi-no	oint, Escutcheons ONLY		
ACT1	Entry - Keyed W/ Turnknob	\$600	675	455	510	KNI1	KN, Cut for Knob Inside	\$210	240
Passag	e Multi-point					KNIR1	KN, Cut for Knob Inside - Rigid Lever	210	240
FDP1	Passage - Active No Cylinder Or Turnknob	500	575	355	410	KNO1	KN. Cut for Knob Outside	210	240
Half Ina	ictive / Half Passage Multi-point					KNOR1	KN, Cut for Knob Outside - Rigid Lever	210	240
AIN1	Inactive Outside And Active Inside - Non-keyed	500	575	355	410	KC1	KC, Cut for Cylinder Outside - Pro C1	230	260
Full Ina	ctive Multi-point					KCT1	KC, Cut for Cylinder Inside - Pro C1	230	260
FD1	Inactive - Non-keyed	500	575	355	410		,		
Patio M	lulti-point								
PAT1	Patio - Non-keyed	500	575	355	410				

ACT1 - Entrance Profile Cylinder







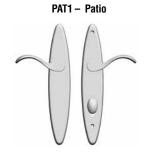














Thick Door Kits

Baldwin Multi-Point Active & Patio trims assume 1.75" door thickness. For thicker doors, please order a Thick Door kit according to the chart below. Specify cylinder finish where noted. Available cylinder finishes include ONLY 264 (Satin Chrome), 040 (Satin Brass) and 112 (Venetian Bronze). See finish chart on page 176 for cylinder finish recommendations.

ACT1	1 3/4"	2"	2 1/4"	2 3/8"	2 1/2"	2 3/4"	List Price
All others	MP000.xxx.ACTD	MP000.xxx.ACTD	MP000.xxx.ACTE	MP000.xxx.ACTF	MP000.xxx.ACTG	MP000.xxx.ACTG	\$120
Bismark, Kensington, Lakeshore	MP000.xxx.ACTD	MP000.xxx.ACTE	MP000.xxx.ACTE	MP000.xxx.ACTF	MP000.xxx.ACTG	MP000.xxx.ACTI	\$120
PAT1	1 3/4"	2″	2 1/4"	2 3/8"	2 1/2"	2 3/4"	
All others	MP000.xxx.PATJ	MP000.xxx.PATJ	MP000.xxx.PATK	MP000.xxx.PATL	MP000.xxx.PATM	MP000.xxx.PATM	\$25
Bismark, Kensington, Lakeshore	MP000.xxx.PATJ	MP000.xxx.PATK	MP000.xxx.PATK	MP000.xxx.PATL	MP000.xxx.PATM	MP000.xxx.PAT0	\$25
AIN Sets	1 3/4" to 2 1/4"			2 3/8" to 2 3/4"			
	MP000.000.AINS			MP000.000.AINT			\$25
FD Sets	1 3/4" to 2 1/4"			2 3/8" to 2 3/4"			
	MP000.000.FDPTP			MP000.000.FDPTQ			\$25
FDP Sets	1 3/4" to 2 1/4"			2 3/8" to 2 3/4"			
	MP000.000.FDPTP			MP000.000.FDPTQ			\$25

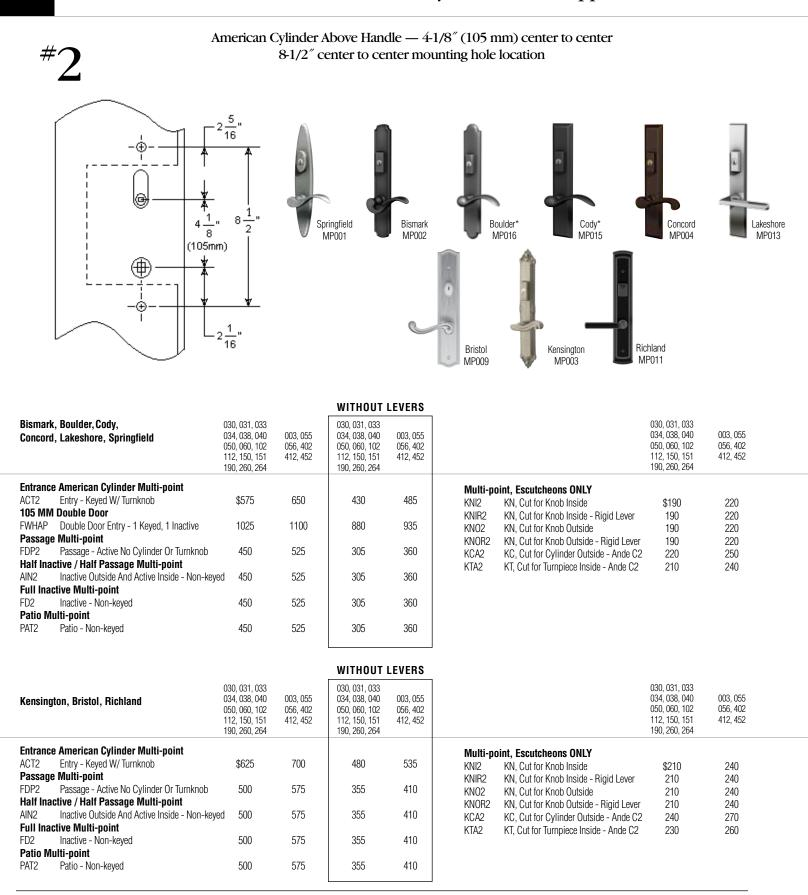
Included w/ standard sets

ACT kits include: PAT kits include: AIN kits include:

8mm to 7.3mm Conversion Spindle, Keyed Cylinder, and Cylinder Installation Hardware 8mm to 7.3mm Conversion Spindle, Patio Cylinder, and Cylinder Installation Hardware Half spindle, and Spindle Installation Hardware

FDPTP kits include: 8mm to 7.3mm Conversion Spindle

Swinging Patio Door Hardware – Set includes Plates, Handles and Cylinders (where applicable)

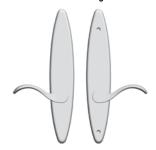


ACT2 – Entrance American Cylinder



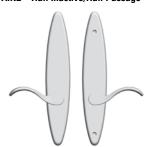


FDP2 - Passage





AIN2 - Half Inactive/Half Passage

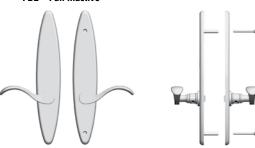




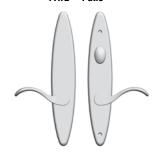
ACT kits include: 8mm to 7.3mm Conversion Spindle, Keyed Cylinder, and Cylinder Installation Hardware
AIN kits include: Half spindle, and Spindle Installation Hardware

FDPTP kits include: 8mm to 7.3mm Conversion Spindle

FD2 - Full Inactive



PAT2 - Patio





Thick Door Kits

Specify cylinder finish where noted.

*ACT2 - Finish matches trim exactly (any of the 21 Baldwin finishes)

ACT2*	1 3/4″		List Price
	MP000.xxx.ACTR*		\$115
AIN Sets	1.75″		
	MP000.000.AINS		\$25
AIN Sets	2" to 2 1/4"	2 3/8" to 3"	
	MP000.000.AINS	MP000.000.AINT	\$25
FD Sets	1 3/4" to 2 1/4"	2 3/8" to 2 3/4"	
	MP000.000.FDPTP	MP000.000.FDPTQ	\$25
FDP Sets	1 3/4" to 2 1/4"	2 3/8" to 2 3/4"	
	MP000.000.FDPTP	MP000.000.FDPTQ	\$25

Included w/ standard sets

105 MM DOUBLE DOOR

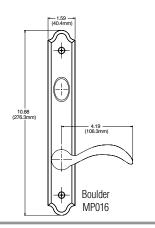
Boulder, (Cody, Concord, Springfield	030, 031, 033 034, 038, 040 050, 060, 102 112, 150, 151 190, 260, 264	003, 055 056, 402 412, 452
105 mm	Double Door		
FWHAP	Active & Inactive Set	\$1025	1175

LANLIAL	ACTIVE & ITIACTIVE SET	
FWHAX	Active & Inactive Set w/o Levers	

Special Notes

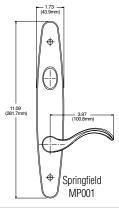
- Boulder, Cody, Concord, Springfield Double Door Applications Only Due to the special
 fit requirements of applying these four 105mm CTC styles in a double door application,
 the modified dimensions shown below apply to these four styles for double door applications only.
 Please specify function 'FWHAP' or 'FWHAX' to order. Pricing is as shown.
- Due to the width of the escutcheon plates, Bristol, Richland and Kensington are not recommended on double door applications for 105mm CTC confirgurations.
- The standard Bismark and Lakeshore plates can be used on double door applications for 105mm CTC configurations.

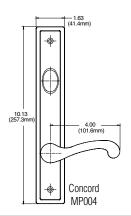


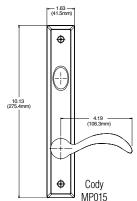


735

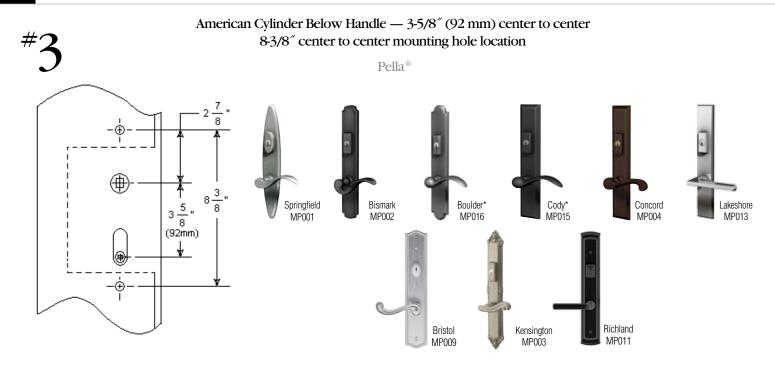
845







Swinging Patio Door Hardware – Set includes Plates, Handles and Cylinders (where applicable)



			WITHOUT	LEVERS
Bismark, Boulder, Cody, Concord, Lakeshore, Springfield	030, 031, 033 034, 038, 040 050, 060, 102 112, 150, 151 190, 260, 264	003, 055 056, 402 412, 452	030, 031, 033 034, 038, 040 050, 060, 102 112, 150, 151 190, 260, 264	003, 055 056, 402 412, 452
Entrance American Cylinder Multi-point				
ACT3 Entry - Keyed W/ Turnknob	\$575	650	430	485
Passage Multi-point				
FDP3 Passage - Active No Cylinder Or Turnk	nob 450	525	305	360
Half Inactive / Half Passage Multi-point				
AIN3 Inactive Outside And Active Inside - No	on-keyed 450	525	305	360
Full Inactive Multi-point				
FD3 Inactive - Non-keyed	450	525	305	360
Patio Multi-point				
PAT3 Patio - Non-keyed	450	525	305	360

		030, 031, 033		
		034, 038, 040	003, 055	
		050, 060, 102	056, 402	
		112, 150, 151	412, 452	
		190, 260, 264		
Multi-po	oint, Escutcheons ONLY			
KNI3	KN, Cut for Knob Inside	\$190	220	
KNIR3	KN, Cut for Knob Inside - Rigid Lever	190	220	
KN03	KN, Cut for Knob Outside	190	220	
KNOR3	KN, Cut for Knob Outside - Rigid Lever	190	220	
KC3	KC, Cut for Cylinder Outside - American	C3 220	250	
KT3	KT, Cut for Turnpiece Inside - American (C3 210	240	
PKT3	Patio KT, Cut for Turnpiece Inside - C3	210	240	

000 001 000

030, 031, 033 034, 038, 040

050, 060, 102

003, 055 056, 402

		500		WITHOUT	LEVERS
Kensing	ton, Bristol, Richland	030, 031, 033 034, 038, 040 050, 060, 102 112, 150, 151 190, 260, 264	003, 055 056, 402 412, 452	030, 031, 033 034, 038, 040 050, 060, 102 112, 150, 151 190, 260, 264	003, 055 056, 402 412, 452
Entrance	e American Cylinder Multi-point				
ACT3	Entry - Keyed W/ Turnknob	\$625	700	480	535
Passage	Multi-point				
FDP3	Passage - Active No Cylinder Or Turnknob	500	575	355	410
Half Ina	ctive / Half Passage Multi-point				
AIN3	Inactive Outside And Active Inside - Non-keyed	500	575	355	410
Full Ina	ctive Multi-point				
FD3	Inactive - Non-keyed	500	575	355	410
Patio M	ulti-point				
PAT3	Patio - Non-keyed	500	575	355	410

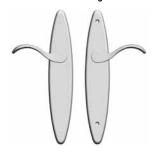
		112, 150, 151 190, 260, 264	412, 452
Multi	-point, Escutcheons ONLY		
KNI3	KN, Cut for Knob Inside	\$210	240
KNIR3	KN, Cut for Knob Inside - Rigid Lever	210	240
KN03	KN, Cut for Knob Outside	210	240
KNOR	3 KN, Cut for Knob Outside - Rigid Lever	210	240
KC3	KC, Cut for Cylinder Outside - American (C3 240	270
KT3	KT, Cut for Turnpiece Inside - American C	3 230	260
PKT3	Patio KT, Cut for Turnpiece Inside - C3	230	260

ACT3 – Entrance American Cylinder





FDP3 - Passage





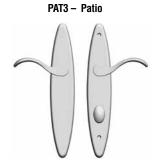
FD3 - Full Inactive



AIN3 - Half Inactive/Half Passage









Thick Door Kits

Config #3 Multi-Point come standard for 1 3/4" to 2 1/4" door thickness. For thicker doors, please order a Thick Door kit according to the chart below. Specify cylinder finish where noted. Available cylinder finishes include 264 (Satin Chrome) and 040 (Satin Brass) ONLY. See finish chart on page 176 for cylinder finish recommendations.

ACT3	1 3/4" to 2 1/4"	2 3/8" to 2 1/2"	2 3/4"	List Price
	MP000.xxx.ACTA	MP000.xxx.ACTB	MP000.xxx.ACTC	\$115
PAT3	1 3/4" to 2 1/4"	2 3/8" to 2 3/4"		
	MP000.000.FDPTP	MP000.000.FDPTQ		\$25
AIN Sets	1 3/4" to 2 1/4"	2 3/8" to 2 3/4"		
	MP000.000.AINS	MP000.000.AINT		\$25
FD Sets	1 3/4" to 2 1/4"	2 3/8" to 2 3/4"		
	MP000.000.FDPTP	MP000.000.FDPTQ		\$25
FDP Sets	1 3/4" to 2 1/4"	2 3/8" to 2 3/4"		
	MP000.000.FDPTP	MP000.000.FDPTQ		\$25

Included w/ standard sets

ACT kits include: 8mm to 7.3mm Conversion Spindle, Keyed Cylinder, and Cylinder Installation Hardware

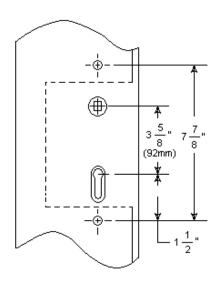
PAT kits include: 8mm to 7.3mm Conversion Spindle
AIN kits include: Half spindle, and Spindle Installation Hardware
FDPTP kits include: 8mm to 7.3mm Conversion Spindle

Swinging Patio Door Hardware -Set includes Plates, Handles and Cylinders (where applicable)

#4

Profile Cylinder Below Handle — 3-5/8'' (92 mm) center to center 7-7/8'' center to center mounting hole location

Caradco,® G-U,® Hoppe,® Hurd,® Eagle,® Kolbe & Kolbe,® Loewen,® Lincoln,® Norco,® Peachtree,® Pozzi,® Sierra Pacific,® Semco,® Vetter,® Weathershield,® and others





WITHOUT LEVERS

				WIIIIUUI	LEVENS	
	I, Lakeshore, Springfield	030, 031, 033 034, 038, 040 050, 060, 102 112, 150, 151 190, 260, 264	003, 055 056, 402 412, 452	030, 031, 033 034, 038, 040 050, 060, 102 112, 150, 151 190, 260, 264	003, 055 056, 402 412, 452	
Entranc	e Profile Cylinder Multi-point					
ACT4	Entry - Keyed W/ Turnknob	\$550	625	405	460	ı
Passage	e Multi-point					ı
FDP4	Passage - Active No Cylinder Or Turnknob	450	525	305	360	ı
Half Ina	ctive / Half Passage Multi-point					ı
AIN4	Inactive Outside And Active Inside - Non-keyed	450	525	305	360	ı
Full Ina	ctive Multi-point					ı
FD4	Inactive - Non-keyed	450	525	305	360	ı
Patio M	ulti-point					ı
PAT4	Patio - Non-keyed	450	525	305	360	ı
						ĺ

Multi-point, Escutcheons ONLY									
KNI4	KN, Cut for Knob Inside	\$190	220						
KNIR4	KN, Cut for Knob Inside - Rigid Lever	190	220						
KN04	KN, Cut for Knob Outside	190	220						
KNOR4	KN, Cut for Knob Outside - Rigid Lever	190	220						
KC4	KC, Cut for Cylinder Outside - Pro C4	210	240						
KCT4	KC, Cut for Cylinder Inside - Pro C4	210	240						

030, 031, 033 034, 038, 040

050, 060, 102 112, 150, 151 190, 260, 264

030, 031, 033 034, 038, 040

003, 055

056, 402 412, 452

003.055

WI	ΤН	ΛI	ΙT	۱F۱	VER:
VV I		v	, ,		V LIII

03 05 11	34, 038, 040 50, 060, 102 12, 150, 151	003, 055 056, 402 412, 452	030, 031, 033 034, 038, 040 050, 060, 102 112, 150, 151 190, 260, 264	003, 055 056, 402 412, 452
ti-point				
nob	\$600	675	455	510
linder Or Turnknob	500	575	355	410
lulti-point				
tive Inside - Non-keyed	500	575	355	410
•				
	500	575	355	410
	500	575	355	410
	00 00 1	050, 060, 102 112, 150, 151 190, 260, 264 ti-point nob \$600 linder Or Turnknob 500 lulti-point tive Inside - Non-keyed 500	034, 038, 040 003, 055 050, 060, 102 056, 402 112, 150, 151 412, 452 190, 260, 264 112, 462 190, 260, 264 112, 462 190, 260, 264 112, 462 190, 260, 264 112, 462 190, 260, 260, 260, 260, 260, 260, 260, 26	112, 150, 151

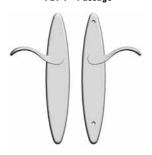
		000, 000, 000	000, 000
		050, 060, 102	056, 402
		112, 150, 151	412, 452
		190, 260, 264	
Multi-no	oint, Escutcheons ONLY		
		Φ040	0.40
KNI4	KN, Cut for Knob Inside	\$210	240
KNIR4	KN, Cut for Knob Inside - Rigid Lever	210	240
KN04	KN, Cut for Knob Outside	210	240
KNOR4	KN, Cut for Knob Outside - Rigid Lever	210	240
KC4	KC, Cut for Cylinder Outside - Pro C4	230	260
KCT4	KC, Cut for Cylinder Inside - Pro C4	230	260
	-		

ACT4 – Entrance Profile Cylinder

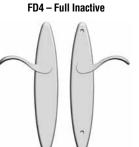




FDP4 - Passage






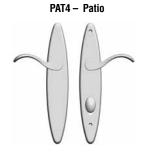




AIN4 - Half Inactive/Half Passage









Thick Door Kits

Config #4 Multi-Point Active and Patio trims assume 1.75" door thickness. For thicker doors, please order a Thick Door kit according to the chart below. Specify cylinder finish where noted.

Available cylinder finishes include ONLY 264 (Satin Chrome), 040 (Satin Brass) and 112 (Venetian Bronze).

See finish chart on page 176 for cylinder finish recommendations


ACT kits include: PAT kits include: AIN kits include: 8mm to 7.3mm Conversion Spindle, Keyed Cylinder, and Cylinder Installation Hardware 8mm to 7.3mm Conversion Spindle, Patio Cylinder and Cylinder Installation Hardware Half spindle, and Spindle Installation Hardware

FDPTP kits include: 8mm to 7.3mm Conversion Spindle

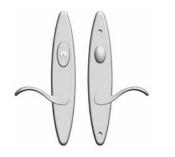
ACT4	1 3/4″	2″	2 1/4"	2 3/8″	2 1/2″	2 3/4"	List Price
All others	MP000.xxx.ACTD	MP000.xxx.ACTD	MP000.xxx.ACTE	MP000.xxx.ACTF	MP000.xxx.ACTG	MP000.xxx.ACTG	\$120
Bismark, Kensington, Lakeshore	MP000.xxx.ACTD	MP000.xxx.ACTE	MP000.xxx.ACTE	MP000.xxx.ACTF	MP000.xxx.ACTG	MP000.xxx.ACTI	\$120
PAT4	1 3/4″	2"	2 1/4"	2 3/8″	2 1/2″	2 3/4"	
All others	MP000.xxx.PATJ	MP000.xxx.PATJ	MP000.xxx.PATK	MP000.xxx.PATL	MP000.xxx.PATM	MP000.xxx.PATM	\$120
Bismark, Kensington, Lakeshore	MP000.xxx.PATJ	MP000.xxx.PATK	MP000.xxx.PATK	MP000.xxx.PATL	MP000.xxx.PATM	MP000.xxx.PAT0	\$120
AIN Sets	1 3/4" to 2 1/4"			2 3/8" to 2 3/4"			
	MP000.000.AINS			MP000.000.AINT			\$25
FD Sets	1 3/4" to 2 1/4"			2 3/8" to 2 3/4"			
	MP000.000.FDPTP			MP000.000.FDPTQ			\$25
FDP Sets	1 3/4" to 2 1/4"			2 3/8" to 2 3/4"			
	MP000.000.FDPTP			MP000.000.FDPTQ			\$25

Included w/ standard sets

Swinging Patio Door Hardware – Set includes Plates, Handles and Cylinders (where applicable)

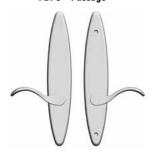


ACT5 – Entrance American Cylinder

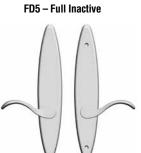




FDP5 - Passage





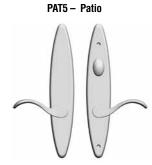




AIN5 - Half Inactive/Half Passage









Thick Door Kits

Config #5 Multi-Point trims come standard for 1 3/4" to 2 1/4" door thickness. For thicker doors, please order a Thick Door kit according to the chart below. Specify cylinder finish where noted.

Available cylinder finishes include 264 (Satin Chrome) and 040 (Satin Brass) ONLY.

See finish chart on page 176 for cylinder finish recommendations.

ACT5	1 3/4" to 2 1/4"	2 3/8" to 2 1/2"	2 3/4"	List Price
	MP000.xxx.ACTA	MP000.xxx.ACTB	MP000.xxx.ACTC	\$115
PAT5	1 3/4" to 2 1/4"	2 3/8" to 2 3/4"		
	MP000.000.FDPTP	MP000.000.FDPTQ		\$25
AIN Sets	1 3/4" to 2 1/4"	2 3/8" to 2 3/4"		
	MP000.000.AINS	MP000.000.AINT		\$25
FD Sets	1 3/4" to 2 1/4"	2 3/8" to 2 3/4"		
	MP000.000.FDPTP	MP000.000.FDPTQ		\$25
FDP Sets	1 3/4" to 2 1/4"	2 3/8" to 2 3/4"		
	MP000.000.FDPTP	MP000.000.FDPTQ		\$25

Included w/ standard sets

ACT kits include: 8mm to 7.3mm Conversion Spindle, Keyed Cylinder, and Cylinder Installation Hardware

PAT kits include: 8mm to 7.3mm Conversion Spindle
AIN kits include: Half spindle, and Spindle Installation Hardware
FDPTP kits include: 8mm to 7.3mm Conversion Spindle

Swinging Patio Door Hardware -Set includes Plates, Handles and Cylinders (where applicable)



American Cylinder Above Handle — 3-5/8'' (92 mm) center to center 7-1/4" center to center mounting hole location

Ashland,[®] Caradco,[®] Milgard,[®] Marvin,[®] Peachtree,[®] Weathershield[®]




				WITHOUT I	LEVERS	
	1, Lakeshore, Springfield	030, 031, 033 034, 038, 040 050, 060, 102 112, 150, 151 190, 260, 264	003, 055 056, 402 412, 452	030, 031, 033 034, 038, 040 050, 060, 102 112, 150, 151 190, 260, 264	003, 055 056, 402 412, 452	030, 031, 033 034, 038, 040 050, 060, 102 112, 150, 151 412, 452 190, 260, 264
Entranc	e American Cylinder Multi-point					Multi-point, Escutcheons ONLY
ACT6	Entry - Keyed W/ Turnknob	\$575	650	430	485	KNI6 KN, Cut for Knob Inside \$190 220
-	e Multi-point	450				KNIR6 KN, Cut for Knob Inside - Rigid Lever 190 220
FDP6	Passage - Active No Cylinder Or Turnknob	450	525	305	360	KN06 KN, Cut for Knob Outside 190 220
	ctive / Half Passage Multi-point	450	FOF	205	200	KNOR6 KN, Cut for Knob Outside - Rigid Lever 190 220
AIN6	Inactive Outside And Active Inside - Non-keyed	450	525	305	360	KC6 KC, Cut for Cylinder Outside - American C6 220 250
FD6	ctive Multi-point Inactive - Non-keyed	450	525	305	360	KT6 KT, Cut for Turnpiece Inside - American C6 210 240
	ulti-point	430	323	300	300	PKT6 Patio KT, Cut for Turnpiece Inside - C6 210 240
PAT6	Patio - Non-keyed	450	525	305	360	
	·					

WITHOUT LEVERS

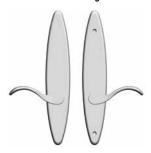
Kensin	gton, Bristol, Richland	030, 031, 033 034, 038, 040 050, 060, 102 112, 150, 151 190, 260, 264	003, 055 056, 402 412, 452	030, 031, 033 034, 038, 040 050, 060, 102 112, 150, 151 190, 260, 264	003, 055 056, 402 412, 452	050, 060, 102 056, 402
Entrand	ce American Cylinder Multi-point					Multi-point, Escutcheons ONLY
ACT6	Entry - Keyed W/ Turnknob	\$625	700	480	535	KNI6 KN. Cut for Knob Inside \$210 240
Passag	je Multi-point					KNIR6 KN, Cut for Knob Inside - Rigid Lever 210 240
FDP6	Passage - Active No Cylinder Or Turnknob	500	575	355	410	KN06 KN, Cut for Knob Outside 210 240
Half In	active / Half Passage Multi-point					KNOR6 KN, Cut for Knob Outside - Rigid Lever 210 240
AIN6	Inactive Outside And Active Inside - Non-keyed	l 500	575	355	410	KC6 KC, Cut for Cylinder Outside - American C6 240 270
	active Multi-point					KT6 KT, Cut for Turnpiece Inside - American C6 230 260
FD6	Inactive - Non-keyed	500	575	355	410	PKT6 Patio KT, Cut for Turnpiece Inside - C6 230 260
	/lulti-point					·
PAT6	Patio - Non-keyed	500	575	355	410	

ACT6 – Entrance American Cylinder



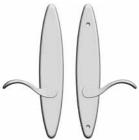


FDP6 - Passage






FD6 – Full Inactive



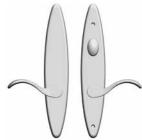


AIN6 - Half Inactive/Half Passage





PAT6 – Patio





Thick Door Kits

Config #6 Multi-Point trims come standard for 1 3/4" to 2 1/4" door thickness. For thicker doors, please order a Thick Door kit according to the chart below. Specify cylinder finish where noted.

Available cylinder finishes include 264 (Satin Chrome) and 040 (Satin Brass) ONLY. See finish chart on page 176 for cylinder finish recommendations.

ACT6	1 3/4" to 2 1/4"	2 3/8" to 2 1/2"	2 3/4"	List Price
	MP000.xxx.ACTA	MP000.xxx.ACTB	MP000.xxx.ACTC	\$120
PAT6	1 3/4" to 2 1/4"	2 3/8" to 2 3/4"		
	MP000.000.FDPTP	MP000.000.FDPTQ		\$25
AIN Sets	1 3/4" to 2 1/4"	2 3/8" to 2 3/4"		
	MP000.000.AINS	MP000.000.AINT		\$25
FD Sets	1 3/4" to 2 1/4"	2 3/8" to 2 3/4"		
	MP000.000.FDPTP	MP000.000.FDPTQ		\$25
FDP Sets	1 3/4" to 2 1/4"	2 3/8" to 2 3/4"		
	MP000.000.FDPTP	MP000.000.FDPTQ		\$25

Included w/ standard sets

ACT kits include: 8mm to 7.3mm Conversion Spindle, Keyed Cylinder, and Cylinder Installation Hardware

PAT kits include: 8mm to 7.3mm Conversion Spindle
AIN kits include: Half spindle, and Spindle Installation Hardware

FDPTP kits include: 8mm to 7.3mm Conversion Spindle



TECHNICAL SPECIFICATIONS AND PRICE LIST

HOW TO ORDER – European Mortise

1. Pick Your Trim (left):

MP001 - Springfield European Mortise Trim

MP002 - Bismark European Mortise Trim

MP003 - Kensington European Mortise Trim

MP004 - Concord European Mortise Trim

MP009 - Bristol European Mortise Trim

MP011 - Richland European Mortise Trim

MP013 - Lakeshore European Mortise Trim

MP015 - Cody European Mortise Trim

MP016 - Boulder European Mortise Trim

2. Specify Required Door Configuration:

Configuration #7 - European Mortise - 72mm CTC

Configuration #8 - European Mortise - 85mm CTC

3. Pick Your Function:

ACT - Entry, keyed w/ turnknob (supplied w/ cylinder for 44.45 mm door thickness)

FDP - Passage, active, no cylinder or turnknob

FD - Inactive, non-keyed

PAT - Patio, non-keyed

4. Specify minus lever option, if desired:

Add "x" to suffix for minus lever option. Otherwise trim ships with stock lever choice as shown.

Examples:

 $\frac{MP001}{\text{Springfield European Mortise Trim}} \cdot \frac{102}{\text{Inish}} \cdot \frac{ACT7x}{\text{Minus Lever Door Configuration \#7}}$

 $\frac{MP004}{\text{Concord European Mortise Trim}} \cdot \underbrace{\frac{PAT8}{\text{Door Configuration } \#8}}_{\text{Patio Function}}$

5. If a lever other than the standard is desired:

Order trim without levers and order levers separately

6. If split finish, order components separately

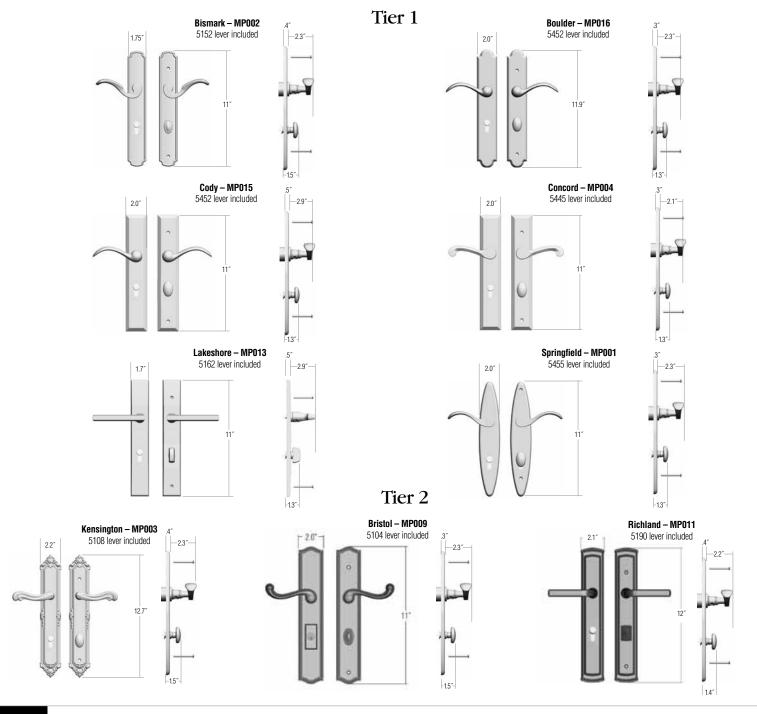
Escutcheon, lever, kit will be priced separately

RECOMMENDED CYLINDER FINISHES

RECOMMENDED FINISHES	ORIGINAL FINISHES
040	003, 030, 031, 033, 034, 060, 040, 050, 038
112	412, 102, 190, 402, 112
264	055, 056, 150, 151, 260, 264, 452

Pick your European Mortise trim

Dimensional Drawings



Choose your Door Configuration

#7

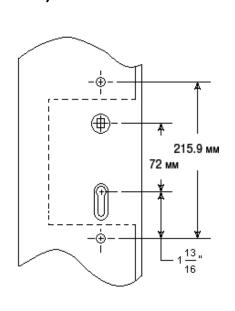
European Mortise Cylinder — 72mm center to center

[#]8

European Mortise Cylinder — 85mm center to center

European Mortise Hardware -Set includes Plates, Handles and Cylinders (where applicable)

> European Mortise Cylinder — 72mm center to center 215.9 mm center to center mounting hole location





WITHOUT LEVERS

				WITHOUT	LEVENO		
	rk, Boulder, Cody, d, Lakeshore, Springfield	030, 031, 033 034, 038, 040 050, 060, 102 112, 150, 151 190, 260, 264	003, 055 056, 402 412, 452	030, 031, 033 034, 038, 040 050, 060, 102 112, 150, 151 190, 260, 264	003, 055 056, 402 412, 452		
Entrand	ce Mortise Cylinder European Mortise					Escutch	eons ONLY
ACT7	Entry - Keyed W/ Turnknob	\$550	625	405	460	KNI7	KN. Cut for Knob Inside
Passag	je European Mortise					KNIR7	KN, Cut for Knob Inside - Rigio
FDP7	Passage - Active No Cylinder Or Turnknob	450	525	305	360	KN07	KN. Cut for Knob Outside
Full Ina	active European Mortise					KNOR7	KN, Cut for Knob Outside - Rig
FD7	Inactive - Non-keyed	450	525	305	360	KC7	KC, Cut for Cylinder Outside -
Patio E	uropean Mortise					KCT7	KC, Cut for Cylinder Inside - Pr
PAT7	Patio - Non-keyed	450	525	305	360		,

Escutche	ons ONLY		
KNI7	KN, Cut for Knob Inside	\$190	220
KNIR7	KN, Cut for Knob Inside - Rigid Lever	190	220
KN07	KN, Cut for Knob Outside	190	220
KNOR7	KN, Cut for Knob Outside - Rigid Lever	190	220
KC7	KC, Cut for Cylinder Outside - Pro C1	210	240
KCT7	KC, Cut for Cylinder Inside - Pro C1	210	240

030, 031, 033 034, 038, 040

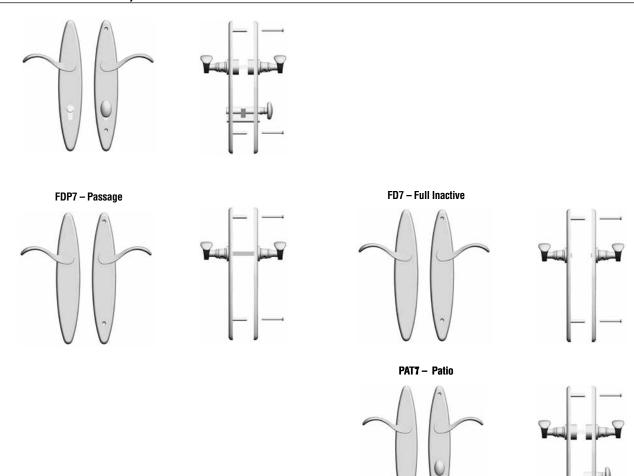
050, 060, 102 112, 150, 151 190, 260, 264

003, 055 056, 402 412, 452

003, 055 056, 402 412, 452

WITHOUT LEVERS

				WIIIIOOI	LLVLIIO		
Kensin	gton, Bristol, Richland	030, 031, 033 034, 038, 040 050, 060, 102 112, 150, 151 190, 260, 264	003, 055 056, 402 412, 452	030, 031, 033 034, 038, 040 050, 060, 102 112, 150, 151 190, 260, 264	003, 055 056, 402 412, 452	030, 031, 03 034, 038, 04 050, 060, 10 112, 150, 15 190, 260, 26	0 2 1
Entrand	ce Mortise Cylinder European Mortise					Escutcheons ONLY	
ACT7	Entry - Keyed W/ Turnknob	\$600	675	455	510	KNI7 KN, Cut for Knob Inside \$210	
Passag	e European Mortise					KNIR7 KN, Cut for Knob Inside - Rigid Lever 210	
FDP7	Passage - Active No Cylinder Or Turnknob	500	575	355	410	KNO7 KN. Cut for Knob Outside 210	
Full Ina	active European Mortise					KNOR7 KN, Cut for Knob Outside - Rigid Lever 210	
FD7	Inactive - Non-keyed	500	575	355	410	KC7 KC, Cut for Cylinder Outside - Pro C1 230	
Patio E	uropean Mortise					KCT7 KC, Cut for Cylinder Inside - Pro C1 230	
PAT7	Patio - Non-keyed	500	575	355	410	.,	
	•						



Thick Door Kits

Baldwin European Mortise trims assume 1.75" door thickness. For thicker doors, please order a Thick Door kit according to the chart below. Specify cylinder finish where noted.

Available cylinder finishes include ONLY 264 (Satin Chrome), 040 (Satin Brass) and 112 (Venetian Bronze). See finish chart on page 194 for cylinder finish recommendations.

ACT1	1 3/4″	2″	2 1/4"	2 3/8″	2 1/2″	2 3/4"	List Price
All others	MP000.xxx.ACTD	MP000.xxx.ACTD	MP000.xxx.ACTE	MP000.xxx.ACTF	MP000.xxx.ACTG	MP000.xxx.ACTG	\$120
Bismark, Kensington, Lakeshore	MP000.xxx.ACTD	MP000.xxx.ACTE	MP000.xxx.ACTE	MP000.xxx.ACTF	MP000.xxx.ACTG	MP000.xxx.ACTI	\$120
PAT1	1 3/4″	2"	2 1/4"	2 3/8″	2 1/2″	2 3/4"	
All others	MP000.xxx.PATJ	MP000.xxx.PATJ	MP000.xxx.PATK	MP000.xxx.PATL	MP000.xxx.PATM	MP000.xxx.PATM	\$120
Bismark, Kensington, Lakeshore	MP000.xxx.PATJ	MP000.xxx.PATK	MP000.xxx.PATK	MP000.xxx.PATL	MP000.xxx.PATM	MP000.xxx.PAT0	\$120
FD Sets	1 3/4" to 2 1/4"			2 3/8" to 2 3/4"			
	MP000.000.FDPTP			MP000.000.FDPTQ			\$25
FDP Sets	1 3/4" to 2 1/4"			2 3/8" to 2 3/4"			
	MP000.000.FDPTP			MP000.000.FDPTQ			\$25

Included w/ standard sets

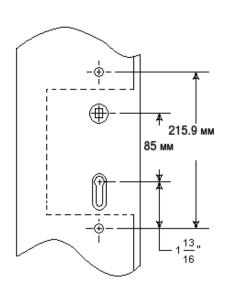
ACT kits include:

8mm to 7.3mm Conversion Spindle, Keyed Cylinder, and Cylinder Installation Hardware 8mm to 7.3mm Conversion Spindle, Patio Cylinder, and Cylinder Installation Hardware

FDPTP kits include: 8mm to 7.3mm Conversion Spindle

European Mortise Hardware -Set includes Plates, Handles and Cylinders (where applicable)

European Mortise Cylinder — 85mm center to center 215.9 mm center to center mounting hole location





WITHOUT I EVEDS

				WITHOUT	LEVERS
	k, Boulder, Cody, d, Lakeshore, Springfield	030, 031, 033 034, 038, 040 050, 060, 102 112, 150, 151 190, 260, 264	003, 055 056, 402 412, 452	030, 031, 033 034, 038, 040 050, 060, 102 112, 150, 151 190, 260, 264	003, 055 056, 402 412, 452
Entrand	ce Mortise Cylinder European Mortise				
ACT8	Entry - Keyed W/ Turnknob	\$550	625	405	460
Passag	e European Mortise				
FDP8	Passage - Active No Cylinder Or Turnknob	450	525	305	360
Full Ina	active European Mortise				
FD8	Inactive - Non-keyed	450	525	305	360
Patio E	uropean Mortise				
PAT8	Patio - Non-keyed	450	525	305	360
				1	

		050, 060, 102 112, 150, 151 190, 260, 264	056, 40 412, 45
Escutch	eons ONLY		
KNI8	KN, Cut for Knob Inside	\$190	220
KNIR8	KN, Cut for Knob Inside - Rigid Lever	190	220
KN08	KN, Cut for Knob Outside	190	220
KNOR8	KN, Cut for Knob Outside - Rigid Lever	190	220
KC8	KC, Cut for Cylinder Outside - Pro C1	210	240
KCT8	KC, Cut for Cylinder Inside - Pro C1	210	240

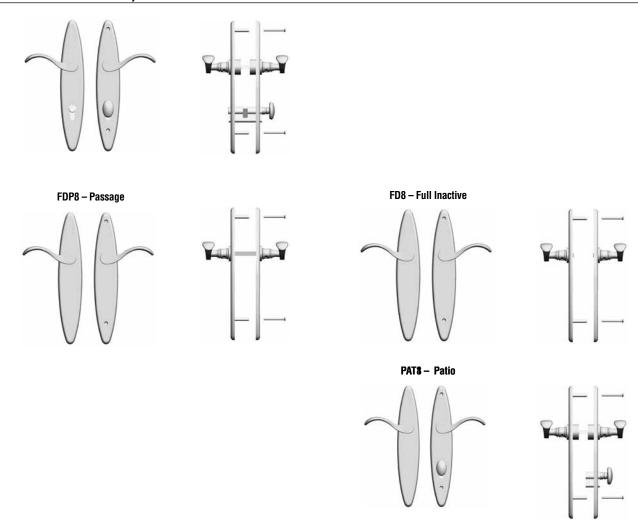
030, 031, 033 034, 038, 040

003, 055 056, 402 412, 452

WITHOUT LEVERS

Kensing	yton, Bristol, Richland	030, 031, 033 034, 038, 040 050, 060, 102 112, 150, 151 190, 260, 264	003, 055 056, 402 412, 452	030, 031, 033 034, 038, 040 050, 060, 102 112, 150, 151 190, 260, 264	003, 055 056, 402 412, 452
Entranc	e Mortise Cylinder European Mortise				
ACT8	Entry - Keyed W/ Turnknob	\$600	675	455	510
Passag	e European Mortise				
FDP8	Passage - Active No Cylinder Or Turnknob	500	575	355	410
Full Ina	ctive European Mortise				
FD8	Inactive - Non-keyed	500	575	355	410
Patio E	ıropean Mortise ်				
PAT8	Patio - Non-keyed	500	575	355	410

		030, 031, 033 034, 038, 040 050, 060, 102 112, 150, 151 190, 260, 264	003, 055 056, 402 412, 452
Escutche	eons ONLY		
KNI8	KN, Cut for Knob Inside	\$210	240
KNIR8	KN, Cut for Knob Inside - Rigid Lever	210	240
KN08	KN, Cut for Knob Outside	210	240
KNOR8	KN, Cut for Knob Outside - Rigid Lever	210	240
KC8	KC, Cut for Cylinder Outside - Pro C1	230	260
KCT8	KC, Cut for Cylinder Inside - Pro C1	230	260



Thick Door Kits

Baldwin European Mortise trims assume 1.75" door thickness. For thicker doors, please order a Thick Door kit according to the chart below. Specify cylinder finish where noted. Available cylinder finishes include ONLY 264 (Satin Chrome), 040 (Satin Brass) and 112 (Venetian Bronze). See finish chart on page 194 for cylinder finish recommendations.

ACT1	1 3/4″	2″	2 1/4"	2 3/8″	2 1/2″	2 3/4"	List Price
All others	MP000.xxx.ACTD	MP000.xxx.ACTD	MP000.xxx.ACTE	MP000.xxx.ACTF	MP000.xxx.ACTG	MP000.xxx.ACTG	\$120
Bismark, Kensington, Lakeshore	MP000.xxx.ACTD	MP000.xxx.ACTE	MP000.xxx.ACTE	MP000.xxx.ACTF	MP000.xxx.ACTG	MP000.xxx.ACTI	\$120
PAT1	1 3/4″	2"	2 1/4"	2 3/8″	2 1/2″	2 3/4"	
All others	MP000.xxx.PATJ	MP000.xxx.PATJ	MP000.xxx.PATK	MP000.xxx.PATL	MP000.xxx.PATM	MP000.xxx.PATM	\$25
Bismark, Kensington, Lakeshore	MP000.xxx.PATJ	MP000.xxx.PATK	MP000.xxx.PATK	MP000.xxx.PATL	MP000.xxx.PATM	MP000.xxx.PAT0	\$25
FD Sets	1 3/4" to 2 1/4"			2 3/8" to 2 3/4"			
	MP000.000.FDPTP			MP000.000.FDPTQ			\$25
FDP Sets	1 3/4" to 2 1/4"			2 3/8" to 2 3/4"			
	MP000.000.FDPTP			MP000.000.FDPTQ			\$25

Included w/ standard sets

ACT kits include: 8mm to 7.3mm Conversion Spindle, Keyed Cylinder, and Cylinder Installation Hardware 8mm to 7.3mm Conversion Spindle, Patio Cylinder, and Cylinder Installation Hardware

FDPTP kits include: 8mm to 7.3mm Conversion Spindle