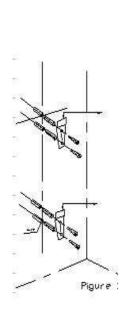
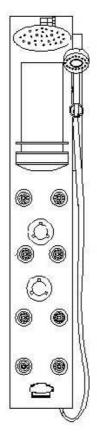
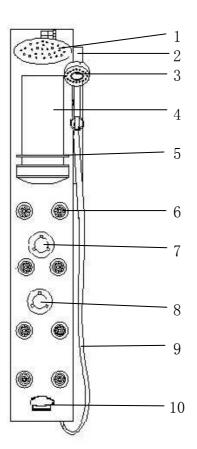
SHOWER PANEL AED-9002N







- 1.TOP SHOWER-1PC
- 2.SUPPORT-1PC
- 3.HAND SHOWER-1PC
- 4.MIRROR-1PC
- 5.SHELF-1PC
- 6.JETS-8PCS
- 7.DIVERT-1PC
- 8.FAUCET-1PC
- 9.HAND SHOWER HOSE-1PC
- 10.SPOUT-1PC

MOUNTING:

- 1. According to the stands of the shower panel, make the positions where you want on the wall, drill holes, insert the plastic plug into the holes.
- 2. Fasten the stands with screws into the plastic plug, please follow step.
- 3. Connecting the knitting hoses to the cool water supply and hot water supply.
- 4. Put the rack of shower panel on the stands.

The max temperature of the water is 60°C. And the water pressure is 0.5-8bar. Cleaning: only with a soft towel and water.