

# H054S



# **BASE CABINET DIMENSIONS**

54" W x 21.5" D x 33.5" H

## **FEATURES**

- Solid wood frame with engineered wood panels
- Dovetail drawers and joints
- Soft closing doors & drawers

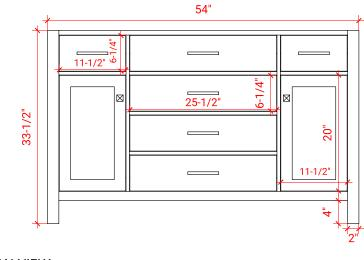
# HARDWARE FINISHES

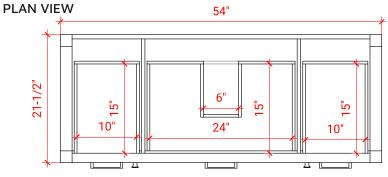


## **AVAILABLE COLORS**

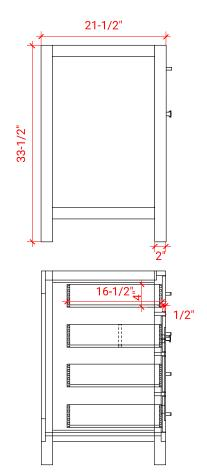


### **FRONT VIEW**





#### SIDE VIEW





## **OVERALL DIMENSIONS**

55" W x 22" D x 1.5" H

# **COUNTERTOP OPTIONS**







White Quartz WQ-055S-REC-CT

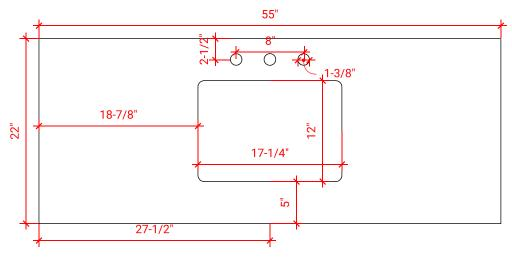
## **FEATURES**

- Solid countertop with mitered edges & seams
- Undermount white rectangular sink
- Pre-drilled for 8" widespread faucet

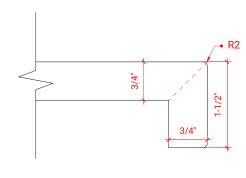
### **INCLUDED**

- Countertop
- Matching Backsplash
- Rectangle Sink

### COUNTERTOP PLAN VIEW



### **EDGE SIDE VIEW**



### THREE DIMENSIONAL COUNTERTOP VIEW

