

# F054S




## **BASE CABINET DIMENSIONS**

54" W x 21.5" D x 34.5" H

## **FEATURES**

- Solid wood frame & plywood panels
- Dovetail drawers and joints
- Soft closing doors & drawers

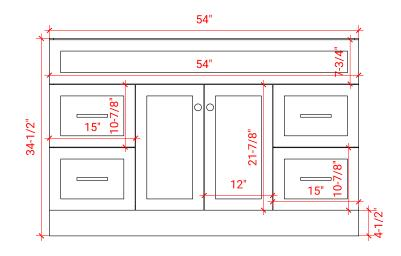
## HARDWARE FINISHES



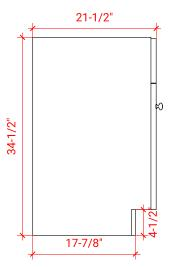
## **AVAILABLE COLORS**



#### **FRONT VIEW**



#### SIDE VIEW



#### **PLAN VIEW**

