# ARIEL

# A049S




# **BASE CABINET DIMENSIONS**

48" W x 21.5" D x 34.5" H

# **FEATURES**

- Solid wood frame & plywood panels
- Dovetail drawers and joints
- Soft closing doors & drawers

## HARDWARE FINISHES

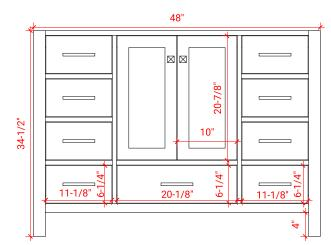


Polished Chrome

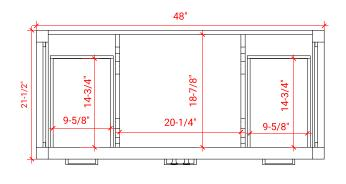
# AVAILABLE COLORS

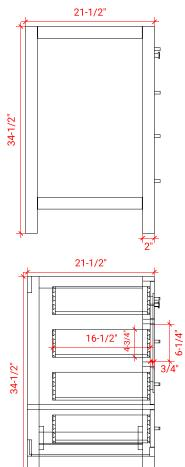


## SIDE VIEW



### PLAN VIEW





## FRONT VIEW

#### www.arielbath.com