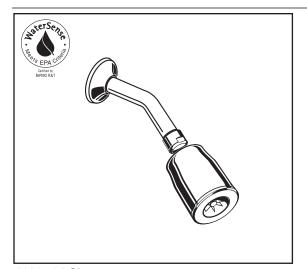


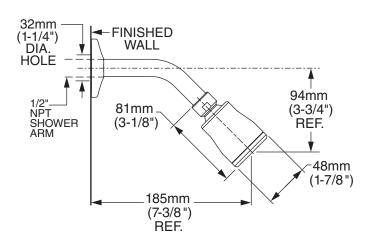
## FLOWISE® SINGLE FUNCTION WATER SAVING SHOWERHEAD



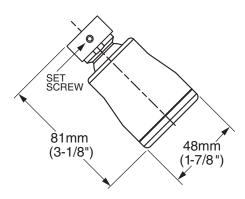
1660.731 Shown

#### **MODEL NUMBER:**

- ☐ 1660.731 FloWise® Water Saving Showerhead with Shower Arm & Flange
- ☐ 1660.710 FloWise® Water Saving Showerhead Only
- ☐ 1660.711 FloWise® Vandal Resistant Water Saving Showerhead Only



#### VANDAL RESISTANT VERSION 1660.711



#### **GENERAL DESCRIPTION:**

Showerhead uses 40% less water than standard 2.5gpm showerheads. Showerhead rated at 1.5gpm/5.7L/min. maximum flow rate. Showerhead has single spray function using Turbine Technology. Pressure compensating flow control device. Vandal Resistant model includes tamper-proof metal sleeve with set screw to lock showerhead in place.

#### **PRODUCT FEATURES:**

Water Saving: Saves up to 40% in water usage.

Pressure Compensating Flow Control Device:

Provides consistent flow over a wide pressure range.

**Single Function:** Showerhead provides drenching spray for full coverage of the user.

#### SUGGESTED SPECIFICATION

Showerhead shall save 40% in water usage. Showerhead shall always start at 1.5gpm/5.7L/min. Showerhead shall have a pressure compensating control device. Fitting shall be American Standard Model # 1660.7\_\_\_.

© 2013 AS America Inc. Revised 2/12



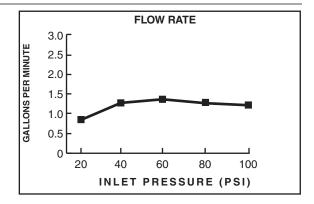
# FLOWISE® SINGLE FUNCTION WATER SAVING SHOWERHEAD

### **CODES AND STANDARDS**

These products meet or exceed the following codes and standards:

ASME A112.18.1 CSA 125.1





		Finish
Product		Polished Chrome
Number	Description	002
1660.731	FloWise® Water Saving Showerhead. With Shower Arm & Flange.	
1660.710	FloWise® Water Saving Showerhead Only.	
1660.711	FloWise® Vandal Resistant Water Saving Showerhead Only.	

© 2013 AS America Inc.

Revised 2/12