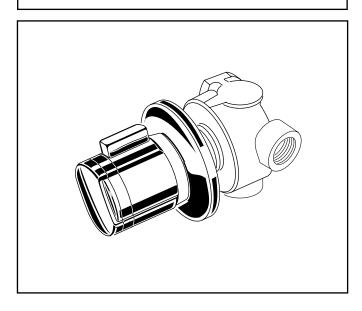
American Standard



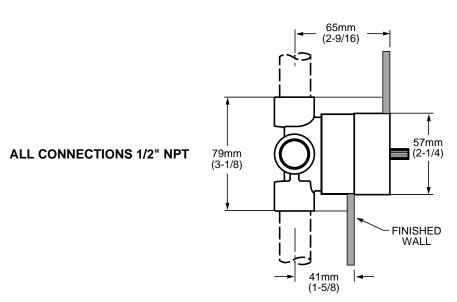


MODEL NUMBER:

- ☐ 1660.440 Two-Way In-Wall Diverter 1/2" NPT inlets/outlets
- ☐ 1660.430 Three-Way In-Wall Diverter 1/2" NPT inlets/outlets
- 1660.200 Two-Way In-Wall Diverter 1/2" NPT inlets/outlets. Less Handle.
- ☐ 1660.300 Three-Way In-Wall Diverter 1/2" NPT inlets/outlets. Less Handle.

NOTE: Cannot be used as a shut-off valve.

☐ 1660.410 Shower Arm Diverter 1/2" NPT connections



GENERAL DESCRIPTION:

In-Wall Diverters: Rotational control alternates water flow between two (1660.440/200) or three (1660.430/300) different shower outlets (i.e. showerhead, handspray, body side spray or tub spout). Forged brass valve body. Mixed water inlet and two (1660.440/200) or three (1660.430/300) outlets are marked on back of valve body. 1/2" NPT connections on mixed water inlet and two (1660.440/200) or three (1660.430/300) outlets. Stamped brass escutcheon. Tub port with increased water flow (see chart).

NOTE: Cannot be used as a shut-off valve.

PRODUCT FEATURES:

Solid Brass Construction: Durable, ideal material for prolonged contact with water.

Removable Plaster Guard: Permits checking of valve installation prior to installing trim parts.

Choice of Finishes: Wide range of durable finishes.

SUGGESTED SPECIFICATION

Two (three) way diverter shall feature a forged brass body with 1/2" NPT mixed water inlet and outlets. Fitting shall be American Standard Model # 1660.____.

American Standard



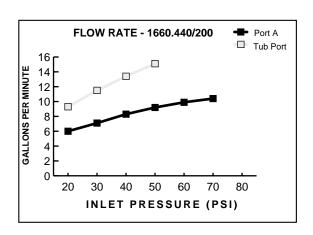
CODES AND STANDARDS

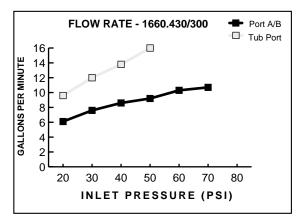
These products meet or exceed the following codes and standards:

ASME A112.18.1M

Model #	Description
1660.410	SHOWER ARM DIVERTER
	Attaches to shower arm Controls water flow between showerhead and hand held shower

• 1/2" NPT connections.





		Finish Options						
Product		Polished Chrome	White	PVD Polished Brass	PVD Satin	Chrome /Brass (PVD) mix.		
Number	Description	002	020	099	295	299		
1660.440	Two-Way In-Wall Diverter with Handle							
1660.430	Three-Way In-Wall Diverter with Handle							
1660.200	Two-Way In-Wall Diverter. Less Handle.					N/A		
1660.300	Three-Way In-Wall Diverter. Less Handle.					N/A		
1660.410	Shower Arm Diverter					N/A		

N/A = NOT AVAILABLE

The above fittings will accept the following Amarilis-Series handles.*

	B	3	3	B	Ť	A	A	~{			9		#			
l	Metal Cross	Metal Lever	Porcelain Cross	Perfume Bottle	Metal Cross	Metal Lever	Porcelain Lever	Wrist Blade	4-Arm Lever	Lever	Fabian	Lexington	Triune Cross	Triune Club	Tendence	Ceratop
	451	441	461	431	551	541	571	371H	351H	341H	801	901	861	851	871	891
		Ė		E		Ł	٤	E		فحر		911				