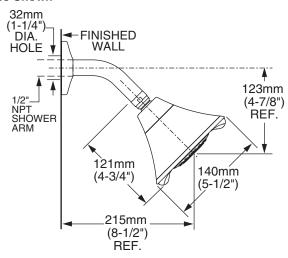
#### TRANSITIONAL 3-FUNCTION WATER SAVING SHOWERHEAD



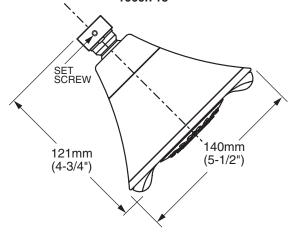
#### **MODEL NUMBER:**

- ☐ 1660.733 FloWise® Transitional 3-Function Water Saving Showerhead with Shower Arm & Flange
- ☐ 1660.717 FloWise® Transitional 3-Function Water Saving Showerhead Only
- ☐ 1660.718 FloWise® Vandal Resistant Transitional 3-Function Water Saving Showerhead Only

1660.733 Shown



#### VANDAL RESISTANT VERSION 1660.718



#### **GENERAL DESCRIPTION:**

Showerhead adjusts from an Ultra Water Saving Turbine Spray at 1.5gpm to a Combination spray at 2.0gpm to a Full spray at 2.0gpm. Showerhead uses 40% less water when in Ultra Water Saving mode and 20% when in Combination or Full spray modes. Showerhead rated at 2.0gpm/7.6L/min. maximum flow rate. Auto Return feature always returns Showerhead to 1.5gpm Ultra Water Saving mode when water is turned off. Showerhead always starts in Ultra Water Saving mode. Permanent built-in pressure compensating flow control device. Vandal Resistant model includes tamper-proof metal sleeve with set screw to lock showerhead in place.

#### **PRODUCT FEATURES:**

Water Saving: Saves up to 40% in water usage.

**Auto Return:** Showerhead always starts in ultra water savings mode for maximum water savings of 40%.

**Pressure Compensating Flow Control Device:** Provides consistent flow over a wide pressure range.

**Variety of Spray Patterns:** Allows the user to select the type of spray best suited to their needs.

### SUGGESTED SPECIFICATION

Showerhead shall save up to 40% in water usage. Showerhead shall always start at 1.5gpm/5.7L/min. and have multiple functions for user's personal selection. Showerhead shall have a permanent pressure compensating control device. Fitting shall be American Standard Model # 1660.7

# **FLOWISE®**

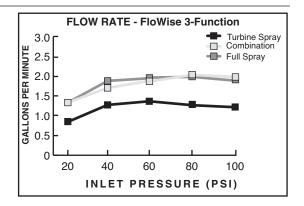
## TRANSITIONAL 3-FUNCTION WATER SAVING SHOWERHEAD

## **CODES AND STANDARDS**

These products meet or exceed the following codes and standards:

ASME A112.18.1 CSA 125.1





|          |  | Finish Options     |                            |                           |                          |                        |
|----------|--|--------------------|----------------------------|---------------------------|--------------------------|------------------------|
| Product  |  | Polished<br>Chrome | PVD<br>Blackened<br>Bronze | PVD<br>Stainless<br>Steel | PVD<br>Polished<br>Brass | PVD<br>Satin<br>Nickel |
| Number   | Description  | 002                | 068                        | 075                       | 099                      | 295                    |
| 1660.733 | FloWise® Transitional 3-Function Water Saving Showerhead.<br>With Shower Arm & Flange. |                    |                            |                           |                          |                        |
| 1660.717 | FloWise® Transitional 3-Function Water Saving Showerhead Only.                         |                    |                            |                           |                          |                        |
| 1660.718 | FloWise® Vandal Resistant Transitional 3-Function Water Saving Showerhead Only.        |                    | N/A                        | N/A                       | N/A                      | N/A                    |