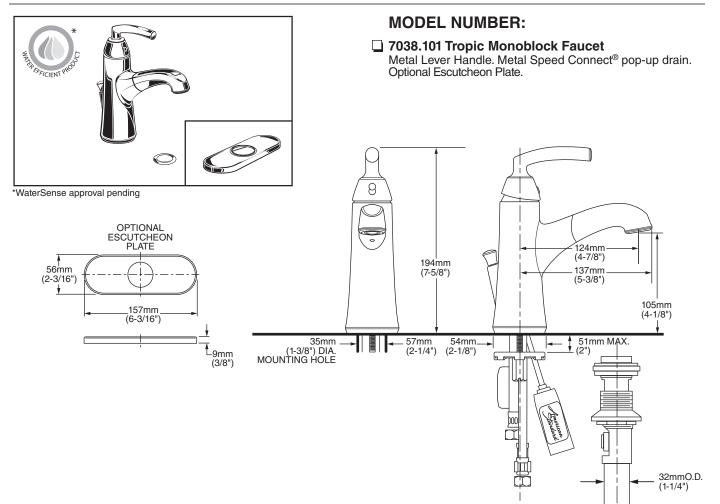
merican Standard

TROPIC® MONOBLOCK LAVATORY FAUCET



GENERAL DESCRIPTION:

All metal body with choice of all metal lever handle. Washerless 35mm ceramic disc valve cartridge with integral hot limit safety stop. Brass pull-out spray spout (can be locked to spout base, if desired). Hose is 1100mm (44") long with 625mm (2") reach. Complete with 2 integral check valves. Braided flexible supply hoses with 3/8" compression connections. 20" (500mm) long flexible stainless steel drain cable is pre-assembled to faucet body. Metal Speed Connect[®] drain body with 1-1/4" (32mm) tail piece. 1.5 gpm/5.7L/min. maximum flow rate. Fitting can be mounted on 4" centers using optional 4" escutcheon or single hole mounting method.

PRODUCT FEATURES:

Ceramic Disc Valve Cartridge: Assures smooth, precise valve control and a lifetime of drip-free, maintenance-free performance.

Adjustable Hot Limit Safety Stop: Limits the amount of hot water allowed to mix with cold. Reduces the risk of accidental scalding.

Lead Free: Faucet contains $\leq 0.25\%$ total lead content by weighted average.

Exclusive Speed Connect® Metal Drain:

- Fewer parts. Installs in less time.
- No adjustments required seals the first time, every time.
- Flexible stainless steel cable installs effortlessly in tight spaces.

SUGGESTED SPECIFICATION

Monoblock lavatory fitting shall feature a pull-out spout with two check valves. Shall feature an all metal body with metal lever handle. Shall feature a flexible hose connections. Shall also feature a washerless ceramic disc valve cartridge with integral hot limit safety stop. Shall also feature a metal drain body with stainless steel cable actuation. Fitting shall be American Standard Model# 7038.101.

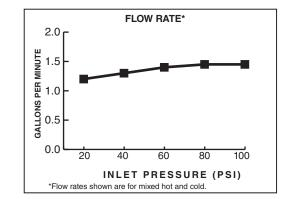
{merican Standard

TROPIC[®] MONOBLOCK LAVATORY FAUCET

CODES AND STANDARDS

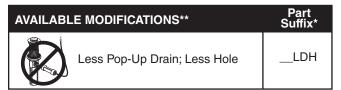
These products meet or exceed the following codes and standards:

ANSI A117.1 ASME A112.18.1 CSA B 125.1 NSF 61/Section 9 and Annex G



		Finish Options	
Product		Polished Chrome	PVD Satin Nickel
Number	Description	002	295
7038.101	Tropic [®] Monoblock Faucet. Metal Lever Handle. Metal Speed Connect [®] pop-up drain. Optional Escutcheon Plate.		

Heets the American Disabilities Act Guidelines and **ANSI A117.1** Requirements for the physically challenged.



*To modify a product, add suffix after 4th digit (ex: 2064 F05 101.002)

Modified product models are **NOT WaterSense certified.