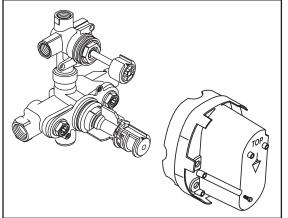


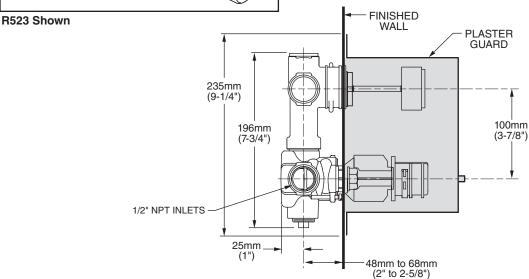
ROUGH VALVES

TWO-HANDLE THERMOSTAT WITH BUILT-IN DIVERTER



MODEL NUMBER:

- ☐ R522 Rough Valve Body only
 1/2" NPT inlets/outlets. With built-in 2-way diverter
 LESS Trim.
- ☐ R523 Rough Valve Body only
 1/2" NPT inlets/outlets. With built-in 3-way diverter
 LESS trim



GENERAL DESCRIPTION:

Cast brass valve body. The single unit contains two handles, the bottom handle sets the desired temperature and the metal top handle controls on/off, volume and diverter functions. The temperature is maintained by a wax element moving a shuttle valve between hot and cold. The volume is controlled by twin ceramic disc valve cartridges. Ceratherm includes Hot Limit Safety Stop. Maximum temperature limit is 112°F. Available with 2-way or 3-way diverter. 1/2" NPT inlets and outlets.

PRODUCT FEATURES:

Brass Casting: Highest quality faucet material for durability & long life.

Built-in Diverter: Allows user to choose between 2 or 3 separate shower outlets.

Wax Thermostatic Unit: Permits shuttle valve to move between the hot and cold seats to maintain the pre-selected constant water temperature.

Back to Back Capable: Hot and cold can be reversed.

Spring-Loaded Check Valves: When the hot and cold water enters the fitting, both supplies pass through the spring-loaded check valves to prevent cross flow of hot and cold water.

Integrated Stop Valves: Ensure easy cleaning and servicing.

Adjustable Hot Limit Safety Stop: Limits the amount of hot water allowed to mix with cold. Reduces the risk of accidental scalding. Maximum water temperature limit may be reduced to 104 or 109 degrees Fahrenheit.

SUGGESTED SPECIFICATION:

Two handle thermostat shall feature a cast brass valve body. Shall feature built-in diverter. Thermostat shall be a wax element shuttle valve. Shall also feature ceramic disc valving, 1/2" NPT inlets and outlets. Fitting shall be American Standard Model # R52_.



ROUGH VALVES

TWO-HANDLE THERMOSTAT WITH BUILT-IN DIVERTER

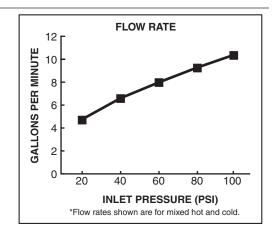
CODES AND STANDARDS

These products meet or exceed the following codes and standards:

ASSE 1016 ASME A112.18.1 CSA B125.1

E

Meets the American Disabilities Act Guidelines and **ANSI A117.1** Requirements for the physically challenged.



UGH VALVE BODIES*	Product Number	Description
ROUG BC	R522	Rough Valve Body Less Trim with built-in 2-way diverter - 1/2" NPT inlets/outlets
Œ	R523	Rough Valve Body Less Trim with built-in 3-way diverter - 1/2" NPT inlets/outlets

NOTES: *ROUGH & TRIM MUST BE ORDERED SEPARATELY.

R522 and R523 will accept the following trims:

	Town Square®	Serin [®]	Green Tea®	Copeland™
AVAILABLE TRIM KITS				
	T555.740	T064.740	T010.740	T005.740
BLE	Moments™	Berwick®	Portsmouth®	Quentin™
AVAILA				