American Standard

# **CHANDLER™ ISLAND SINK**

AMERICAST®

### CHANDLER™ AMERICAST<sup>®</sup> ISLAND SINK

- Americast<sup>®</sup> brand engineered material
- · Single bowl design
- · Self-rimming or undercounter installation
- Silicone sealant supplied
- Available CHO, 3 faucet hole configuration, or less fittings deck

#### Self-Rimming:

- 7182.001 Center hole only
- **7182.803** 3 hole
- □ 7182.000 No faucet holes



791003-100 Mounting Kit (consists of cut-out templates and mounting hardware)

Note: For undercounter installation order self-rimming model with desired hole punchings along with 791003-100 Mounting Kit.

Nominal Dimensions with faucet hole 7182.001 and 7182.803: 419 x 381 x 216mm (16-1/2" x 15" x 8-1/2")

Nominal Dimensions no faucet hole 7182.000: 419 x 314 x 216mm (16-1/2" x 12-3/8" x 8-1/2")

#### Bowl sizes for all models:

330mm (13") wide, 229mm (9") front to back, 203mm (8") deep

#### Compliance Certifications -Meets or Exceeds the Following Specifications:

- ASME A112.19.4M for Americast Plumbing Fixtures
- ASTM E162 for Flammability
- NFPA 258 for Smoke Density

To Be Specified


- Color:
- □ Faucet\*:
- Faucet Finish:
- Basket Strainer: 4331.013
- Trap:

See reverse side for roughing-in dimensions





7182.001/7182.803



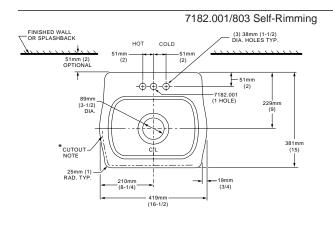
7182.000

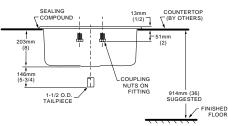
<sup>\*</sup> See faucet section for additional models available

American Standard

## **CHANDLER™ ISLAND SINK**

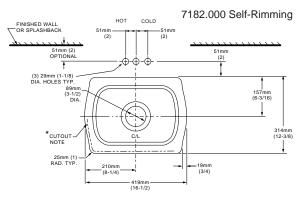
AMERICAST®

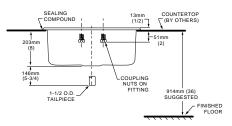




\* FOR COUNTERTOP CUTOUT AND INSTALLATION INSTRUCTIONS USE TEMPLATE SUPPLIED WITH SINK.

FITTINGS NOT INCLUDED AND MUST BE ORDERED SEPARATELY. PROVIDE SUITABLE REINFORCEMENT FOR ALL WALL AND COUNTERTOP SUPPORTS.



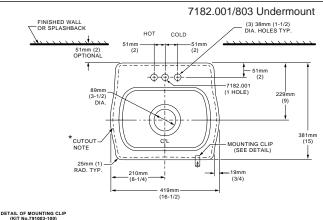


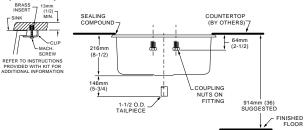
\* FOR COUNTERTOP CUTOUT AND INSTALLATION INSTRUCTIONS USE TEMPLATE SUPPLIED WITH SINK.

FITTINGS NOT INCLUDED AND MUST BE ORDERED SEPARATELY.

PROVIDE SUITABLE REINFORCEMENT FOR ALL WALL AND COUNTERTOP SUPPORTS.

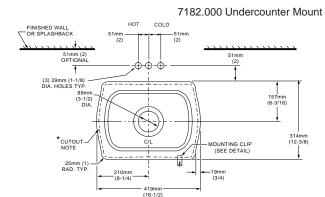
**IMPORTANT:** Dimensions of fixtures are nominal and may vary within the range of tolerances established by ANSI Standard A112.19.4 These measurements are subject to change or cancellation. No responsibility is assumed for use of superseded or voided leaflet.

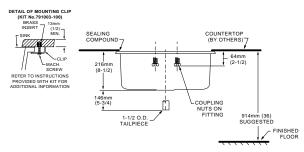




\* TEMPLATE PROVIDED WITH MOUNTING KIT 791003-100 FOR UNDERCOUNTER, INSTALLATION AND COUNTERTOP CUTOUT.
FITTINGS AND UNDERCOUNTER MOUNTING KIT NOT INCLUDED AND MUST BE ORDERED SEPARATELY.

PROVIDE SUITABLE REINFORCEMENT FOR WALL & COUNTERTOP SUPPORTS.





 TEMPLATE PROVIDED WITH MOUNTING KIT 791003-100 FOR UNDERCOUNTER, INSTALLATION AND COUNTERTOP CUTOUT.
 FITTINGS AND UNDERCOUNTER MOUNTING KIT NOT INCLUDED AND MUST BE ORDERED SEPARATELY.
 PROVIDE SUITABLE REINFORCEMENT FOR WALL & COUNTERTOP SUPPORTS.

SPS 7182