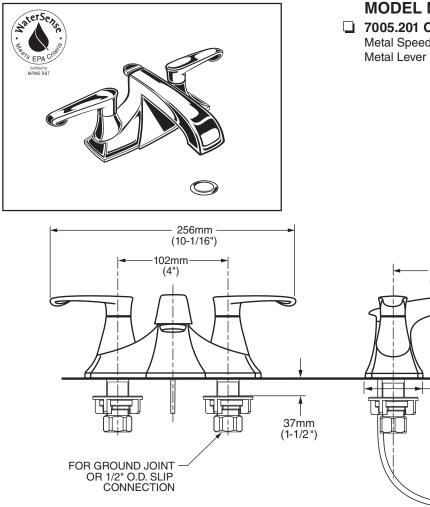
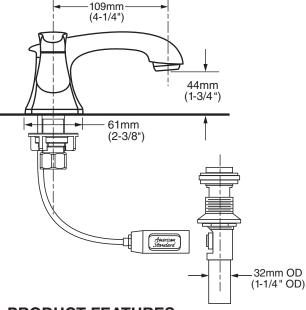
Emerican Standard

COPELAND[™] TWO-HANDLE CENTERSET LAVATORY FAUCET



MODEL NUMBER:

7005.201 Centerset Lavatory Metal Speed Connect[®] Pop-up drain. Metal Lever handles.



GENERAL DESCRIPTION:

Centerset lavatory faucet on 4" centers. 1/4 turn washerless ceramic disc valve cartridges. Durable cast brass waterways with one-half inch male inlet shanks. Metal body with metal color-matched underbody. Metal lever handles. 20 inch (500mm) long flexible stainless steel drain cable is pre-assembled to faucet body. Metal Speed Connect[®] drain body with 1-1/4 inch (32mm) tail piece. 1.5 gpm/5.7L/min. maximum flow rate..

PRODUCT FEATURES:

Ceramic Disc Valve Cartridges: Assures a lifetime of drip-free performance.

Cast Brass Waterway with "City Shanks": Strong and durable.

Lead Free: Faucet contains $\leq 0.25\%$ total lead content by weighted average.

Exclusive Speed Connect Metal Drain:

- · Fewer Parts installs in less time.
- No adjustments required seals the first time, every time.
- Flexible stainless steel cable installs effortlessly in tight spaces.

Choice of Finishes: Wide range of durable finishes.

SUGGESTED SPECIFICATION:

Two-handle 4" centerset lavatory faucet shall feature a cast brass waterway. Shall also feature 1/4 turn washerless ceramic disc valve cartridges. Shall also feature a metal drain body with stainless steel cable actuation. Fitting shall be American Standard Model # 7005.201.____.

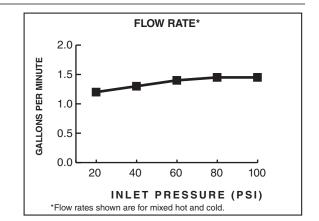
4merican Standard

COPELAND[™] TWO-HANDLE CENTERSET LAVATORY FAUCET

CODES AND STANDARDS

These products meet or exceed the following codes and standards:

ANSI A117.1 ASME A112.18.1 CSA B 125 NSF 61/Section 9 and Annex G



		Finish Options		
Product		Polished Chrome	Oil Rubbed Bronze	PVD Satin Nickel
Number	Description	002	224	295
7005.201	Lavatory faucet with Metal Speed Connect [®] pop-up drain. Metal Lever handles.			

Meets the American Disabilities Act Guidelines and **ANSI A117.1** Requirements for the physically challenged.

AERATOR MODIFICATIONS***	Parts Suffix**	AVAILABLE MODIFICATIONS*** Part Suffix**
0.5gpm (1.9Lpm) PCA* Spray	F05	Indexed Installed(Red & Blue)
1.0gpm (3.8Lpm) PCA Aerator	F10	Handles

*PCA — Pressure Compensating

**To modify a product, add suffix after the 4th digit (ex. 2064 F05 101.002)

***Modified product models are **NOT** WaterSense certified.