

# CIENCIA™ 60" x 30" SHOWER BASE

#### CIENCIA™ 60" x 30" SHOWER BASE

□ 6030S1.STR.020 Right Hand Drain
□ 6030S1.STL.020 Left Hand Drain
□ 6030S1.STC.020 Center Drain

#### **Product Features:**

- High gloss acrylic backed with solid surface and high density urethane foam reinforcement
- Low 2-3/4" threshold
- Single threshold
- Integral three sided, tiling/water retention flange
- Slip resistant design
- White

#### **Nominal Dimensions:**

60" x 30" x 2-3/4" (1524 x 762 x 70mm)

#### For Use With:

- Ciencia 60" x 30" wall sets
- Base can also be installed without Ciencia wall set

# **Compliance Certifications - Meets or Exceeds the Following Specifications:**

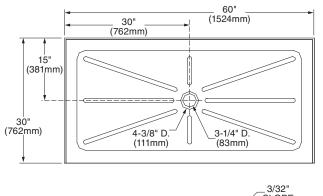
- ANSI Z124.1.2
- ASTM E-84 for Flammability and Smoke Density
- IAPMO UPC



SEE REVERSE SIDE FOR ROUGHING-IN DIMENSIONS

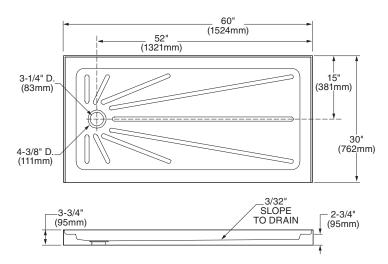


## 6030S1.STC.020 Center Drain

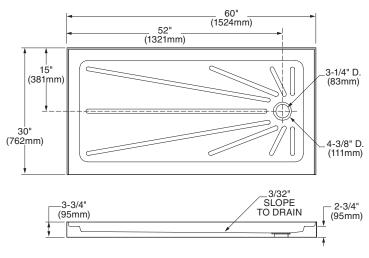




## 6030S1.STL.020 Left Hand Drain



# 6030S1.STR.020 Right Hand Drain



H194