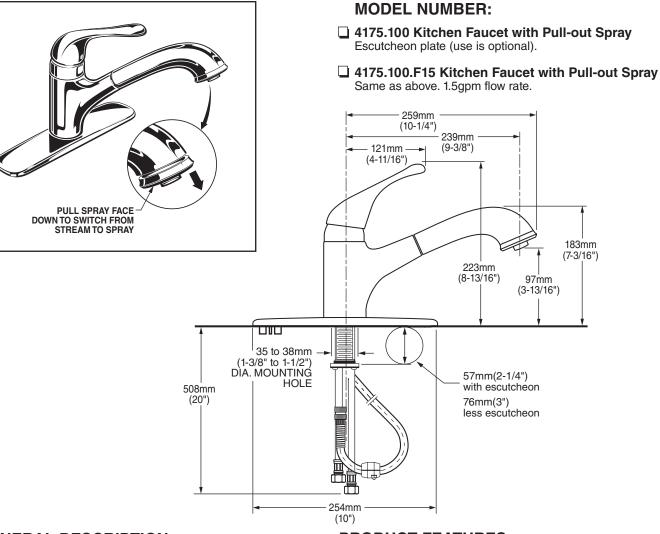
American Standard

Style That Works Better

COLONY SOFT SINGLE CONTROL KITCHEN FAUCET WITH PULL-OUT SPRAY



GENERAL DESCRIPTION:

Metal handle, and escutcheon plate. Swivel pull-out spray spout. Adjustable spray pattern with pull down activation. No visible toggle or button. Washerless 47mm ceramic disc valve cartridge with integral hot limit safety stop. Braided flexible supply hoses with 3/8" compression connections. Brass mounting shank with brass fixation ring. Complete with two integral check valves. 2.2gpm/8.3L/min. maximum flow rate, 1.5gpm/5.7 L/min. maximum flow rate for F15 models. Fitting can be mounted with or without escutcheon plate (escutcheon size 10"L x 2-3/4"W).

PRODUCT FEATURES:

Ceramic Disc Valve Cartridge: Assures smooth, precise valve control and a lifetime of drip-free, maintenance-free performance.

Memory Position Valving: Allows user to turn valve on and off at preferred temperature setting without readjusting handle position each time.

Adjustable Hot Limit Safety Stop: Limits the amount of hot water allowed to mix with cold. Reduces the risk of accidental scalding.

Lead Free: Faucet contains \leq 0.25% total lead content by weighted average.

Integral Check Valves: Prevents back flow.

Pull-out Spray Spout: Switches water flow from a stream to a spray. Simplifies even the most difficult cleaning tasks.

SUGGESTED SPECIFICATION:

Single control kitchen pull-out faucet shall feature a swivel pull-out spray spout with two check valves, metal escutcheon plate and handle. Shall also feature washerless ceramic disc valve cartridge with integral hot limit safety stop and flexible supply hoses. Faucet shall be American Standard Model # 4175.100.____.



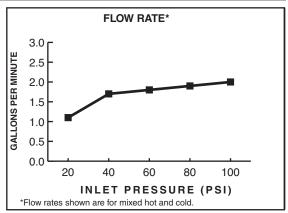
Style That Works Better

CODES AND STANDARDS

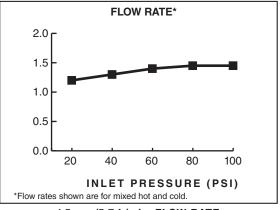
These products meet or exceed the following codes and standards:

ANSI A117.1 ASME A112.18.1 NSF 61/Section 9 & Annex G CSA B125

COLONY SOFT SINGLE CONTROL KITCHEN FAUCET WITH PULL-OUT SPRAY



2.2gpm/8.3L/min. FLOW RATE



1.5gpm/5.7 L/min. FLOW RATE

		Finish Options		
Product Number		Polished Chrome	Stainless Steel (PVD)	Matte Black
	Description	002	075	242
4175.100	Pull-out kitchen faucet.			
4175.100.F15	Same as above. 1.5gpm flow rate.			

Meets the American Disabilities Act Guidelines and **ANSI A117.1** Requirements for the physically challenged.