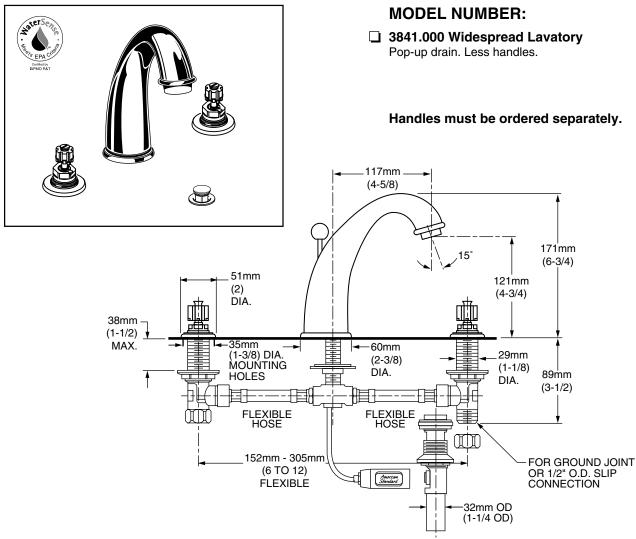
WITH IRIS SPOUT

TWO-HANDLE WIDESPREAD LAVATORY FAUCET Style That Works Better



GENERAL DESCRIPTION:

Cast brass valve bodies with reinforced flexible hose connections for 6" to 12" (152mm to 305mm) installations. Amarilis 1/4 turn washerless ceramic disc valve cartridges that are reversible for use with either lever or cross handles. Cast brass spout. One-half inch male inlets with brass coupling nuts. Brass mounting nuts. 20 inch (500mm) long flexible stainless steel drain cable is pre-assembled to spout. Metal Speed Connect® drain body with 1-1/4 inch (32mm) tail piece. 1.5 gpm/5.7L/min. maximum flow rate.

PRODUCT FEATURES:

Brass Construction: Durable. Ideal for prolonged contact with water. Provides the finest surface for application of all finishes.

Ceramic Disc Valve Cartridges: Assures a lifetime of drip-free performance.

Low Lead: Meets NSF Standard 61/Section 9 & Prop 65 lead requirements.

Flex Set Packaging: Full range of interchangeable handle styles.

Exclusive Speed Connect Metal Drain:

- Fewer parts. Installs in less time.
- No adjustments required seals the first time, every time.
- Flexible stainless steel cable installs effortlessly in tight spaces.

Choice of Finishes: Wide range of durable finishes.

SUGGESTED SPECIFICATION:

Two handle widespread lavatory faucet shall feature cast brass valve bodies with reinforced flexible hose connections for 6" to 12" installations. Shall feature all brass mounting nuts and coupling nuts. Shall also feature 1/4 turn washerless ceramic disc valve cartridges that are reversible for use with cross or lever handles. Shall also feature a metal drain body with stainless steel cable actuation. Fitting shall be American Standard Model # 3841.000.___ and handle kit # 0000._



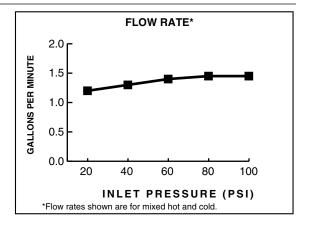
AMARILIS TWO-HANDLE WIDESPREAD LAVATORY FAUCET

WO-HANDLE WIDESPREAD LAVATORY FAUCET
WITH IRIS SPOUT

CODES AND STANDARDS

These products meet or exceed the following codes and standards:

ASME A112.18.1 CSA B 125 NSF 61/Section 9



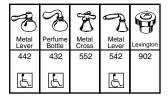
		Finish Options						
Product		Polished Chrome	Polished Nickel	PVD Blackened Bronze	PVD Polished Brass	PVD Satin Nickel	PVD Satin /Brass Mix	PChrome /PVD Brass Mix
Number	Description	002	800	068	099	295	297	299
3841.000	Lavatory faucet. Metal Speed Connect® Pop-up drain. Less handles.							

Handles must be ordered separately.

To order Less Handles - Specify: 4 digit Style number followed by three zeros and 3 digit finish number.

Example 3801.000.002 = Lavatory faucet with pop-up drain in Polished Chrome finish.

The above fittings will accept the following Amarilis-Series handles.





Meets the American Disabilities Act Guidelines and **ANSI A117.1** Requirements for the physically challenged.