

# GREEN TEA® 6' x 42" WHIRLPOOL AND BATHING POOL

#### GREEN TEA® 6' x 42" WHIRLPOOL

## 3575.018WC Whirlpool featuring System I

- Acrylic with fiberglass reinforcement
- Pre-leveled tub bottom
- · Form-fitted backrest position
- Raised neck support
- Dual, molded in arm rests
- 2.1 HP single speed, self-draining pump/motor
- Factory installed power cord with plug
- Eight multi-directional and flow-adjustable jets
- · Side-mounted air switch On/Off
- Can be under-mount installed.
- Two silent air volume controls
- Quick Connect Safe-T-Heater connection system
- Factory installed and tested whirlpool system
- EverClean® System



Same as 3575.018WC but also includes:

- Two digitally controlled lights
- · Electronic control with color selector and color cycle function



· Same as above without whirlpool system

#### **Nominal Dimensions:**

1829 x 1067 x 533mm (72" x 42" x 21")

## **Compliance Certifications -**

#### Meets or Exceeds the Following Specifications:

- Underwriters Laboratories Hydromassage Bathtubs UL 1795
- ASME A112.19.7M for Whirlpool Appliances
- ANSI Z124.1 for Plastic Bathtubs
- ASTM E162 for Flammability
- NFPA 258 for Smoke Density

EverClean® incorporate a safe and effective silver-ion that could cause deterioration or staining of the pipes.

American Standard whirlpools and air baths with antimicrobial additive right into the circulation piping to protect the pipes from mold, mildew, algae and fungus



#### To Be Specified - Required:

☐ Color:

☐ Bath Filler: (specify finish)

☐ Bath Drain: 1583.470 (specify finish)

### To Be Specified - Optional:

☐ Safe-T-Heater\*: 9075.120

☐ Jet Trim Ring Kit: 9860.200-two per kit (specify finish)

☐ Universal Tile Bead Kit: 751755-100

For color/finish availability and other faucet choices, please see the Product Selector and Pricing Guide.

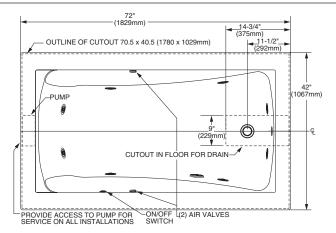
\* NOTE: the Safe-T-Heater is designed to maintain water temperature during operation. It will not heat cold water to desired bathing temperature.

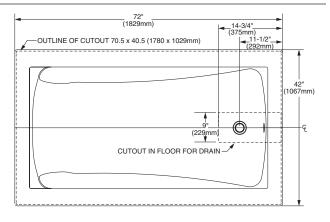
SEE REVERSE FOR PRODUCT DIMENSIONS AND SPECIFICATIONS

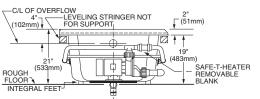


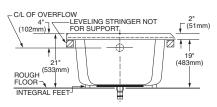
# GREEN TEA® 6' x 42" WHIRLPOOL AND BATHING POOL

**HIGH GLOSS** 









GENERAL SPECIFICATIONS FOR 3575 WHIRLPOOL		
INSTALLED SIZE	_ 72 x 42 x 21 ln. (1829 x 1067 x 533mm)	
WEIGHT	127 Lbs. (58 Kg.)	
WEIGHT w/WATER	785 Lbs. (356 Kg.)	
GAL. TO OVERFLOW	79 Gal. (299 L.)	
MIN. OPERATING GAL	58 Gal. (219 L.)	
BATHING WELL AT SUMP	22-1/2 x 54 In. (572mm x 1372mm)	
BATHING WELL AT RIM ———	60 x 33 In. (1524mm x 838mm)	
WATER DEPTH TO OVERFLOW -	14 In. (356mm)	
FLOOR LOADING	37 Lbs./Sq. Ft. (185 Kgs/Sq. m.)	
(PROJECTED AREA)		
PTS	25.6	
CUBE (FT <sup>3</sup> )	49.4	
WHIRLPOOL ELECTRICAL SPECIFICATIONS		
SYSTEM I PUMP	2.1 HP, 14.4 AMPS, 120V.	

GENERAL SPECIFICATIONS FOR 3575 BATHING POOL	
INSTALLED SIZE	_ 72 x 42 x 21 In. (1829 x 1067 x 533mm)
WEIGHT	86 Lbs. (39 Kg.)
WEIGHT w/WATER	744 Lbs. (338 Kg.)
GAL. TO OVERFLOW	79 Gal. (299 L.)
BATHING WELL AT SUMP	22-1/2 x 54 ln. (572mm x 1372mm)
BATHING WELL AT RIM	60 x 33 In. (1524mm x 838mm)
WATER DEPTH TO OVERFLOW -	14 In. (356mm)
FLOOR LOADING	35 Lbs./Sq. Ft. (173 Kgs/Sq. m.)
(PROJECTED AREA)	
PTS	
CUBE (FT <sup>3</sup> )	49.4

#### NOTES:

BATH CAN BE INSTALLED EITHER ABOVE OR BELOW FLOOR LINE AS PIER, ISLAND, OR PENINSULA TYPE INSTALLATION. SUMP OF BATH IS SUPPORTED BY INTEGRAL FEET. NO ADDITIONAL SUPPORT REQUIRED. ENCLOSING MATERIAL BY OTHERS.

■ REFER TO INSTALLATION INSTRUCTIONS SUPPLIED WITH WHIRLPOOL FOR ADDITIONAL INFORMATION.

OPTIONAL 3 WALL TILING BEAD. KIT AVAILABLE AND MUST BE ORDERED SEPARATELY.

• FITTINGS NOT INCLUDED AND MUST BE ORDERED SEPARATELY.

PROVIDE SUITABLE REINFORCEMENT FOR ALL SUPPORTS.

• IF INSTALLING A DECK-MOUNTED FITTING, BEFORE DRILLING ANY HOLES: CHECK FOR INTERFERENCE WITH CIRCULATING SYSTEM PIPING, DRAIN OVERFLOW, AND APRON INSTALLATION. MOUNTING HOLES DRILLED BY INSTALLER.

**IMPORTANT:** Dimensions of fixtures are nominal and may vary within the range of tolerances established by ANSI Standard Z124.1 These measurements are subject to change or cancellation. No responsibility is assumed for use of superseded or voided leaflet.