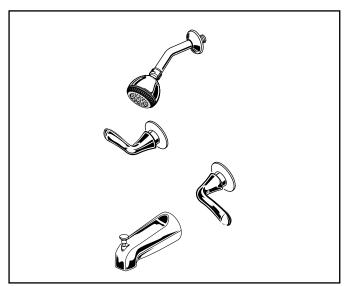
American Standard



3275.502 Shown

COLONY SOFT

TWO-HANDLE BATH/SHOWER FITTINGS

MODEL NUMBER:

☐ 3275.502 Bath/Shower Fitting

I.P.S. diverter tub spout. Easy Clean showerhead. Metal Lever handles.

☐ 3275.501 Shower Only Fitting

Easy Clean showerhead. Metal Lever handles.

□ 3275.505 Wall-Mounted Tub Filler I.P.S. tub spout. Metal Lever handles.

☐ 3275.302 Bath/Shower Fitting

I.P.S. diverter tub spout. Easy Clean showerhead. Acrylic Knob handles.

☐ 3275.301 Shower Only Fitting

Easy Clean showerhead. Acrylic Knob handles.

☐ 3275.305 Wall-Mounted Tub Filler I.P.S. tub spout. Acrylic Knob handles.



GENERAL DESCRIPTION:

Cast brass valve body on 8 inch centers. 1/4 turn washerless ceramic disc valve cartridges - reversible for use with either lever or knob handles. 1/2" N.P.T. female threaded inlets and outlets. Easy clean showerhead with 2.5 gpm/9.5L/min. flow restrictor.

PRODUCT FEATURES:

Brass Construction: Durable - Ideal for prolonged contact with water. Provides the finest surface for application of all finishes.

Ceramic Disc Valve Cartridges: Assures a lifetime of smooth handle operation and drip-free performance.

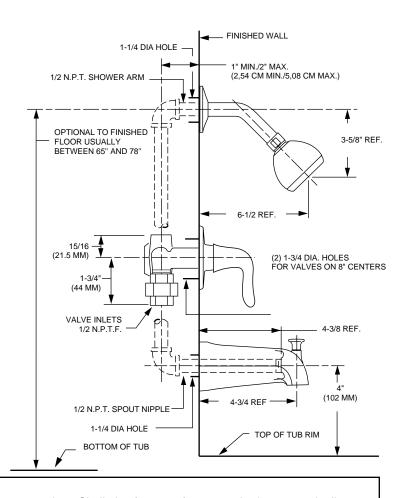
Integral Unions: No soldering required.

Exclusive Handle Alignment System: Allows fine tuning of handle position.

Choice of Finishes: Wide range of durable finishes.

Exclusive Plaster Guard: Plaster guard can be used to test for leaks prior to handle installation.

Lifetime Limited Warranty



SUGGESTED SPECIFICATION:

Two handle bath/shower fitting shall feature cast brass construction. Shall also feature 1/4 turn washerless ceramic disc valve cartridges that are reversible for use with lever or knob handles. Fitting shall be American Standard Mode # 3275.



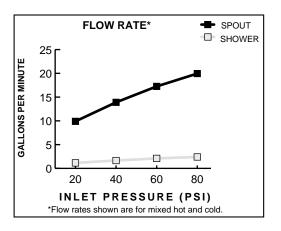
COLONY SOFT

TWO-HANDLE BATH/SHOWER FITTINGS

CODES AND STANDARDS

These products meet or exceed the following codes and standards:

ASME A112.18.1M CSA B 125



| | | | | Finish Options | | |
|--|--|----------|---|--------------------|----------|------------------------------|
| | | Product | | Polished Chrome | Polished | P Chrome PVD Brass Mix |
| | | Number | Description | 002 | 099 | 299 |
| | | 3275.502 | Two handle Bath/Shower. I.P.S. diverter tub spout. Easy Clean Showerhead. Metal Lever handles. | | | |
| | | 3275.501 | Two handle Shower Only. Easy Clean Showerhead. Metal Lever handles. | | | |
| | | 3275.505 | Wall Mounted Tub Filler. I.P.S. tub spout. Metal Lever handles. | | | |
| | | 3275.302 | Two handle Bath/Shower. I.P.S. diverter tub spout. Easy Clean Showerhead. Acrylic Knob handles. | | N/A | N/A |
| | | 3275.301 | Two handle Shower Only. Easy Clean Showerhead. Acrylic Knob handles. | | N/A | N/A |
| | | 3275.305 | Wall Mounted Tub Filler. I.P.S. tub spout. Acrylic Knob handles. | | N/A | N/A |

N/A = **NOT AVAILABLE**

Ł

Ę

Meets the American Disabilities Act Guidelines and **ANSI A117.1** Requirements for the physically challenged.