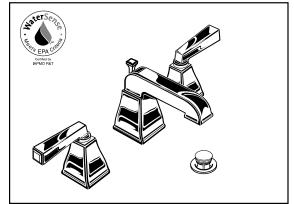


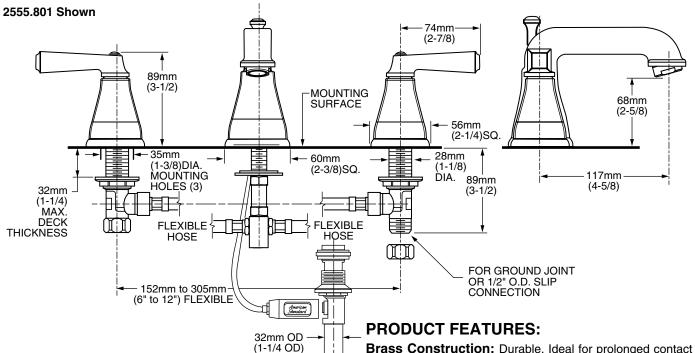
### TOWN SQUARE®

#### TWO-HANDLE WIDESPREAD LAVATORY FAUCET WITH BRASS SPOUT



#### **MODEL NUMBER:**

**□** 2555.801 Town Square Widespread Pop-up drain. Metal Lever handles.



#### **GENERAL DESCRIPTION:**

Cast brass valve bodies with flexible hose connections for 6" to 12" (152mm to 305mm) installations. 1/4 turn washerless ceramic disc valve cartridges. Cast brass spout. One-half inch male inlet shanks. 20 inch (500mm) long flexible stainless steel drain cable is pre-assembled to spout. Metal Speed Connect® drain body with 1-1/4 inch (32mm) tail piece. 1.5 gpm/5.7L/min. maximum flow rate.

Ceramic Disc Valve Cartridges: Assures a lifetime of drip-free performance.

with water. Provides the finest surface for application of

Low Lead: Meets NSF Standard 61/Section 9 & Prop 65 lead requirements.

Exclusive Handle Alignment System: Allows fine tuning of handle position.

#### **Exclusive Speed Connect Metal Drain:**

• Fewer parts. Installs in less time.

colors and finishes.

- No adjustments required seals the first time, every time.
- Flexible stainless steel cable installs effortlessly in tight spaces.

Choice of Finishes: Available in Polished Chrome, Blackened Bronze (PVD), and Satin Nickel (PVD).

#### SUGGESTED SPECIFICATION:

Two handle widespread lavatory faucet shall feature cast brass valve bodies with flexible hose connections for 6" to 12" installations. Shall also feature 1/4 turn washerless ceramic disc valve cartridges. Shall also feature a metal drain body with stainless steel cable actuation. Fitting shall be American Standard Model #2555.801.



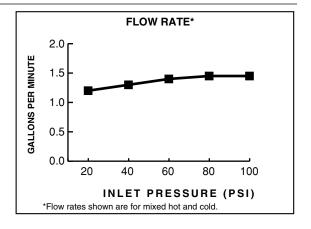
## TOWN SQUARE®

# TWO-HANDLE WIDESPREAD LAVATORY FAUCET WITH BRASS SPOUT

## **CODES AND STANDARDS**

These products meet or exceed the following codes and standards:

ANSI A117.1 ASME A112.18.1 CSA B 125 NSF 61/Section 9



		Finish Options		
Product		Polished Chrome	PVD Blackened Bronze	PVD Satin Nickel
Number	Description	002	068	295
2555.801	Town Square Widespread with Metal Speed Connect® Pop-up drain. Metal Lever handles.			

Meets the American Disabilities Act Guidelines and **ANSI A117.1** Requirements for the physically challenged.