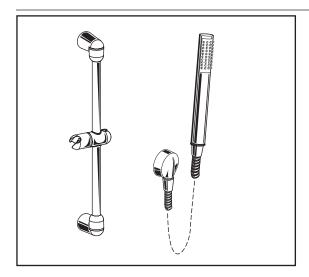


## SHOWER SYSTEMS MOMENTS™ SHOWER SYSTEM KIT



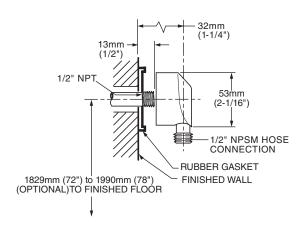
#### **MODEL NUMBER:**

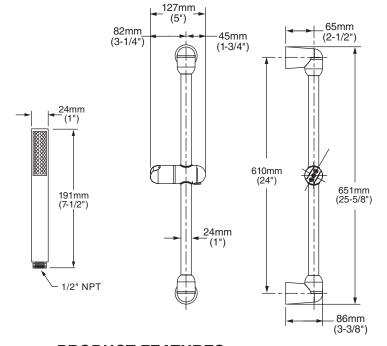
#### ☐ 1662.605 Shower System Kit

Includes:

- Single Function Wand Style Hand Shower
- Hose 8888.035 • Wall Supply 8888.037

• Standard Slide Bar 1660.225





#### GENERAL DESCRIPTION:

Complete personal shower system includes: a wall supply with 1/2" NPT female inlet, 1/2" NPSM male outlet; a 59" (1500mm) shower hose; a single function hand shower; and a 25" Slide Bar. Fixed hand shower with 2.5 gpm/9.5L/min. flow restrictor. Slide bar features an adjustable shower holder which can be set at any height or position along the bar and angle up to  $45^\circ$ .

### **PRODUCT FEATURES:**

#### **HAND SHOWER:**

**Lightweight, Ergonomic Design:** For a sure grip even with wet, soapy hands.

#### **SLIDE BAR:**

**Simple Height Adjustment:** Allows positioning of the personal shower anywhere along the bar.

#### SUGGESTED SPECIFICATION:

Shower system shall feature a wall supply with 1/2" NPT female inlets, 1/2" NPSM male outlet, 59" hose, hand shower and a 25" Standard Slide Bar. Fitting shall be American Standard Model # 1662.605.\_\_\_\_.

© 2011 AS America Inc. 4/11

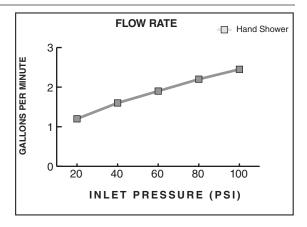


# SHOWER SYSTEMS MOMENTS™ SHOWER SYSTEM KIT

## **CODES AND STANDARDS**

Install as required to comply with local code requirements.

ASME A112.18.1 CSA 125



|          |  | Finish             |
|----------|--|--------------------|
| Product  |  | Polished<br>Chrome |
| Number   | Description  | 002                |
| 1662.605 | Shower System Kit. Contains single function wand hand shower, hose, wall supply and slide bar. |                    |

© 2011 AS America Inc. 4/11