

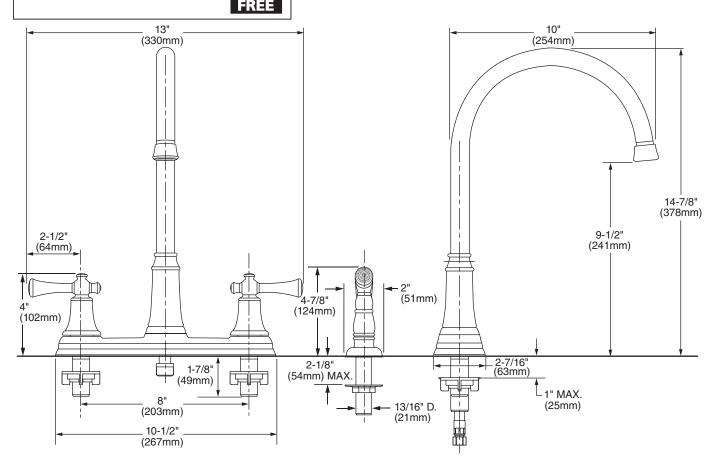
PORTSMOUTH®

TWO-HANDLE KITCHEN FAUCET WITH COLOR-MATCHED SIDE SPRAY



MODEL NUMBER:

- ☐ 4285.551 Kitchen Faucet with Side Spray
- 4285.551.F15 Kitchen Faucet with Side Spray



GENERAL DESCRIPTION:

Durable brass construction. 1/4 turn washerless ceramic disc valve cartridges. Durable cast brass waterway with 1/2" male inlet shanks. Brass gooseneck swivel spout. Metal escutcheon plate (escutcheon size 10-5/16"L x 2-3/8"W). 2.2 gpm/8.3 L/min. maximum flow rate, 1.5 gpm/5.7 L/min, maximum flow rate for F15 models. Metal lever handles.

PRODUCT FEATURES:

Ceramic Disc Valve Cartridge: Assures a lifetime of smooth handle operation and drip-free performance.

Lead Free: Faucet contains \leq 0.25% total lead content by weighted average.

Lifetime Warranty: On function and finish.

SUGGESTED SPECIFICATION:

Two handle kitchen faucet shall feature a cast brass waterway. Shall also feature 1/4 turn washerless ceramic disc valve cartridges and a brass gooseneck swivel spout. Faucet shall be American Standard Model# 4285.551.___.



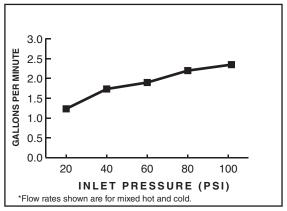
PORTSMOUTH®

TWO-HANDLE KITCHEN FAUCET WITH COLOR-MATCHED SIDE SPRAY

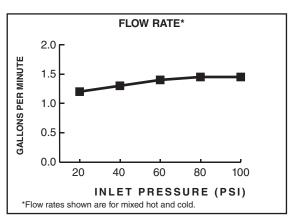
CODES AND STANDARDS

These products meet or exceed the following codes and standards:

ASME A112.18.1 CSA B 125 NSF 61/Section 9 & Annex G ANSI A117.1



2.2gpm/8.3L/min. FLOW RATE



1.5 gpm/5.7 L/min. FLOW RATE

		Finish Options		
Product Number	Description	Polished Chrome	Stainless Steel (PVD)	Oil Rubbed Bronze
		002	075	224
4285.551	Two Handle Kitchen Faucet with Side Spray - 2.2 gpm/8.3 L/min. maximum flow rate			
4285.551.F15	Two Handle Kitchen Faucet with Side Spray - 1.5 gpm/5.7 L/min. maximum flow rate			

Meets the American Disabilities Act Guidelines and ANSI A117.1 Requirements for the physically challenged.

© 2014 AS America Inc.

Revised 3/14